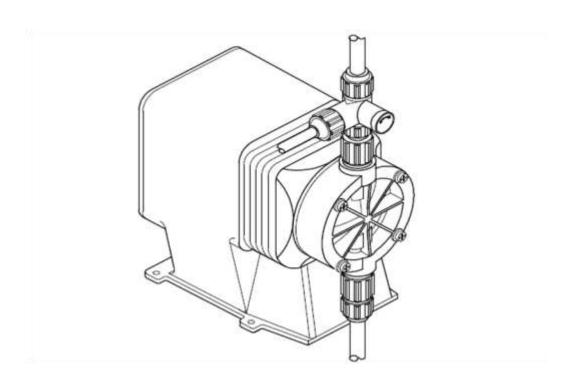


Electronic Metering Pumps

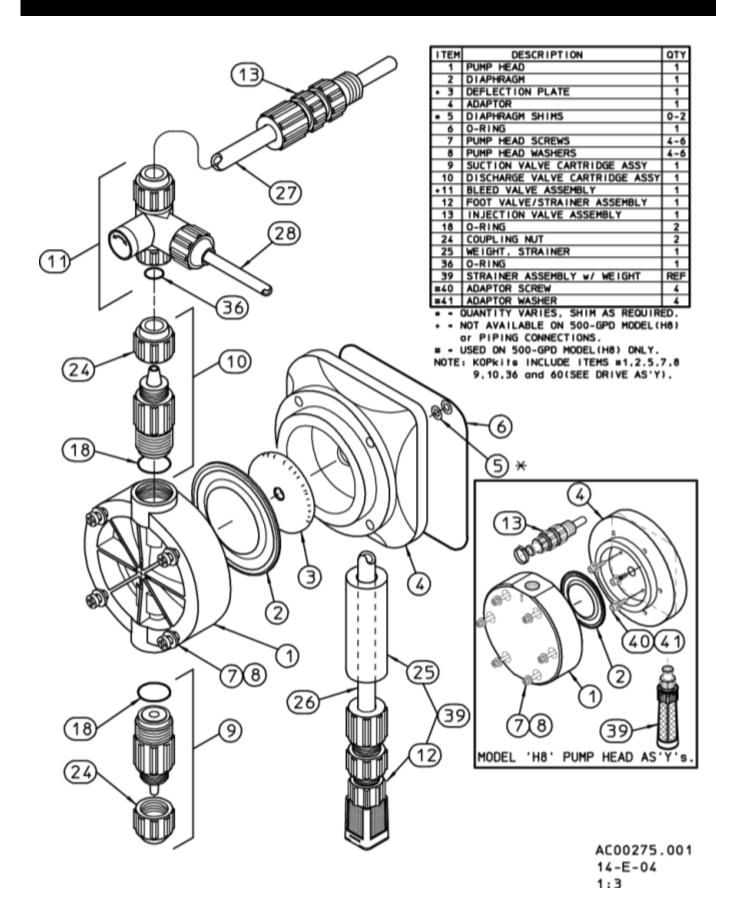
IDENTIFICATION SCHEDULE

- Wetted Component Assemblies
- Drive Assemblies
- Control Panel Assemblies
- New Wet End Parts Sheets





SERIES MP, E+, HV AND SERIES E WETTEND COMPONENT ASSEMBLIES



SERIES MP, E+, HV AND SERIES E WETTEND COMPONENT ASSEMBLIES

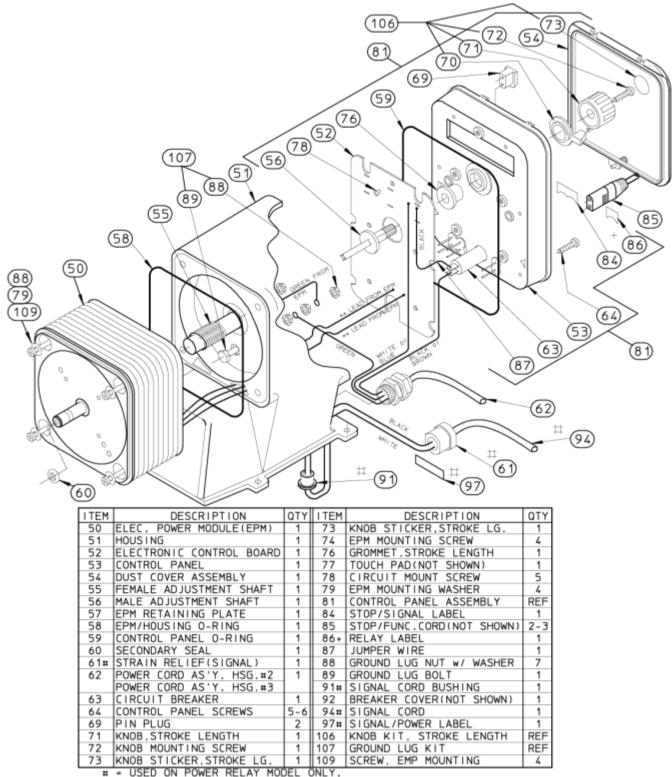
- * Digits 3 & 4 are provided in charts for proper model Identification.
- * More Series E models are shown beginning on page 13
- * Complete model information is published in the price schedule.

PART NO.	QUANTITY	MODEL LM, LV, LP, LE (DIGITS 3, 4)
ITEM NO. 1: PUMP HE		, , , , , , , , , , , , , , , , , , , ,
L0200900-FPP	1	A2, B2, K2 (STANDARD)
L0200300-FPP	1	A3, B3, D3, K3 (STANDARD)
L0200400-FPP	1	B4, D4, E4, F4, G4, H4
L0200500-FPP	1	G5, H5, K5
L0200600-FPP	1	H6
L0200700-FPP	1	H7, K7
L0200800-PPL	1	H8
L0201000-FPP	1	A3, B3, D3, K3 ("J" HEAD OPTION)
ITEM NO. 1: PUMP HE	EAD (PVC)	
L0200900-PVC	1	A2 (STANDARD AND "J" HEAD OPTION)
L0200300-PVC	1	A3, B3, K3 (STANDARD)
L0200400-PVC	1	B4, D4, G4, E4
L0200500-PVC	1	G5, H5, K5
L0200600-PVC	1	H6
L0200700-HPV	1	H7, K7
L0200800-HPV	1	H8
L0201000-PVC	1	A3, B3, K3 ("J" HEAD OPTION)
ITEM NO. 1: PUMP HE	AD (SAN)	
L0200400-SAN	1	B4, E4
ITEM NO. 1: PUMP HE	EAD (S.S. 316)	
L0200200-316	1	A2, B2, K2
L0200300-316	1	A3, B3, D3
L0200400-316	1	B4, D4, E4, F4, G4, H4
L0200500-316	1	G5, H5
L0200600-316	1	H6
L0200700-316	1	H7, K7
ITEM NO. 1: PUMP HE	EAD (PVDF)	
L0200900-PVD	1	A2, B2, K2 (STANDARD)
L0200300-PVD	1	A3, B3, D3, K3 (STANDARD)
L0200400-PVD	1	B4, D4, E4
L0200500-PVD	1	G5, H5, K5
L0200600-PVD	1	H6
L0200700-PVD	1	H7, K7
L0201000-PVD	1	A3, B3, D3, K3 ("J" HEAD OPTION)
ITEM NO. 2: DIAPHRA	AGM	
L0300900-THY	1	A2, B2, K2
L0301000-THY	1	A3, B3, D3, K3
L0301100-THY	1	B4, D4, E4, F4, G4, H4
L0301200-THY	1	G5, H5, K5
L0301300-THY	1	H6
L0301400-THY	1	H7, K7
L0301600-THY	1	H8

SERIES MP, E+, HV AND SERIES E WETTEND COMPONENT ASSEMBLIES (CONT) PARTS IDENTIFICATION

PART NO.	QUANTITY	MODEL LM, LV, LP, LE (DIGITS 3, 4)
TEM NO. 3: DEFLECTION P	LATE	
_2100200-FPP	1	A2, B2, K2
_2100300-FPP	1	A3, B3, D3, K3
_2100400-FPP	1	B4, D4, E4, F4, G4, H4
_2100500-FPP	1	G5, H5, K5
_2100600-FPP	1	H6
_2100700-FPP	1	H7, K7
	uires P/N: L	9808000-000 EPM Mounting Conversion kit)
_0400200-FPP	1	A2, B2, K2
_0400300-FPP	1	A3, B3, D3, K3
.0400400-FPP	1	B4, D4, E4, F4, G4, H4
.0400500-FPP	1	G5, K5
_0400600-FPP	1	H4
_0400700-FPP	1	H5
_0400800-FPP	1	H6
_0400900-FPP	1	H7, K7
_0401400-PPL	1	H8
TEM NO. 5: DIAPHRAGM SH	· · · · · · · · · · · · · · · · · · ·	
3900100-000	0-2	ALL MODELS
TEM NO. 6: EPWADAPTER		p. == = = = = = = = = = = = = = = =
1500400-NTR		A2 A2 B2 B2 B4 D2 D4 E4 E4 C4 C5 K2 K2 K5
	1 1	A2, A3, B2, B3, B4, D3, D4, E4, F4, G4, G5, K2, K3, K5
_1500600-NTR	<u> </u>	H4, H5, H6, H7, H8, K7
	T	AND WASHERS KIT (CONTAINS BOLTS AND WASHERS)
.3900200-000	4	A2, A3, B2, B3, B4, D3, D4, E4, F4, G4, H4, K2, K3
.3900300-000	4	G5, H5, H6, H7, K5, K7
3900400-000	6	H8
.3900500-000 (S.S. Head Only)	4	A3, B3, D3, B4, D4, E4, F4, G4, H4, K2, K3
_3900600-000 (S.S. Head Only)	4	G5, H5, H6,H7, K5, K7
TEM NO. 9: SUCTION VALV		
		page 23 for the wet end code of your pump or the price schedule
TEM NO. 10: DISCHARGE V	ALVE ASSE	MBLY
Refer to the liquid end parts sheets	that begin on	page 23 for the wet end code of your pump or the price schedule
TEM NO. 11: BLEED VALVE	ASSEMBL	(STANDARD)
Refer to the liquid end parts sheets	that begin on	page 23 for the wet end code of your pump or the price schedule
TEM NO. 12: FOOT VALVE/S		
		page 23 for the wet end code of your pump or the price schedule
TEM NO. 13: INJECTION/BA		
		page 23 for the wet end code of your pump or the price schedule
TEM NO. 18: SUCTION/DISC		
_1501300-HYP	1 EACH	ALL MODELS
.1501300-TFE	1 EACH	ALL MODELS
.1501300-VTN	1 EACH	ALL MODELS
TEM NO. 24: COUPLING NU		
		page 23 for the wet end code of your pump or the price schedule
TEM NO. 25: CERAMIC TUB	E WEIGHT	(INCLUDED WITH 39)
0000700 000	1	MODELS WITH SUCTION TUBING ≤ 1/2" OD
_9906700-000		_
_9906700-000 ITEM NO. 36: BLEED VALVE	O-RING	
	O-RING	ALL MODELS

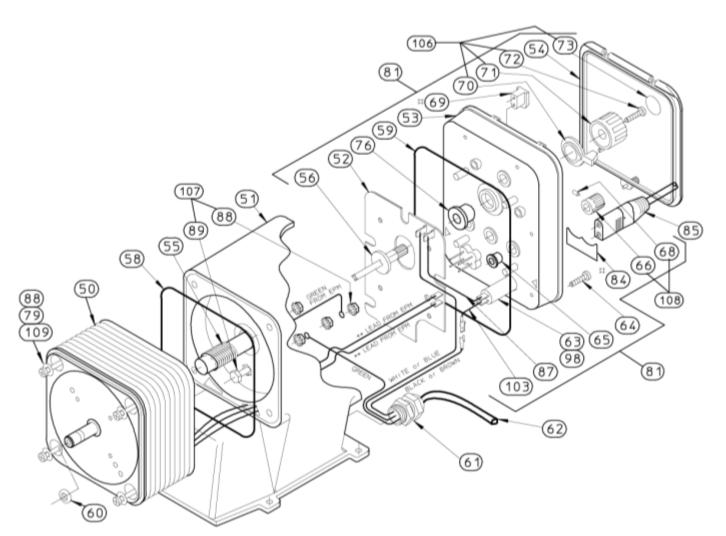
SERIES MP DRIVE ASSEMBLY AND CONTROL PANEL PARTS IDENTIFICATION



^{+ -} USED ON SIGNAL RELAY MODEL ONLY.

^{** = 115} VOLT EPM UNITS HAVE GREY LEADS, 230 VOLT EPM UNITS HAVE RED LEADS. NOTE: TERMINAL LOCATIONS ON THE CIRCUIT BOARD VARY DEPENDING ON THE CONTROL OPTION.

SERIES E+, HV AND SERIES E DRIVE ASSEMBLY AND CONTROL PANEL PARTS IDENTIFICATION



ITEM	DESCRIPTION	QTY	ITEM	DESCRIPTION	OTY
50	ELEC. POWER MODULE(EPM)	1	70	LOCKING TAB	1
51	HOUSING	1	71	KNOB.STROKE LENGTH	1
52	ELECTRONIC CONTROL BOARD	1	72	KNOB MOUNTING SCREW	1
53	CONTROL PANEL	1	73	KNOB STICKER, STROKE LG.	1
54	DUST COVER ASSEMBLY	1	74	EPM MOUNTING SCREW	4
55	FEMALE ADJUSTMENT SHAFT	1	76	GROMMET, STROKE LENGTH	1
56	MALE ADJUSTMENT SHAFT	1	77	PANEL LABEL(NOT SHOWN)	1
57	EPM RETAINING PLATE	1	79	EPM MOUNTING WASHER	4
58	EPM/HOUSING O-RING	1	81	CONTROL PANEL ASSEMBLY	REF
59	CONTROL PANEL O-RING	1	#84	STOP/FCTN LABEL	1
60	SECONDARY SEAL	1	#85	STOP/FUNCT.CORD(NOT SHOWN)	2
61	STRAIN RELIEF	1	87	JUMPER WIRE	1
62	POWER CORD AS'Y, HSG.#2	1	88	GROUND LUG NUT w/ WASHER	3
	POWER CORD AS'Y, HSG.#3		89	GROUND LUG BOLT	1
63	FUSE HOLDER	1	98	FUSE	1
64		5-6	103	LEAD ASS'Y, PWR.CONNECTION	1
65	GROMMET, STROKE RATE/SWITCH	2	106	KNOB KIT, STROKE LENGTH	REF
66	KNOB.STROKE RATE/SWITCH	2	107	GROUND LUG KIT	REF
68	KNOB SET SCREW	2	108	STROKE RATE KNOB KIT	REF
#69	PIN PLUG	2	109	SCREW, EPM MOUNTING	4

= THESE ITEMS USED ON EXTERNAL PACING, STOP & 4-20mg/STOP OPTIONS.
NOTE: TERMINAL LOCATIONS ON THE CIRCUIT BOARD VARY
DEPENDING ON THE CONTROL OPTION.

SERIES MP, E+, HV AND SERIES E

PART NO.	QUANTITY	VOLTAGE	MODEL LM, LP, LE, LV (DIGITS 3, 4)
ITEM NO. 40: ADAPTE	R SCREW		
_9802600-188		8 ONLY	
ITEM NO. 41: ADAPTE			
L9802800-188		8 ONLY	
ITEM NO. 50: EPM			
L0100100-115	11	115V	A2, A3, B2, B3, B4, K2, K3
L0100100-113	1 1	230V	A2, A3, B2, B3, B4, K2, K3
L0100200-115	1	115V	D3, D4, E4
L0100200-230	1	230V	D3, D4, E4
L0100300-115	1	115V	F4, G4, G5, K5
L0100300-230	1	230V	F4, G4, G5, K5
L0100400-115	1	115V	H4, H5, H6, H7 (EXCEPT LVH7), K7, LMH8
L0100400-230	1	230V	H4, H5, H6, H7(EXCEPT LVH7), K7, LMH8
L0100700-115	1	115V	LVH7, H8 (EXCEPT LMH8)
L0100700-230	1	230V	LVH7, H8 (EXCEPT LMH8)
ITEM NO. 51: HOUSIN	G		
_0500100-080	1 1	-	H4, H5, H6, H7, H8, K7
L0501100-040	1	-	A2, A3, B2, B3, B4, D3, D4, F4, K2, K3
_0501100-080	1	-	E4, G4, G5, K5
TEM NO. 52: ELECTR	ONIC CONTROL BO	ARD - STANDAR	
L0700701-125	1	115V	K2, K3
L0700702-125	1	230V	K2, K3
L0707501-150	1	115V	F4, G4, K5, G5
L0707502-150	1	230V	F4, G4, K5, G5
L0707601-200	1	115V	H4, H5, H6, H7,, K7
L0707602-200	1	230V	H4, H5, H6, H7, K7
L0709401-220	1	115V	H8
L0709402-220	1 1	230V	H8
ITEM NO. 52: ELECTR	RONIC CONTROL BO	ARD - STANDAR	
L0700101-125	1	115V	A2, A3, B2, B3, B4, D3, D4, E4, K2, K3
L0700102-125	1	230V	A2, A3, B2, B3, B4, D3, D4, E4, K2, K3
L0700501-150	1	115V	F4, G4, G5, K5
L0700502-150	1	230V	F4, G4, G5, K5
L0700501-200	1 1	115V	H4, H5, H6, H7,(EXCEPT LVH7), K7
L0700502-200	1	230V	H4, H5, H6, H7,(EXCEPT LVH7), K7
L0709101-220	1 1	115V	LVH7, H8
_0709102-220	1 1	230V	LVH7, H8
ITEM NO. 52: ELECTR			,
L0700201-125	1 1	115V	A2, A3, B2, B3, B4, D3, D4, E4, K2, K3
L0700202-125	1 1	230V 115V	A2, A3, B2, B3, B4, D3, D4, E4, K2, K3
L0700801-150 L0700802-150	1 1	230V	F4, G4, G5, K5 F4, G4, G5, K5
L0700801-200	1 1	115V	H4, H5, H6, H7,(EXCEPT LVH7), K7
L0700802-200	1 1	230V	H4, H5, H6, H7,(EXCEPT LVH7), K7
L0709301-220	1	115V	LVH7, H8
L0709302-220	1	230V	LVH7, H8
ITEM NO. 52: ELECTR	ONIC CONTROL BO		
_0700401-125	1 1	115V	A2, A3, B2, B3, B4, D3, D4, E4, K2, K3
L0700402-125	1 1	230V	A2, A3, B2, B3, B4, D3, D4, E4, K2, K3
L0700901-150	1 1	115V	F4, G4, G5, K5
L0700902-150	1 1	230V	F4, G4, G5, K5
L0700901-200	1	115V	H4, H5, H6, H7,(EXCEPT LVH7), K7
L0700902-200	1	230V	H4, H5, H6, H7,(EXCEPT LVH7), K7
L0709201-220	1	115V	LVH7, H8
L0709202-220	1	230v	LVH7, H8
ITEM NO. 52: ELECTR	ONIC CONTROL BO		
***See Item #81			
ITEM NO. 52: ELECTR	ONIC CONTROL BO	ARD - POWER I	EVEL (LM ONLY)
*** See Item #81			\
			1

SERIES MP, E+, HV AND SERIES E DRIVE ASSEMBLY AND CONTROL PANEL (CONT) PARTS IDENTIFICATION

TEM NO. 53: CONTROL PANEL - STANDARD (LE ONLY) SEE TEM NO. 53: CONTROL PANEL - STANDARD (LP & HV ONLY) SEE TEM #81	PART NO.	E models are sho	QUANTITY		MODEL (DIGITS 3, 4)
TEM NO. 53: CONTROL PANEL - STANDARD (LP & HV ONLY)	ITEM NO. 53:	CONTROL PAN	IEL - STAND	ARD (LE ONLY)	
SEE	SEE ITEM#81		1	-	
TEM NO. 53: CONTROL PANEL - EXT/STOP AND 4-20ma/STOP (LP & HV ONLY) SEE TEM #81	ITEM NO. 53:	CONTROL PAN	IEL - STAND	ARD (LP & HV ONL	Υ)
SEE	SEE ITEM#81		1	-	
TEM NO. 53: CONTROL PANEL - SIGNAL LEVEL (LM ONLY) SEE ITEM #81	ITEM NO. 53:	CONTROL PAN	IEL - EXT/ST	OP AND 4-20mA/ST	OP (LP & HV ONLY)
SEE TEM #81	SEE ITEM#81		1	-	
TEM NO. 53: CONTROL PANEL - POWER LEVEL (LM ONLY) SEE TEM #81	ITEM NO. 53:	CONTROL PAN	IEL - SIGNAI	L LEVEL (LM ONLY)	
SEE I	SEE ITEM#81		1	-	
TEM NO. 54: DUST COVER ASSEMBLY (LM, HV, AND LP ONLY) L1600500-000	ITEM NO. 53:	CONTROL PAN	IEL - POWE	R LEVEL (LM ONLY)	
L1600500-000	SEE ITEM#81		1	-	
TEM NO. 55: FEMALE ADJUSTMENT SHAFT	ITEM NO. 54:	DUST COVER	ASSEMBLY (LM, HV, AND LP ON	ILY)
1	L1600500-000		1	-	A2, A3, B2, B3, B4, D3, D4, E4, F4, G4, G5, K2, K3, K5
L2000100-040			1		-
L2000100-080		FEMALE ADJU	STMENT SH	AFT	
TEM NO. 56: MALE ADJUSTMENT SHAFT				-	
L2000300-PBT		MALE AD ILICE		· · ·	E4, G4, G5, H4, H5, H6, H7, H8, K5, K7
TEM NO. 58: O-RING EPWHOUSING L1500400-NTR		IVIALE ADJUSTI	VIENT SHAF		ALL MODELS
L1500400-NTR		O-RING FPM/H	OUSING	-	JALL WODELS
L1500500-NTR		O MINO EL IIVI		-	A2, A3, B2, B3, B4, D3, D4, E4, F4, G4, G5, K2, K3,
L1500300-NTR	L1500500-NTR		1	-	-
TEM NO. 60: SECONDARY SEAL	ITEM NO. 59:	CONTROL PAN	IEL O-RING		
TIEM NO. 60: SECONDARY SEAL	L1500300-NTR		1	-	A2, A3, B2, B3, B4, D3, D4, E4, F4, G4, G5, K2, K3, K5
L1500700-NTR 1 - ALL MODELS ITEM NO. 62: POWER CORD L9701200-000 1 115V H4, H5, H6, H7, H8, K7 L9701300-000 1 230V H4, H5, H6, H7, H8, K7 L9700301-000 1 115V K2, B2, A2, D3, B3, A3, K3, F4, D4, B4, G4, E4, K5, L9700401-000 1 230V K2, B2, A2, D3, B3, A3, K3, F4, D4, B4, G4, E4, K5, ITEM NO. 63: OVERLOAD DEVICE (CIRCUIT BREAKER) OR FUSE HOLDER L9700700-250 1 115V/230V ALL MODELS WITH CIRCUIT BREAKER L9706901-000 1 115V/230V ALL MODELS WITH FUSE HOLDER ITEM NO. 64: CONTROL PANEL SCREWS L9800200-188 7 - ALL LM, HV, AND LP MODELS L9800300-188 5 - ALL LE MODELS ITEM NO. 65: GROMMET STROKE RATE/SWITCH	L1500500-NTR		1	-	H4, H5, H6, H7, H8, K7
L9701200-000	ITEM NO. 60:	SECONDARY S	EAL		
L9701200-000 1 115V H4, H5, H6, H7, H8, K7 L9701300-000 1 230V H4, H5, H6, H7, H8, K7 L9700301-000 1 115V K2, B2, A2, D3, B3, A3, K3, F4, D4, B4, G4, E4, K5, L9700401-000 1 230V K2, B2, A2, D3, B3, A3, K3, F4, D4, B4, G4, E4, K5, ITEM NO. 63: OVERLOAD DEVICE (CIRCUIT BREAKER) OR FUSE HOLDER L9700700-250 1 115V/230V ALL MODELS WITH CIRCUIT BREAKER L9706901-000 1 115V/230V ALL MODELS WITH FUSE HOLDER ITEM NO. 64: CONTROL PANEL SCREWS - ALL LM, HV, AND LP MODELS L9800200-188 7 - ALL LM, HV, AND LP MODELS ITEM NO. 65: GROMMET STROKE RATE/SWITCH - ALL LE MODELS	L1500700-NTR		1	-	ALL MODELS
L9701300-000 1 230V H4, H5, H6, H7, H8, K7 L9700301-000 1 115V K2, B2, A2, D3, B3, A3, K3, F4, D4, B4, G4, E4, K5, L9700401-000 1 230V K2, B2, A2, D3, B3, A3, K3, F4, D4, B4, G4, E4, K5, ITEM NO. 63: OVERLOAD DEVICE (CIRCUIT BREAKER) OR FUSE HOLDER L9700700-250 1 115V/230V ALL MODELS WITH CIRCUIT BREAKER L9706901-000 1 115V/230V ALL MODELS WITH FUSE HOLDER ITEM NO. 64: CONTROL PANEL SCREWS F ALL LM, HV, AND LP MODELS L9800200-188 7 ALL LE MODELS ITEM NO. 65: GROMMET STROKE RATE/SWITCH ALL LE MODELS	ITEM NO. 62:	POWER CORD			
L9700301-000 1 115V K2, B2, A2, D3, B3, A3, K3, F4, D4, B4, G4, E4, K5, L9700401-000 1 230V K2, B2, A2, D3, B3, A3, K3, F4, D4, B4, G4, E4, K5, ITEM NO. 63: OVERLOAD DEVICE (CIRCUIT BREAKER) OR FUSE HOLDER L9700700-250 1 115V/230V ALL MODELS WITH CIRCUIT BREAKER L9706901-000 1 115V/230V ALL MODELS WITH FUSE HOLDER ITEM NO. 64: CONTROL PANEL SCREWS L9800200-188 7 - ALL LM, HV, AND LP MODELS L9800300-188 5 - ALL LE MODELS ITEM NO. 65: GROMMET STROKE RATE/SWITCH	L9701200-000		1	115V	H4, H5, H6, H7, H8, K7
L9700401-000 1 230V K2, B2, A2, D3, B3, A3, K3, F4, D4, B4, G4, E4, K5, ITEM NO. 63: OVERLOAD DEVICE (CIRCUIT BREAKER) OR FUSE HOLDER L9700700-250 1 115V/230V ALL MODELS WITH CIRCUIT BREAKER L9706901-000 1 115V/230V ALL MODELS WITH FUSE HOLDER ITEM NO. 64: CONTROL PANEL SCREWS L9800200-188 7 - ALL LM, HV, AND LP MODELS L9800300-188 5 - ALL LE MODELS ITEM NO. 65: GROMMET STROKE RATE/SWITCH ALL LE MODELS	L9701300-000		1	230V	H4, H5, H6, H7, H8, K7
ITEM NO. 63: OVERLOAD DEVICE (CIRCUIT BREAKER) OR FUSE HOLDER L9700700-250	L9700301-000		1	115V	K2, B2, A2, D3, B3, A3, K3, F4, D4, B4, G4, E4, K5,
L9700700-250 1 115V/230V ALL MODELS WITH CIRCUIT BREAKER L9706901-000 1 115V/230V ALL MODELS WITH FUSE HOLDER ITEM NO. 64: CONTROL PANEL SCREWS L9800200-188 7 - ALL LM, HV, AND LP MODELS L9800300-188 5 - ALL LE MODELS ITEM NO. 65: GROMMET STROKE RATE/SWITCH	L9700401-000		1	230V	K2, B2, A2, D3, B3, A3, K3, F4, D4, B4, G4, E4, K5,
L9706901-000	ITEM NO. 63:	OVERLOAD DE	VICE (CIRC	UIT BREAKER) OR I	FUSE HOLDER
TEM NO. 64: CONTROL PANEL SCREWS L9800200-188 7 - ALL LM, HV, AND LP MODELS L9800300-188 5 - ALL LE MODELS TEM NO. 65: GROMMET STROKE RATE/SWITCH	L9700700-250		1	115V/230V	ALL MODELS WITH CIRCUIT BREAKER
L9800200-188 7 - ALL LM, HV, AND LP MODELS L9800300-188 5 - ALL LE MODELS ITEM NO. 65: GROMMET STROKE RATE/SWITCH			·		ALL MODELS WITH FUSE HOLDER
L9800300-188 5 - ALL LE MODELS ITEM NO. 65: GROMMET STROKE RATE/SWITCH	ITEM NO. 64:	CONTROL PAN	IEL SCREW	S	
ITEM NO. 65: GROMMET STROKE RATE/SWITCH				-	
			·	-	ALL LE MODELS
		GROMMET STR		SWIICH	

SERIES MP, E+, HV AND SERIES E

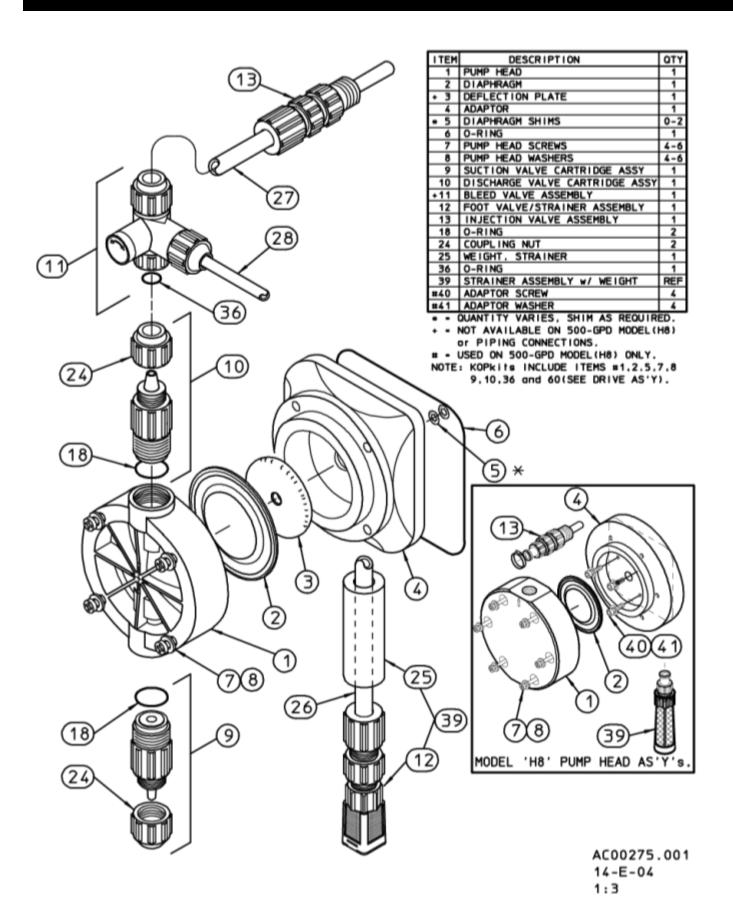
ITEM NO. 95: PIN PLUG - EXT/STOP 8 4-20mA/STOP (LP, LM & LV ONLY)	* More Series E models are s	hown begin	ning on page 13	
ITEM NO. 99: PIN PLUG - EXT/STOP & 4-20mA/STOP (LP, LM & LV ONLY)				MODEL (DIGITS 3, 4)
ITEM NO. 74: EPM MOUNTING KIT (Kit includes 4 screws, 4 washers, and 4 nuts)	ITEM NO. 69: PIN PLUG - EX	T/STOP & 4	-20mA/STOP (LP, LI	
1	L9700900-000	2 - 3	-	ALL MODELS
1	ITEM NO. 74: EPM MOUNTIN	G KIT (Kit ir	cludes 4 screws, 4	washers, and 4 nuts)
TEM NO. 76: GROMMET STROKE LENGTH	L9808000-000	1	-	A2, A3, B2, B3, B4, K2, K3
ITEM NO. 78: SCREW, CIRCUIT BOARD MOUNTING (LM ONLY)	L9808000-000	1	-	D3, D4, E4, H4, H5, H6, H7, H8, K7
TISON 1900-NTR	L9808000-000	1	-	F4, G4, G5, K5
ITEM NO. 78: SCREW, CIRCUIT BOARD MOUNTING (LM ONLY)	ITEM NO. 76: GROMMET STI	ROKE LENG	TH	
ITEM NO. 81: CONTROL PANEL ASSEMBLY - STANDARD (DUAL FUNCTION) (LE ONLY)	L1500900-NTR	1	-	ALL MODELS
TEM NO. 81: CONTROL PANEL ASSEMBLY - STANDARD (DUAL FUNCTION) (LE ONLY)	ITEM NO. 78: SCREW, CIRCU	JIT BOARD I	MOUNTING (LM ONL	_Y)
S024700-115	L9805300-STL	5	-	ALL MODELS
L5024700-230	ITEM NO. 81: CONTROL PAN	IEL ASSEME	BLY - STANDARD (D	UAL FUNCTION) (LE ONLY)
1	L5024700-115	1	115V	K3
L5024800-230	L5024700-230	1	230V	K3
L5025000-15	L5024800-115	1	115V	F4, G4, G5
L5025000-230	L5024800-230	1	230V	F4, G4, G5
L5024600-115	L5025000-115	1	115V	H4, H5, H6, H7,
L5024600-230	L5025000-230	1	230V	H4, H5, H6, H7,
L5024900-115	L5024600-115	1	115V	K2
L5024900-230	L5024600-230	1	230V	K2
L5025100-115	L5024900-115	1	115V	K5
L5025100-230	L5024900-230	1	230V	K5
L5028500-115	L5025100-115	1	115V	K7
L5028500-230	L5025100-230	1	230V	K7
TEM NO. 81: CONTROL PANEL ASSEMBLY - STANDARD (DUAL FUNCTION) (LP & LV ONLY)	L5028500-115	1	115V	H8
L5000801-115	L5028500-230	1	230V	H8
L5000801-230 1 230V A2, A3, B2, B3, B4, D3, D4, E4, K3 L5000301-115 1 115V F4, G4, G5 L5001301-230 1 230V F4, G4, G5 L5001301-230 1 230V H4, H5, H6, H7, (EXCEPT LVH7) L5028201-115 1 115V LVH7, H8 L5028201-230 1 230V LVH7, H8 L5003011-115 1 115V K2 L5003011-230 1 230V K2 L5003011-230 1 230V K2 L5003012-215 1 115V K5 L5003012-230 1 230V K5 L5003701-230 1 230V K7 TEM NO. 81: CONTROL PANEL ASSEMBLY - EXTERNAL/STOP (LP & LV ONLY) L50030701-230 1 115V A2, A3, B2, B3, B4, D3, D4, E4, K3 L5000901-230 1 230V A2, A3, B2, B3, B4, D3, D4, E4, K3 L5000401-230 1 230V F4, G4, G5 L5000401-230 1 230V F4, G4, G5 F4, G4, G5 F4, G4, G5 <	ITEM NO. 81: CONTROL PAN	NEL ASSEME	BLY - STANDARD (D	UAL FUNCTION) (LP & LV ONLY)
L5000301-115 1 115V F4, G4, G5 L5000301-230 1 230V F4, G4, G5 L5001301-115 1 115V H4, H5, H6, H7, (EXCEPT LVH7) L5001301-230 1 230V H4, H5, H6, H7, (EXCEPT LVH7) L5028201-115 1 115V LVH7, H8 L5003011-115 1 115V K2 L5003011-230 1 230V K2 L5003011-230 1 230V K5 L5003012-230 1 230V K5 L5003701-230 1 230V K7 ITEM NO. 81: CONTROL PANEL ASSEMBLY - EXTERNAL/STOP (LP & LV ONLY) L5003701-230 1 230V K7 ITEM NO. 81: CONTROL PANEL ASSEMBLY - EXTERNAL/STOP (LP & LV ONLY) L5000901-230 1 230V K7 ITEM NO. 81: CONTROL PANEL ASSEMBLY - EXTERNAL/STOP (LP & LV ONLY) L5000901-230 1 230V K7 ITEM NO. 81: CONTROL PANEL ASSEMBLY - EXTERNAL/STOP (LP & LV ONLY) L5000901-230 1 230V K7 ITEM NO. 81: CONTROL PANEL ASSEMBLY - EXTERNAL/STOP (LP & LV ONLY) <td>L5000801-115</td> <td>1</td> <td>115V</td> <td>A2, A3, B2, B3, B4, D3, D4, E4, K3</td>	L5000801-115	1	115V	A2, A3, B2, B3, B4, D3, D4, E4, K3
L5000301-230 1 230V F4, G4, G5 L5001301-115 1 115V H4, H5, H6, H7, (EXCEPT LVH7) L5001301-230 1 230V H4, H5, H6, H7, (EXCEPT LVH7) L5028201-115 1 115V LVH7, H8 L5028201-230 1 230V LVH7, H8 L5003011-230 1 230V K2 L5003012-230 1 230V K5 L5003012-230 1 230V K5 L5003701-115 1 115V K7 ITEM NO. 81: CONTROL PANEL ASSEMBLY - EXTERNAL/STOP (LP & LV ONLY) L5003701-230 1 230V K7 ITEM NO. 81: CONTROL PANEL ASSEMBLY - EXTERNAL/STOP (LP & LV ONLY) L5000901-230 1 230V A2, A3, B2, B3, B4, D3, D4, E4, K3 L5000901-230 1 230V A2, A3, B2, B3, B4, D3, D4, E4, K3 L5000401-115 1 115V F4, G4, G5 L5000401-115 1 115V H4, H5, H6, H7, (EXCEPT LVH7) L5028301-230 1 230V H4, H5, H6, H7, (EXCEPT LVH7) L5028301-230 1	L5000801-230	1	230V	A2, A3, B2, B3, B4, D3, D4, E4, K3
L5001301-115 1 115V H4, H5, H6, H7, (EXCEPT LVH7) L5001301-230 1 230V H4, H5, H6, H7, (EXCEPT LVH7) L5028201-115 1 115V LVH7, H8 L5028201-230 1 230V LVH7, H8 L5003011-115 1 115V K2 L5003012-230 1 230V K5 L5003012-230 1 230V K5 L5003701-115 1 115V K7 L5003701-230 1 230V K7 TEEM NO. 81: CONTROL PANEL ASSEMBLY - EXTERNAL/STOP (LP & LV ONLY) L5000901-115 1 115V A2, A3, B2, B3, B4, D3, D4, E4, K3 L5000901-230 1 230V A2, A3, B2, B3, B4, D3, D4, E4, K3 L5000401-115 1 115V F4, G4, G5 L5000401-115 1 115V H4, H5, H6, H7, (EXCEPT LVH7) L5028301-230 1 230V H4, H5, H6, H7, (EXCEPT LVH7) L5028301-230 1 230V LVH7, H8 L5003014-230 1 230V	L5000301-115	1	115V	F4, G4, G5
L5001301-230 1 230V H4, H5, H6, H7, (EXCEPT LVH7) L5028201-115 1 115V LVH7, H8 L5028201-230 1 230V LVH7, H8 L5003011-115 1 115V K2 L5003011-230 1 230V K5 L5003012-230 1 230V K5 L5003701-115 1 115V K7 L5003701-230 1 230V K7 ITEM NO. 81: CONTROL PANEL ASSEMBLY - EXTERNAL/STOP (LP & LV ONLY) L5000901-115 1 115V A2, A3, B2, B3, B4, D3, D4, E4, K3 L5000901-230 1 230V A2, A3, B2, B3, B4, D3, D4, E4, K3 L5000401-115 1 115V F4, G4, G5 L5000401-230 1 230V F4, G4, G5 L5001401-115 1 115V H4, H5, H6, H7, (EXCEPT LVH7) L5028301-230 1 230V H4, H5, H6, H7, (EXCEPT LVH7) L5028301-230 1 230V LVH7, H8 L5003013-230 1 230V LVH7, H8 L5003013-230 1 230V <t< td=""><td>L5000301-230</td><td>1</td><td>230V</td><td>F4, G4, G5</td></t<>	L5000301-230	1	230V	F4, G4, G5
L5028201-115 1 115V LVH7, H8 L5028201-230 1 230V LVH7, H8 L5003011-115 1 115V K2 L5003011-230 1 230V K2 L5003012-230 1 15V K5 L5003701-115 1 115V K7 L5003701-230 1 230V K7 TTEM NO. 81: CONTROL PANEL ASSEMBLY - EXTERNAL/STOP (LP & LV ONLY) L5000901-115 1 115V A2, A3, B2, B3, B4, D3, D4, E4, K3 L5000901-230 1 230V A2, A3, B2, B3, B4, D3, D4, E4, K3 L5000901-230 1 230V F4, G4, G5 L5000401-230 1 230V F4, G4, G5 L5001401-115 1 115V H4, H5, H6, H7, (EXCEPT LVH7) L5028301-230 1 230V H4, H5, H6, H7, (EXCEPT LVH7) L5028301-230 1 230V LVH7, H8 L5003013-230 1 230V K2 L5003013-230 1 230V K2 L5003014-155 1 115V K5 L5003014-155	L5001301-115	1	115V	H4, H5, H6, H7, (EXCEPT LVH7)
L5028201-230 1 230V LVH7, H8 L5003011-115 1 115V K2 L5003012-230 1 230V K2 L5003012-230 1 230V K5 L5003701-115 1 115V K7 L5003701-230 1 230V K7 TEM NO. 81: CONTROL PANEL ASSEMBLY - EXTERNAL/STOP (LP & LV ONLY) L5000901-155 1 115V A2, A3, B2, B3, B4, D3, D4, E4, K3 L5000901-230 1 230V A2, A3, B2, B3, B4, D3, D4, E4, K3 L5000401-115 1 115V F4, G4, G5 L5000401-230 1 230V F4, G4, G5 L5001401-115 1 115V H4, H5, H6, H7, (EXCEPT LVH7) L50028301-115 1 115V LVH7, H8 L5028301-230 1 230V K2 L5003013-230 1 230V K2 L5003014-115 1 115V K2 L5003014-230 1 230V K5 L5003013-115 <td< td=""><td>L5001301-230</td><td>1</td><td>230V</td><td>H4, H5, H6, H7,(EXCEPT LVH7)</td></td<>	L5001301-230	1	230V	H4, H5, H6, H7,(EXCEPT LVH7)
L5003011-115 1 115V K2 L5003011-230 1 230V K2 L5003012-115 1 115V K5 L5003012-230 1 230V K5 L5003701-115 1 115V K7 L5003701-230 1 230V K7 ITEM NO. 31: CONTROL PANEL ASSEMBLY - EXTERNAL/STOP (LP & LV ONLY) L5000901-115 1 115V A2, A3, B2, B3, B4, D3, D4, E4, K3 L5000901-230 1 230V A2, A3, B2, B3, B4, D3, D4, E4, K3 L5000401-115 1 115V F4, G4, G5 L5000401-230 1 230V F4, G4, G5 L5001401-115 1 115V H4, H5, H6, H7, (EXCEPT LVH7) L5028301-1230 1 230V H4, H5, H6, H7, (EXCEPT LVH7) L5028301-230 1 230V LVH7, H8 L5003013-230 1 230V K2 L5003014-230 1 230V K5 L5003014-230 1 230V K5 L500301	L5028201-115	1	115V	LVH7, H8
L5003011-230 1 230V K2 L5003012-115 1 115V K5 L5003012-230 1 230V K5 L5003701-115 1 115V K7 L5003701-230 1 230V K7 ITEM NO. 81: CONTROL PANEL ASSEMBLY - EXTERNAL/STOP (LP & LV ONLY) L5000901-115 1 115V A2, A3, B2, B3, B4, D3, D4, E4, K3 L5000901-230 1 230V A2, A3, B2, B3, B4, D3, D4, E4, K3 L5000401-115 1 115V F4, G4, G5 L5000401-1230 1 230V F4, G4, G5 L5001401-115 1 115V H4, H5, H6, H7, (EXCEPT LVH7) L5001401-230 1 230V H4, H5, H6, H7, (EXCEPT LVH7) L5028301-115 1 115V LVH7, H8 L5003801-115 1 115V K2 L5003013-230 1 230V K2 L5003014-230 1 230V K2 L5003014-115 1 115V K5 L5003014-230 1 230V K5 K5 L5003014-230	L5028201-230	1	230V	LVH7, H8
L5003012-115 1 115V K5 L5003701-115 1 230V K5 L5003701-230 1 230V K7 ITEM NO. 81: CONTROL PANEL ASSEMBLY - EXTERNAL/STOP (LP & LV ONLY) L5000901-115 1 115V A2, A3, B2, B3, B4, D3, D4, E4, K3 L5000901-230 1 230V A2, A3, B2, B3, B4, D3, D4, E4, K3 L5000401-115 1 115V F4, G4, G5 L5000401-230 1 230V F4, G4, G5 L5001401-115 1 115V H4, H5, H6, H7, (EXCEPT LVH7) L5003401-230 1 230V H4, H5, H6, H7, (EXCEPT LVH7) L5028301-230 1 230V LVH7, H8 L5003013-230 1 230V K2 L5003014-115 1 115V K5 L5003014-230 1 230V K5 L5003801-115 1 115V K5	L5003011-115	1	115V	K2
L5003012-230 1 230V K5 L5003701-115 1 115V K7 L5003701-230 1 230V K7 ITEM NO. 81: CONTROL PANEL ASSEMBLY - EXTERNAL/STOP (LP & LV ONLY) L5000901-115 1 115V A2, A3, B2, B3, B4, D3, D4, E4, K3 L5000901-230 1 230V A2, A3, B2, B3, B4, D3, D4, E4, K3 L5000401-115 1 115V F4, G4, G5 L5000401-230 1 230V F4, G4, G5 L5001401-115 1 115V H4, H5, H6, H7, (EXCEPT LVH7) L5003401-230 1 230V H4, H5, H6, H7, (EXCEPT LVH7) L5028301-230 1 230V LVH7, H8 L5003013-230 1 230V K2 L5003014-115 1 115V K5 L5003014-230 1 230V K5 L50033014-230 1 230V K5 L5003801-115 1 115V K5	L5003011-230	1	230V	K2
L5003701-115 1 115V K7 L5003701-230 1 230V K7 ITEM NO. 81: CONTROL PANEL ASSEMBLY - EXTERNAL/STOP (LP & LV ONLY) L5000901-115 1 115V A2, A3, B2, B3, B4, D3, D4, E4, K3 L5000901-230 1 230V A2, A3, B2, B3, B4, D3, D4, E4, K3 L5000401-115 1 115V F4, G4, G5 L5001401-230 1 230V F4, G4, G5 L5001401-230 1 230V H4, H5, H6, H7, (EXCEPT LVH7) L5028301-115 1 115V LVH7, H8 L5028301-230 1 230V LVH7, H8 L5003013-230 1 230V K2 L5003014-115 1 115V K5 L5003014-230 1 230V K5 L5003014-230 1 230V K5 L5003014-230 1 230V K5 L5003801-115 1 115V K7	L5003012-115	1	115V	K5
L5003701-230 1 230V K7 ITEM NO. 81: CONTROL PANEL ASSEMBLY - EXTERNAL/STOP (LP & LV ONLY) L5000901-115 1 115V A2, A3, B2, B3, B4, D3, D4, E4, K3 L5000901-230 1 230V A2, A3, B2, B3, B4, D3, D4, E4, K3 L5000401-115 1 115V F4, G4, G5 L5001401-230 1 230V F4, G4, G5 L5001401-230 1 230V H4, H5, H6, H7, (EXCEPT LVH7) L5028301-115 1 115V LVH7, H8 L5028301-230 1 230V LVH7, H8 L5003013-230 1 230V K2 L5003014-115 1 115V K5 L5003014-230 1 230V K5 L5003014-230 1 230V K5 L5003014-230 1 230V K5 L5003014-155 1 115V K7	L5003012-230	1	230V	K5
ITEM NO. 81: CONTROL PANEL ASSEMBLY - EXTERNAL/STOP (LP & LV ONLY) L5000901-115 1 115V A2, A3, B2, B3, B4, D3, D4, E4, K3 L5000901-230 1 230V A2, A3, B2, B3, B4, D3, D4, E4, K3 L5000401-115 1 115V F4, G4, G5 L5001401-230 1 230V F4, H5, H6, H7, (EXCEPT LVH7) L5001401-230 1 230V H4, H5, H6, H7, (EXCEPT LVH7) L5028301-115 1 115V LVH7, H8 L5028301-230 1 230V LVH7, H8 L5003013-230 1 230V K2 L5003014-115 1 115V K2 L5003014-230 1 230V K5 L5003014-230 1 230V K5 L5003801-115 1 115V K5	L5003701-115	1	115V	K7
L5000901-115 1 115V A2, A3, B2, B3, B4, D3, D4, E4, K3 L5000901-230 1 230V A2, A3, B2, B3, B4, D3, D4, E4, K3 L5000401-115 1 115V F4, G4, G5 L5000401-230 1 230V F4, G4, G5 L5001401-115 1 115V H4, H5, H6, H7, (EXCEPT LVH7) L5001401-230 1 230V H4, H5, H6, H7, (EXCEPT LVH7) L5028301-115 1 115V LVH7, H8 L5028301-230 1 230V LVH7, H8 L5003013-230 1 230V K2 L5003014-115 1 115V K5 L5003014-230 1 230V K5 L5003801-115 1 115V K7	L5003701-230	1	230V	K7
L5000901-230 1 230V A2, A3, B2, B3, B4, D3, D4, E4, K3 L5000401-115 1 115V F4, G4, G5 L5000401-230 1 230V F4, G4, G5 L5001401-115 1 115V H4, H5, H6, H7, (EXCEPT LVH7) L5001401-230 1 230V H4, H5, H6, H7, (EXCEPT LVH7) L5028301-115 1 115V LVH7, H8 L5003013-230 1 230V LVH7, H8 L5003013-230 1 230V K2 L5003014-115 1 115V K5 L5003014-230 1 230V K5 L5003801-115 1 115V K7	ITEM NO. 81: CONTROL PAN	NEL ASSEME	BLY - EXTERNAL/ST	OP (LP & LV ONLY)
L5000401-115 1 115V F4, G4, G5 L5000401-230 1 230V F4, G4, G5 L5001401-115 1 115V H4, H5, H6, H7, (EXCEPT LVH7) L5001401-230 1 230V H4, H5, H6, H7, (EXCEPT LVH7) L5028301-115 1 115V LVH7, H8 L5028301-230 1 230V LVH7, H8 L5003013-115 1 115V K2 L5003013-230 1 230V K2 L5003014-115 1 115V K5 L5003014-230 1 230V K5 L5003801-115 1 115V K7	L5000901-115	1	115V	A2, A3, B2, B3, B4, D3, D4, E4, K3
L5000401-230 1 230V F4, G4, G5 L5001401-115 1 115V H4, H5, H6, H7, (EXCEPT LVH7) L5001401-230 1 230V H4, H5, H6, H7, (EXCEPT LVH7) L5028301-115 1 115V LVH7, H8 L5028301-230 1 230V LVH7, H8 L5003013-115 1 115V K2 L5003013-230 1 230V K2 L5003014-115 1 115V K5 L5003014-230 1 230V K5 L5003801-115 1 115V K7	L5000901-230	1	230V	A2, A3, B2, B3, B4, D3, D4, E4, K3
L5001401-115 1 115V H4, H5, H6, H7, (EXCEPT LVH7) L5001401-230 1 230V H4, H5, H6, H7, (EXCEPT LVH7) L5028301-115 1 115V LVH7, H8 L5028301-230 1 230V LVH7, H8 L5003013-115 1 115V K2 L5003013-230 1 230V K2 L5003014-115 1 115V K5 L5003014-230 1 230V K5 L5003801-115 1 115V K7	L5000401-115	1	115V	F4, G4, G5
L5001401-230 1 230V H4, H5, H6, H7, (EXCEPT LVH7) L5028301-115 1 115V LVH7, H8 L5028301-230 1 230V LVH7, H8 L5003013-115 1 115V K2 L5003013-230 1 230V K2 L5003014-115 1 115V K5 L5003014-230 1 230V K5 L5003801-115 1 115V K7	L5000401-230	1	230V	F4, G4, G5
L5001401-230 1 230V H4, H5, H6, H7, (EXCEPT LVH7) L5028301-115 1 115V LVH7, H8 L5028301-230 1 230V LVH7, H8 L5003013-115 1 115V K2 L5003013-230 1 230V K2 L5003014-115 1 115V K5 L5003014-230 1 230V K5 L5003801-115 1 115V K7	L5001401-115	1	115V	
L5028301-115 1 115V LVH7, H8 L5028301-230 1 230V LVH7, H8 L5003013-115 1 115V K2 L5003013-230 1 230V K2 L5003014-115 1 115V K5 L5003014-230 1 230V K5 L5003801-115 1 115V K7	L5001401-230	1	230V	
L5003013-115 1 115V K2 L5003013-230 1 230V K2 L5003014-115 1 115V K5 L5003014-230 1 230V K5 L5003801-115 1 115V K7	L5028301-115	1	115V	
L5003013-115 1 115V K2 L5003013-230 1 230V K2 L5003014-115 1 115V K5 L5003014-230 1 230V K5 L5003801-115 1 115V K7	L5028301-230	1	230V	LVH7, H8
L5003013-230 1 230V K2 L5003014-115 1 115V K5 L5003014-230 1 230V K5 L5003801-115 1 115V K7		1		
L5003014-115 1 115V K5 L5003014-230 1 230V K5 L5003801-115 1 115V K7		1		
L5003014-230 1 230V K5 L5003801-115 1 115V K7		1	115V	
L5003801-115 1 115V K7		1		

SERIES MP, E+, HV AND SERIES E DRIVE ASSEMBLY AND CONTROL PANEL (CONT) PARTS IDENTIFICATION

* More Series E models are shown beginning on page 13

DART NO	QUANTITY		MODEL (DICITE 2 4)
PART NO.		VOLTAGE	MODEL (DIGITS 3, 4)
ITEM NO. 81: CONTROL PAI	NEL ASSEMB		,
L5001001-115	1	115V	A2, A3, B2, B3, B4, D3, D4, E4, K3
L5001001-230	1 1	230V	A2, A3, B2, B3, B4, D3, D4, E4, K3
L5000501-115	1	115V	F4, G4, G5
L5000501-230	1	230V	F4, G4, G5
L5001501-115	1	115V	H4, H5, H6, H7, (EXCEPT LVH7)
L5001501-230	1	230V	H4, H5, H6, H7, (EXCEPT LVH7)
L5028401-115	1	115V	LVH7, H8
L5028401-230	1	230V	LVH7, H8
L5003015-115	1	115V	K2
L5003015-230	1	230V	K2
L5003016-115	1	115V	K5
L5003016-230	1	230V	K5
L5003903-115	1	115V	K7
L5003903-230	1	230V	K7
ITEM NO. 81: CONTROL PAI	NEL ASSEMB	LY - SIGNAL LEVEL	(LM ONLY)
L5007301-115	1	115V	A2, A3, B2, B3, B4, D3, D4, E4, K3
L5007301-230	1	230V	A2, A3, B2, B3, B4, D3, D4, E4, K3
L5007501-115	1	115V	K2
L5007501-113	1	230V	K2
L5007101-115	1	115V	F4, G4, G5
L5007101-113	1	230V	F4, G4, G5
L5007101-230 L5007701-115	1	230V 115V	K5
	 		K5
L5007701-230	1	230V	
L5006901-115	1	115V	H4, H5, H6, H7, H8
L5006901-230	1	230V	H4, H5, H6, H7, H8
L5007901-115	1	115V	K7
L5007901-230	1	230V	K7
ITEM NO. 81: CONTROL PAI	1		<u>, ' </u>
L5007401-115	1	115V	A2, A3, B2, B3, B4, D3, D4, E4, K3
L5007401-230	1	230V	A2, A3, B2, B3, B4, D3, D4, E4, K3
L5007601-115	1	115V	K2
L5007601-230	1	230V	K2
L5007201-115	1	115V	F4, G4, G5
L5007201-230	1	230V	F4, G4, G5
L5007801-115	1	115V	K5
L5007801-230	1	230V	K5
L5007001-115	1	115V	H4, H5, H6, H7, H8
L5007001-230	1	230V	H4, H5, H6, H7, H8
L5008001-115	1	115V	K7
L5008001-230	1	230V	K7
ITEM NO. 85: STOP/FUNC. O	ORDS		
L9700200-000	2-3	-	ALL MODELS
ITEM NO. 92: BREAKER CO			, , <u> </u>
L9700800-000	1 1		ALL MODELS WITH CIRCUIT BREAKER
ITEM NO. 106: STROKE LEN		/IT	TALL MODELS WITH GINGOIT BREAKER
		MII.	ALL MODELO
L3900900-000	1 1	-	ALL MODELS
ITEM NO. 107: GROUND LUC	G KIT (CONTA	AINS 1 BOLT AND 3	NUTS)
L3901000-000	1	-	ALL MODELS
ITEM NO. 108: KNOB, STRO	KE RATE/SW	ITCH WITH SET SC	CREW
L1900800-000	2	-	ALL MODELS
-	<u>. </u>		

SERIES A+, C, C+, E AND E-DC WETTEND COMPONENT ASSEMBLIES PARTS IDENTIFICATION



SERIES A+, C, C+, E AND E-DC WETTEND COMPONENT ASSEMBLIES PARTS IDENTIFICATION

- * Product Class: Series A-Plus = LB, Series C = LC, Series C-Plus = LD, Series E = LE Series E-DC = LS
- * Digits 3 & 4 are provided in charts for proper model Identification.
- * Complete model information is published in the price schedule.
- * When X appears under product class it signifies part is not used or is not available.

PART NO.	QUANTITY	LC, LD MODELS	LB, LE, LS MODELS
PARTINO.	QUANTITI	(DIGIT 3, 4)	(DIGIT 3, 4)
ITEM NO. 1: PUMP HEAD (G	FPPL)		
L0200900-FPP	1	02 (STANDARD)	02, 12 (STANDARD)
L0200300-FPP	1	03, (STANDARD)	03, C3, 13, 33 (STANDARD)
L0200400-FPP	1	04, 54	04, 14, 34, 44, 64, C4
L0201000-FPP	1	03, ("J" HEAD OPTION)	03, C3, 13, 33 ("J" HEAD OPTION)
ITEM NO. 1: PUMP HEAD (P)	/C)		
L0200900-PVC	1	02 (STD & "J" HEAD OPTION)	02 (STD & "J" HEAD OPTION)
L0200300-PVC	1	03, (STANDARD)	03, C3, 13 (STANDARD)
L0200400-PVC	1	04, 54	04, 14, 34, 44, 64, C4
L0201000-PVC	1	03, ("J" HEAD OPTION)	03, C3, 13 ("J" HEAD OPTION)
ITEM NO. 1: PUMP HEAD (SA	AN)		
L0200400-SAN	1	04, 54	04, 14, 44, 64, C4
ITEM NO. 1: PUMP HEAD (P)	/DF)		
L0200900-PVD	1	02 (STANDARD)	02, 12 (STANDARD)
L0200300-PVD	1	03, (STANDARD)	03, C3, 13, 33 (STANDARD)
L0200400-PVD	1	04, 54	04, 14, 34, 44, 64, C4
L0201000-PVD	1	03, ("J" HEAD OPTION)	03, C3, 13, 33 ("J" HEAD)
ITEM NO. 1: PUMP HEAD (S.	S. 316)		
L0200200-316	1	02	02, 12
L0200300-316	1	03,	03, C3, 13, 33
L0200400-316	1	04, 54	04, 14, 34, 44, 64, C4
ITEM NO. 2: DIAPHRAGM			
L0300900-THY	1	02	02, 12
L0301000-THY	1	03,	03, C3, 13, 33
L0301100-THY	1	04, 54	04, 14, 34, 44, 64, C4
ITEM NO. 3: DEFLECTION PI	_ATE		
L2100200-FPP	1	02	02, 12
L2100300-FPP	1	03,	03, C3, 13, 33
L2100400-FPP	1	04, 54	04, 14, 34, 44, 64, C4
ITEM NO. 4: ADAPTOR			
L0401100-FPP	1	02	02, 12
L0401200-FPP	1	03,	03, C3, 13
L0401300-FPP	1	04, 54	04, 14, 64, C4
L0400300-FPP	1	Х	33
L0400400-FPP	1	X	34, 44
ITEM NO. 5: DIAPHRAGM SH	IMS (KIT)		
L3900100-000	0-2	ALL MODELS	ALL MODELS
ITEM NO. 6: EPWADAPTER	O-RING		
L1502000-EPB	1	ALL MODELS	02, 03, C3, 04, 12, 13, 14, 64, C4
L1500400-NTR	1	X	33, 34, 44

SERIES A+, C, C +, E AND E-DC WETTEND COMPONENT ASSEMBLIES

PART NO.	QUANTITY	LC, LD MODELS (DIGIT 3, 4)	LB, LE, LS MODELS (DIGIT 3, 4)		
ITEM NO. 7 & 8: PUMP HEAD	SCREWS A	AND WASHERS KIT (CONTAINS	3 4 BOLTS AND 4 WASHERS)		
L3900200-000	4	ALL MODELS	ALL MODELS		
L3900500-000 (316 HEAD)	4	ALL MODELS	ALL MODELS		
ITEM NO. 9: SUCTION VALVE ASSEMBLY					

Refer to the liquid end parts sheets that begin on page 23 for the wet end code of your pump or the price schedule

ITEM NO. 10: DISCHARGE VALVE ASSEMBLY

Refer to the liquid end parts sheets that begin on page 23 for the wet end code of your pump or the price schedule

ITEM NO. 11: BLEED VALVE ASSEMBLY

Refer to the liquid end parts sheets that begin on page 23 for the wet end code of your pump or the price schedule

ITEM NO. 12: FOOT VALVE/STRAINER ASSEMBLY

Refer to the liquid end parts sheets that begin on page 23 for the wet end code of your pump or the price schedule

ITEM NO. 13: INJECTION/BACK PRESSURE VALVE

Refer to the liquid end parts sheets that begin on page 23 for the wet end code of your pump or the price schedule

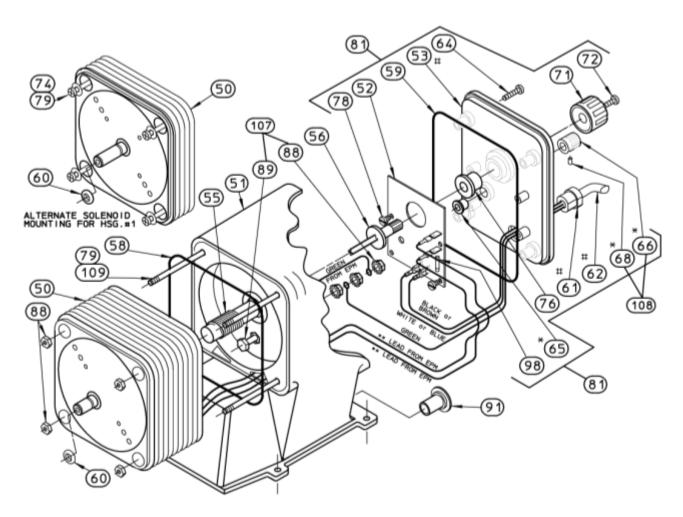
ITEM NO. 18: SUCTION/DISCHARGE O-RING					
L1501300-HYP	1 EACH	ALL MODELS	ALL MODELS		
L1501300-TFE	1 EACH	ALL MODELS	ALL MODELS		
L1501300-VTN	1 EACH	ALL MODELS	ALL MODELS		
ITEM NO. 24. COUDLING NU	т				

ITEM NO. 24: COUPLING NUT

Refer to the liquid end parts sheets that begin on page 23 for the wet end code of your pump or the price schedule

ITEM NO. 25: CERAMIC TUBE WEIGHT(INCLUDED WITH 39)						
L9906700-000	1	SEE WET END PARTS	SHEETS BEGINNING ON PAGE 23			
ITEM NO. 36: BLEED VALVE O-RING						
L1501200-TFE	1	1 ALL MODELS ALL MODELS				
ITEM NO. 39: FOOT VALVE/STRAINER ASSEMBLY WITH WEIGHT						
Refer to the liquid end parts she	eets that begin on	page 23 for the wet end co	de of your pump or the price schedule			

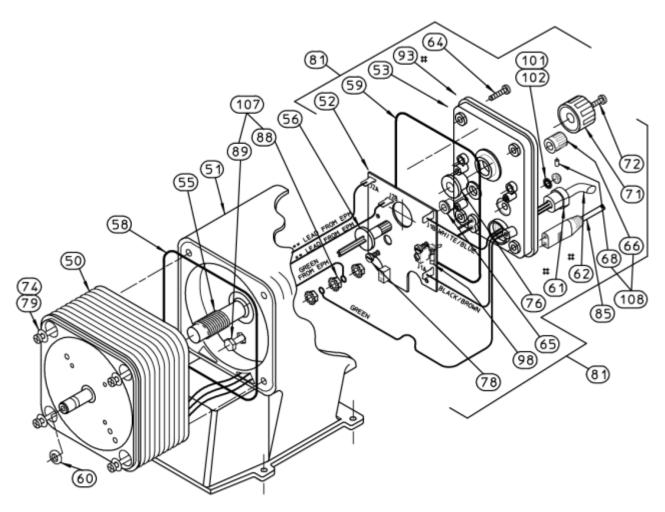
SERIES A+, C, C+, E AND E-DC DRIVE ASSEMBLY AND CONTROL PANEL PARTS IDENTIFICATION



		0.771			0.714
ITEM	PART NAME	QTY	ITEM	PART NAME	QTY
50	ELECTRONIC POWER MODULE	1	72	SCREW, KNOB MOUNTING	1
	HOUSING	1	74	SCREW, EPM MOUNTING(HSG.#1)	4
52	ELECTRONIC CONTROL BOARD	1	76	GROMMET, STROKE LENGTH	1
53#	CONTROL PANEL	1	77#	PANEL LABEL(NOT SHOWN)	1
55	FEMALE ADJUSTMENT SHAFT	1	78	SCREW, ELECTRONIC CONTROL BOARD	2
56	MALE ADJUSTMENT SHAFT	1	79	EPM MOUNTING WASHER	4
57	EPM RETAINING PLATE	1	81	CONTROL PANEL ASSEMBLY	REF
58	EPM/HOUSING O-RING	1	88+	GROUND LUG NUT w/ WASHER	3
59	CONTROL PANEL O-RING	1	89+	GROUND LUG BOLT	1
60	SECONDARY SEAL	1	91	PLUG, WIRE ENTRY(#3 HSG. ONLY)	1
61#	STRAIN RELIEF	1	93	CONTROL PANEL SUB-ASSEMBLY	REF
62#	POWER CORD	1	98	FUSE	1
64	CONTROL PANEL SCREW	4-5	107	GROUND LUG KIT	REF
65*	GROMMET, STROKE RATE/SWITCH	1	108	STROKE RATE KNOB KIT	REF
68*	KNOB, SET SCREW	1	109	SCREW, EPM MOUNTING(HSG.#2/3)	4
71	KNOB, STROKE LENGTH	1			

- COMPONENTS OF ITEM #93.
- THESE ITEMS NOT USED ON 'LC' MODEL PUMPS.
- 115 VOLT EPM UNITS HAVE GREY LEADS. 230 VOLT EPM UNITS HAVE RED LEADS.
- 12 VDC EPM UNITS HAVE WHITE LEADS.
- THESE ITEMS ARE NOT USED ON 12vDC POWERED UNITS.

SERIES A+, C, C +, (EXTERNAL PACE) DRIVE ASSEMBLY AND CONTROL PANEL PARTS IDENTIFICATION



ITEM	DESCRIPTION	QTY	ITEM	DESCRIPTION	QTY
50	ELEC. POWER MODULE(EPM)	1	72	SCREW, KNOB MOUNTING	1
51	HOUSING	1	74	SCREW, EPM MOUNTING	4
52	ELECTRONIC CONTROL BOARD	1	76	GROMMET, STROKE LENGTH	1
53#	CONTROL PANEL	1	77#	LABEL, PANEL(NOT SHOWN)	1
55	SHAFT, FEMALE ADJUSTMENT	1	78	SCREW, ELEC. CTRL. BOARD	2
56	SHAFT, MALE ADJUSTMENT	1	79	WASHER, EPM MOUNTING	4
58	O-RING, EPM/HOUSING	1	81	CONTROL PANEL ASSEMBLY	1
59	O-RING, CONTROL PANEL	1	88	GROUND LUG NUT w/ WASHER	3
60	SECONDARY SEAL	1	89	GROUND LUG BOLT	1
61#	STRAIN RELIEF	1	93	CONTROL PANEL SUB-ASSEMBLY	1
62#	POWER CORD	1	98	FUSE	1
64	SCREW, CONTROL PANEL	4	101	WASHER, INT. LOCK TOGGLE	1
65	GROMMET, STROKE RATE/SWITCH	1	102	NUT, PANEL TOGGLE	1
66	KNOB, STROKE RATE	1	107	GROUND LUG KIT	REF
68	KNOB MOUNTING SCREW	1	108	STROKE RATE KNOB KIT	REF
71	KNOB, STROKE LENGTH	1			

^{# =} COMPONENTS OF ITEM #93.

^{** = 115} VOLT EPM UNITS HAVE GREY LEADS, 230 VOLT EPM UNITS HAVE RED LEADS.

SERIES A+, C, C+, E AND E-DC DRIVE ASSEMBLY AND CONTROL PANEL PARTS IDENTIFICATION

PART NO.	QUANTITY	VOLTAGE	LC, LD MODELS (DIGIT 3, 4)	LB, LE, LS MODELS (DIGIT 3, 4)				
ITEM NO. 50: EPM								
L0100200-115	1	115V	Х	LE 33, 34, 44				
L0100200-230	1	230V	Х	LE 33, 34, 44				
L0100500-115	1	115V	54 (LC ONLY)	64, C4,				
L0100500-230	1	230V	54 (LC ONLY)	64, C4,				
L0100600-115	1	115V	X	LE 02, 03, 12, 13, 14				
L0100600-230	1	230V	X	LE 02, 03, 12, 13, 14				
L0100500-115	1	115V	02, 03, 04	LB 02, 03,C3, 04				
L0100500-230	1	230V	02, 03, 04	LB 02, 03,C3, 04				
L0100500-115	1	115V	54 (LD ONLY)	X				
L0100500-230	1	230V	54 (LD ONLY)	X				
L0100200-012	1	12 VDC	X	LS 44				
L0100600-012	1	12 VDC	X	LS 02, 13, 14				
ITEM NO. 51: HOUSI	NG							
L0500300-040	1	-	02,03,04	02, 03,C3, 04, 12, 13, 14				
L0500300-080	1	-	54	64, C4				
L0501100-040	1	-	Х	33, 34				
L0501100-080	1	-	X	44				
ITEM NO. 52: ELECT	RONIC CONTROL B	OARD (DUAL FUN	ICTION)					
L9906201-000	1	115V	ALL LD MODELS	ALL LB MODELS LE02,03,12,13,14,34,33,44				
L9906202-000	1	230V	ALL LD MODELS	ALL LB MODELS LE 02,03,12,13,14,34,33,44				
L9906500-000	1	115V	ALL LC MODELS	X				
L9906600-000	1	230V	ALL LC MODELS	X				
L0701900-150	1	12 VDC	X	ALL LS MODELS				
ITEM NO. 52: ELECT	RONIC CONTROL B	OARD (EXTERNA	L PACED MODELS)					
***See Item #81		·	·					
ITEM NO. 53: CONTR	ROL PANEL							
L0601000-000	1	-	ALL MODELS	02, 03, C3, 04, 12, 13, 14, 64, C4				
L0601100-000	1	-	X	33, 34, 44				
ITEM NO. 55: FEMAL	E ADJUSTMENT SHA	AFT						
L2000200-040	1	-	02,03,04	02, 03,C3, 04, 12, 13, 14				
L2000200-080	1	•	54	64, C4				
L2000100-040	1	-	Χ	33, 34				
L2000100-080	1	-	Х	44				
	ADJUSTMENT SHAF	Γ						
L2000400-PBT	1	-	ALL MODELS	02, 03,C3,04, 12, 13, 14, 64, C4				
L2000300-PBT	1	-	Х	33, 34, 44				
ITEM NO. 58: O-RING	S, EMP/HOUSING							
L1502000-EPB	1		ALL MODELS	02, 03, C3,04, 12, 13, 14, 64, C4				
L1500400-NTR	1	_	X	33, 34, 44				
	ROL PANEL O-RING	_						
TILIVINO. 33. CONTR	OL PANEL U-KING			02 02 02 04 12 12 14 04				
L1500100-EPB	1	-	ALL MODELS	02, 03,C3, 04, 12, 13, 14, 64, C4				
L1500300-NTR	1	-	X	33, 34, 44				

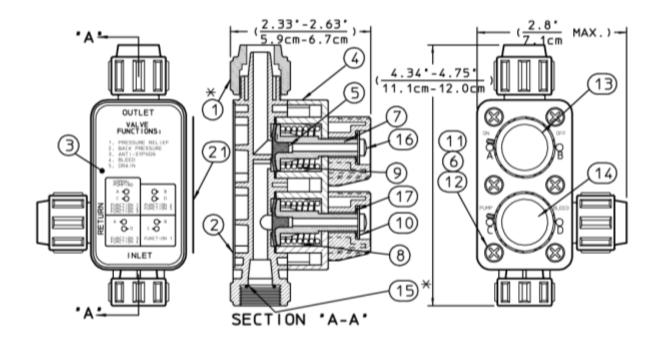
SERIES A+, C, C+, E AND E-DC DRIVE ASSEMBLY AND CONTROL PANEL PARTS IDENTIFICATION

PART NO.	QUANTITY	VOLTAGE	LC, LD MODELS (DIGIT 3, 4)	LB, LE, LS MODELS (DIGIT 3, 4)				
ITEM NO. 60: SECONDAR	Y SEAL							
L1500700-NTR	1	-	ALL MODELS	ALL MODELS				
ITEM NO. 61: STRAIN REL	.IEF		T					
L9900700-000	1	-	ALL MODELS	ALL LB, LS MODELS LE02,03,12,13,14,34,33,44				
ITEM NO. 62: POWER CO	RD			[LL02,00,12,10,14,04,00,44				
L9700300-000	1	115V	ALL MODELS	ALL LB, MODELS LE02,03,12,13,14,34,33,44				
L9700400-000	1	230V	ALL MODELS	ALL LB, MODELS LE02,03,12,13,14,34,33,44				
L9703500-000	1	12 VDC	ALL MODELS	ALL LS MODELS				
ITEM NO. 63: OVERLOAD	DEVICE (STANI	DARD MANUAL)						
L9711200-000	1	115V/230V	ALL MODELS	ALL LB, MODELS LE02,03,12,13,14,34,33,44				
L9704700-000	1	12 VDC	X	ALL LS MODELS				
ITEM NO. 63: OVERLOAD	DEVICE (EXTER	RNAL PACED MO	DELS)					
L9707300-000	1	115V/230V	ALL MODELS	ALL MODELS				
ITEM NO. 64: CONTROL F	PANEL SCREW ((KIT)						
L3900700-000	4	-	ALL MODELS	ALL LB LS MODELS LE02,03,12,13,14,34,33,44				
ITEM NO. 65: GROMMET,	STROKE RATE/	SWITCH						
L1500800-NTR	1	-	ALL LD MODELS	ALL MODELS				
ITEM NO. 71: STROKE LE	NGTH KNOB							
L1900300-FPP	1	-	ALL MODELS	ALL MODELS				
ITEM NO. 72: MOUNTING		E LENGTH KNOE						
L9800200-188 ITEM NO. 74: EPM MOUNT		-	ALL MODELS	ALL MODELS				
ITENTINO. 74: EPINTINIOUN	ING SCREWS			02, 03, C3,04, 12, 13, 14, 64,				
L9800300-STL	4	-	ALL MODELS	C4				
L9808000-000 (screw Kit)	1	-	X	33, 34, 44				
ITEM NO. 76: GROMMET S	STROKE LENGT	'H						
L1500900-NTR	1	-	ALL MODELS	ALL MODELS				
ITEM NO. 78: ELECTRONI	C CONTROL BO	DARD SCREW KII		ALL LID LO MODELO				
L9907600-000	1	-	ALL MODELS	ALL LB LS MODELS LE02,03,12,13,14,34,33,44				
ITEM NO. 79: EPM MOUN	TING WASHER			[2202,00,12,10,11,01,00,11				
L9801900-STL	4	-	ALL MODELS	02, 03,C3, 04, 12, 13, 14, 64,C4				
L9800700-STL	4	-	Х	33, 34, 44				
ITEM NO. 81: CONTROL F	PANEL ASSEMB	LY (DUAL FUNCT						
L5000100-012	1	12 VDC	X	LS 02, 13, 14				
L5000100-115	1	115V	X	02, 03, 04, 12, 13, 14				
<u>L5000100-230</u> <u>L5000101-115</u>	1 1	230V 115V	LD 02, 03, 04	02, 03,04, 12, 13, 14 X				
L5005300-230	1	230V	LD 02, 03, 04	X				
L5000200-012	1	12 VDC	X	44 (LS ONLY)				
L5000200-115	1	115V	X	33, 34, 44				
L5000200-230	1	230V	X E4 (LD ONLY)	33, 34, 44				
<u>L5004100-115</u> <u>L5004100-230</u>	1	115V 230V	54 (LD ONLY) 54 (LD ONLY)	X				
L5004100-230 L5004800-115	1	115V	X	64				
L5004900-230	1	230V	X	64				
L5005200-115	1	115V	X	LB 02, 03, C3,04,C4				
L5005300-230	1	230V	Χ	LB 02, 03,C3, 04,C4				

SERIES A+, C, C+, E AND E-DC DRIVE ASSEMBLY AND CONTROL PANEL

PART NO.	QUANTITY	VOLTAGE	LC, LD MODELS (DIGIT 3, 4)	LB, LE, LS MODELS (DIGIT 3, 4)
ITEM NO. 81: CONTROL PAR	NEL ASSEME	LY (SINGLE FUNCT	ION) FIXED FREQ.	
L5002900-115	1	115V	02, 03, 04	X
L5002900-230	1	230V	02, 03, 04	X
L5003000-115	1	115V	54	X
L5003000-230	1	230V	54	X
ITEM NO. 81: CONTROL PAR	NEL ASSEME	BLY (EXTERNAL PAC	CED MODELS)	
L5013000-115	1	115V	LC 02, 03, 04	X
L5013000-230	1	230V	LC 02, 03,04	X
L5011000-115	1	115V	54 (LC ONLY)	X
L5011000-230	1	230V	54 (LC ONLY)	X
L5009300-115	1	115V	X	LB 02, 03,C3, 04,C4
L5009300-230	1	230V	X	LB 02, 03,C3,04,C4
L5010900-115	1	115V	X	64 (LB ONLY)
L5010900-230	1	230V	X	64 (LB ONLY)
ITEM NO. 85: SIGNAL CORD	(EXTERNAL	PACED MODELS)		
L9700200-000	1	-	ALL MODELS	ALL MODELS
ITEM NO. 101: LOCKWASHE	R (EXTERNA	AL PACED MODELS)	
L9708700-000	1	•	ALL MODELS	ALL MODELS
ITEM NO. 102: PANEL NUT (EXTERNAL F	PACED MODELS)		
L9708600-000	1	•	ALL MODELS	ALL MODELS
ITEM NO. 107: GROUND LUC	KIT (CONT	AINS 1 BOLT AND 3	NUTS)	
L3901000-000	1	-	ALL MODELS	ALL MODELS
ITEM NO. 108: KNOB, STRO	KE RATE/SW	ITCH WITH SET SC	REW	
L1900800-000	2	-	ALL LD MODELS	ALL MODELS

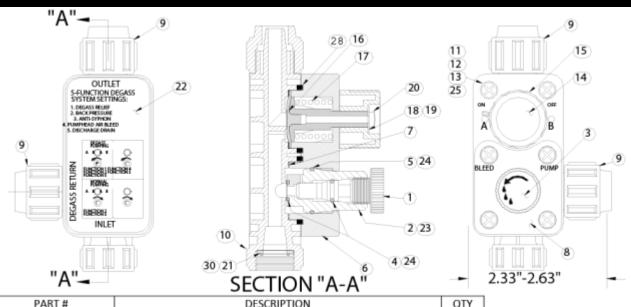
FIVE FUNCTION VALVE PARTS IDENTIFICATION



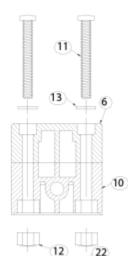
PART NO.	QTY	SIZE	FIVE FUNCTION VALVES								
ITEM NO. 1: CO	UPLII	NG NUT									
L1100300-FPP	2	.38" O.D.	FPP w/ .38"OD CONNECT.								
L1100300-PVD	2	.38" O.D.	PVD w/ .38"OD CONNECT.								
L1100400-FPP	2	.50" O.D.	FPP w/ .5"OD CONNECT.								
L1100400-PVD	2	.50" O.D.	PVD w/ .5"OD CONNECT.								
ITEM NO. 2: BODY, VALVE											
L1103900-FPP	1	.25" -NPT	FPP w/ .25"NPT CONNECT.								
L1103900-PVD	1	.25" -NPT	PVD w/ .25"NPT CONNECT.								
L1104000-FPP	1	.38" O.D. TUBE	FPP w/ .38"OD CONNECT.								
L1104000-PVD	1	.38" O.D. TUBE	PVD w/ .38"OD CONNECT.								
L1104100-FPP	1	.50" O.D. TUBE	FPP w/ .5"OD CONNECT.								
L1104100-PVD	1	.50 O.D. TUBE	PVD w/ .5"OD CONNECT.								
ITEM NO. 3: LAE	BEL, F	IVE FUNCTIO	N								
L1704500-000	1	-	ALL								
ITEM NO. 4: BO	DY B	LOCK									
L1104200-FPP	1	•	ALL								
ITEM NO. 5: DIA	PHR/	AGM & SHAFT	ASSEMBLY								
L0301900-000	2	1	ALL								
ITEM NO. 6: FLA	T WA	SHER									
L9805000-000	6	-	ALL								
ITEM NO. 7: KN	OB, A	DJUSTMENT									
L1900600-FPP	2	1	ALL								
ITEM NO. 8: SPF	RING,	P.R.V.									
L1104500-000	1	100 PSI	ALL 100 PSI MODEL								
L1104600-000	1	150 PSI	ALL 150 PSI MODEL								
L1104700-000	1	250 PSI	ALL 250 PSI MODEL								

	QTY	SIZE	FIVE FUNCTION VALVES
ITEM NO. 9: SPI	RING		
L1104400-000	1	-	ALL
ITEM NO. 10: FL	AT W	ASHER	
L9804600-188	2	•	ALL
ITEM NO. 11: SO	CREW	, FILLISTER	
L9804700-188	6	#10 - 32 x 1.5" lg.	ALL
ITEM NO. 12: HI	EX NU	JT	
U0812299	6	#10 - 32 x .125" thk.	ALL
L9805100-000	6	washer (not shown)	ALL
ITEM NO. 13: LA	BEL,	KNOB	
L1704600-000	1	•	ALL
ITEM NO. 14: LA	BEL,	KNOB	
L1701601-000	1	100 PSI (BLUE)	ALL 100 PSI MODEL
L1701602-000	1	150 PSI (GREEN)	ALL 150 PSI MODEL
L1701603-000	1	250 PSI (RED)	ALL 250 PSI MODEL
ITEM NO. 15: G	ASKE	T, O-RING, TFE	
L1501200-TFE	1	•	ALL w/ TUBING CONNECT.
ITEM NO. 16: SO	CREW	/, SELF-TAP	
L9800200-188	2	.75" lg.	ALL
ITEM NO. 17: SF	PRINC	S, CURVED WASHER	₹
L9904400-188	2	-	ALL
ITEM NO. 18: FL	AT W	ASHER	
J42020	12	-	ALL

FIVE FUNCTION DEGAS VALVE PARTS IDENTIFICATION



1	ITEM	PART #	DESCRIPTION	QTY
1.1701305-000 LABEL, DECAL BLEED SCREW 1	1	L1110200-PVD	SHAFT AS'Y, VALVE SCREW, 5-FUNCT/DEGAS	1
L1501100-HYP	2	L1110000-PVD	ADAPTER(PVDF), CONVERSION VLV 5-FUNCT/DEGAS	1
L1501100-VTN	3	L1701305-000	LABEL, DECAL BLEED SCREW	1
L1501100-VTN	Α.	L1501100-HYP	O-RING(HYP), #2-010	1
S	4	L1501100-VTN	O-RING(VTN), #2-010	1
W078200-VTN		W078200-HYP	O-RING(HYP), #2-018	
7 L1503300-VTN GASKET(HYP), FLAT 1 8 L1713700-000 LABEL, BLEED/PUMP DECAL 5-FUNCT/DEGAS 1 9 L1100300-PVD NUT(PVDF), COUPLING .38inTUBE 2 L1100400-PVD NUT(PVDF), COUPLING .50inTUBE 2 L1104000-PVD BODY(PVDF), VALVE .38inTUBE 5-FUNCTION 1 10 L1104100-PVD BODY(PVDF), VALVE .50inTUBE 5-FUNCTION 1 11 L9804700-188 SCREW(SST), #10-32 x 1.5inIg. PHP 6 12 L9809700-188 NUT(SST), #10-32 x 2.5 thk. HEX 6 13 L9805001-000 WASHER(SST), #10-FLAT 6 14 L1701600-000 LABEL(BLK), STROKE LENGTH KNOB DECAL 1 15 L1900600-FPP KNOB(FPP-BLK), ADJUSTMENT 5-FUNCT/DEGAS 1 16 L0301900-000 DIAPHRAGM AS'Y, 5-FUNCT/DEGAS VALVE 1 17 L1104600-000 SPRING, VALVE 150-PSI 5-FUNCTION 1 18 L9904400-188 SPRING(SST), CURVED WASHER 1 19 L9804600-188 WASHER(SST), FLAT .19 x .56 5-FUNCTION 1		W078200-VTN	O-RING(VTN), #2-018	
1	6	L1109900-PVD	BLOCK(PVDF), MODIFIED VLV 5-FUNCT/DEGAS	1
SASKET(VTN), FLAT	7	L1503300-HYP	GASKET(HYP), FLAT	1
9 L1100300-PVD NUT(PVDF), COUPLING .38inTUBE L1100400-PVD NUT(PVDF), COUPLING .50inTUBE L1104000-PVD BODY(PVDF), VALVE .38inTUBE 5-FUNCTION L1104100-PVD BODY(PVDF), VALVE .38inTUBE 5-FUNCTION L1103900-PVD BODY(PVDF), VALVE .50inTUBE 5-FUNCTION L1103900-PVD BODY(PVDF), VALVE .25 NPT 5-FUNCTION SCREW(SST), #10-32 x 1.5th. HEX 6 L9805700-188 NUT(SST), #10-32 x 1.5th. HEX 6 L9805700-1000 WASHER(SST), #10-FLAT 6 L1701600-000 LABEL(BLK), STROKE LENGTH KNOB DECAL 1 L5 L1900600-FPP KNOB(FPP-BLK), ADJUSTMENT 5-FUNCT/DEGAS 1 L104600-000 DIAPHRAGM AS'Y, 5-FUNCT/DEGAS VALVE 1 L1104600-000 SPRING, VALVE 150-PSI 5-FUCNTION 1 SPRING, VALVE 150-PSI 5-FUNCTION 1 SPRING, VALVE 150-PSI 5-FUNCTION 1 SPRING(SST), CURVED WASHER 1 U190400-188 WASHER(SST), FLAT .19 x .56 5-FUNCTION 1 SCREW(SST), #8 x 1.0inlg. TYPE-1 1 L1501200-VTN GASKET(VTN), 2-013 1 L1501200-VTN GASKET(VTN), 2-013 1 L1713500-000 LABEL, INSTRUCTION DECAL 5-FUNCT/DEGAS 1 L1713500-000 LABEL, INSTRUCTION DECAL 5-FUNCT/DEGAS 1 L1110000-PVD ADAPTER, CONVERSION VALVE 5-FUNCT/DEGAS 1 L1110000-PVD ADAPTER, CONVERSION VALVE 5-FUNCT/DEGAS 1 L1110000-PVD ADAPTER, CONVERSION VALVE 5-FUNCT/DEGAS 1 LUBE, SILICONE A/R L1715xxx-00D LABEL, DECAL 5-FUNCTION/DEGAS 1 L1715xx-00D C-RING, 989 X 1.121 X .066 VITON 2 L1715xx-121 X .066 V	_ ′ [L1503300-VTN	GASKET(VTN), FLAT	1
1100400-PVD NUT(PVDF), COUPLING .50inTUBE	8	L1713700-000	LABEL, BLEED/PUMP DECAL 5-FUNCT/DEGAS	1
L1100400-PVD BODY(PVDF), COUPLING .50inTUBE		L1100300-PVD	NUT(PVDF), COUPLING .38inTUBE	2
10	9 [L1100400-PVD	NUT(PVDF), COUPLING .50inTUBE	
L1103900-PVD BODY(PVDF), VALVE .25 NPT 5-FUNCTION		L1104000-PVD	BODY(PVDF), VALVE .38inTUBE 5-FUNCTION	
11 L9804700-188 SCREW(SST), #10-32 x 1.5inlg. PHP 6 12 L9809700-188 NUT(SST), #10-32 x .25 thk. HEX 6 13 L9805001-000 WASHER(SST), #10-FLAT 6 14 L1701600-000 LABEL(BLK), STROKE LENGTH KNOB DECAL 1 15 L1900600-FPP KNOB(FPP-BLK), ADJUSTMENT 5-FUNCT/DEGAS 1 16 L0301900-000 DIAPHRAGM AS'Y, 5-FUNCT/DEGAS VALVE 1 17 L1104600-000 SPRING, VALVE 150-PSI 5-FUNCTION 1 18 L9904400-188 SPRING(SST), CURVED WASHER 1 19 L9804600-188 WASHER(SST), FLAT .19 x .56 5-FUNCTION 1 20 06-008-26 SCREW(SST), #8 x 1.0inlg. TYPE-1 1 21 L1501200-VTN GASKET(VTN), 2-013 1 22 L1713500-000 LABEL, INSTRUCTION DECAL 5-FUNCT/DEGAS 1 23 L9902100-188 PIN(SST), ROLL \U+2205.06x.63inlg. 2 24 L1110000-PVD ADAPTER, CONVERSION VALVE 5-FUNCT/DEGAS 1 25 J00003 LUBE, SILICONE A/R	10	L1104100-PVD	BODY(PVDF), VALVE .50inTUBE 5-FUNCTION	1
12 L9809700-188 NUT(SST), #10-32 x .25 thk. HEX 6 13 L9805001-000 WASHER(SST), #10-FLAT 6 14 L1701600-000 LABEL(BLK), STROKE LENGTH KNOB DECAL 1 15 L1900600-FPP KNOB(FPP-BLK), ADJUSTMENT 5-FUNCT/DEGAS 1 16 L0301900-000 DIAPHRAGM AS'Y, 5-FUNCT/DEGAS VALVE 1 17 L1104600-000 SPRING, VALVE 150-PSI 5-FUCNTION 1 18 L9904400-188 SPRING(SST), CURVED WASHER 1 19 L9804600-188 WASHER(SST), FLAT .19 x .56 5-FUNCTION 1 20 06-008-26 SCREW(SST), #8 x 1.0inlg. TYPE-1 1 21 L1501200-VTN GASKET(VTN), 2-013 1 22 L1713500-000 LABEL, INSTRUCTION DECAL 5-FUNCT/DEGAS 1 23 L9902100-188 PIN(SST), ROLL \U+2205.06x.63inlg. 2 24 L1110000-PVD ADAPTER, CONVERSION VALVE 5-FUNCT/DEGAS 1 25 J00003 LUBE, SILICONE A/R 26 L9407500-000 MANUAL, 5-FUNCTION/DEGAS 1		L1103900-PVD	BODY(PVDF), VALVE .25 NPT 5-FUNCTION	
13 L9805001-000 WASHER(SST), #10-FLAT 6 14 L1701600-000 LABEL(BLK), STROKE LENGTH KNOB DECAL 1 15 L1900600-FPP KNOB(FPP-BLK), ADJUSTMENT 5-FUNCT/DEGAS 1 16 L0301900-000 DIAPHRAGM AS'Y, 5-FUNCT/DEGAS VALVE 1 17 L1104600-000 SPRING, VALVE 150-PSI 5-FUNCTION 1 18 L9904400-188 SPRING(SST), CURVED WASHER 1 19 L9804600-188 WASHER(SST), FLAT .19 x .56 5-FUNCTION 1 20 06-008-26 SCREW(SST), #8 x 1.0inlg. TYPE-1 1 21 L1501200-VTN GASKET(VTN), 2-013 1 22 L1713500-000 LABEL, INSTRUCTION DECAL 5-FUNCT/DEGAS 1 23 L9902100-188 PIN(SST), ROLL \U+2205.06x.63inlg. 2 24 L1110000-PVD ADAPTER, CONVERSION VALVE 5-FUNCT/DEGAS 1 25 J00003 LUBE, SILICONE A/R 26 L9407500-000 MANUAL, 5-FUNCTION/DEGAS 1 27 L1715xxx-00D LABEL, DECAL 5-FUNCTION/DEGAS 1	11	L9804700-188	SCREW(SST), #10-32 x1.5inlg. PHP	6
14 L1701600-000 LABEL(BLK), STROKE LENGTH KNOB DECAL 1 15 L1900600-FPP KNOB(FPP-BLK), ADJUSTMENT 5-FUNCT/DEGAS 1 16 L0301900-000 DIAPHRAGM AS'Y, 5-FUNCT/DEGAS VALVE 1 17 L1104600-000 SPRING, VALVE 150-PSI 5-FUCNTION 1 18 L9904400-188 SPRING(SST), CURVED WASHER 1 19 L9804600-188 WASHER(SST), FLAT .19 x .56 5-FUNCTION 1 20 06-008-26 SCREW(SST), #8 x 1.0inlg. TYPE-1 1 21 L1501200-VTN GASKET(VTN), 2-013 1 22 L1713500-000 LABEL, INSTRUCTION DECAL 5-FUNCT/DEGAS 1 23 L9902100-188 PIN(SST), ROLL \U+2205.06x.63inlg. 2 24 L1110000-PVD ADAPTER, CONVERSION VALVE 5-FUNCT/DEGAS 1 25 J00003 LUBE, SILICONE A/R 26 L9407500-000 MANUAL, 5-FUNCTION/DEGAS 1 27 L1715xxx-00D LABEL, DECAL 5-FUNCTION/DEGAS 1 28 L1504100-000 O-RING, .989 X 1.121 X .066 VITON 2	12	L9809700-188	NUT(SST), #10-32 x .25 thk. HEX	6
15 L1900600-FPP KNOB(FPP-BLK), ADJUSTMENT 5-FUNCT/DEGAS 1 16 L0301900-000 DIAPHRAGM AS'Y, 5-FUNCT/DEGAS VALVE 1 17 L1104600-000 SPRING, VALVE 150-PSI 5-FUCNTION 1 18 L9904400-188 SPRING(SST), CURVED WASHER 1 19 L9804600-188 WASHER(SST), FLAT .19 x .56 5-FUNCTION 1 20 06-008-26 SCREW(SST), #8 x 1.0inlg. TYPE-1 1 21 L1501200-VTN GASKET(VTN), 2-013 1 22 L1713500-000 LABEL, INSTRUCTION DECAL 5-FUNCT/DEGAS 1 23 L9902100-188 PIN(SST), ROLL \U+2205.06x.63inlg. 2 24 L1110000-PVD ADAPTER, CONVERSION VALVE 5-FUNCT/DEGAS 1 25 J00003 LUBE, SILICONE A/R 26 L9407500-000 MANUAL, 5-FUNCTION/DEGAS 1 27 L1715xxx-00D LABEL, DECAL 5-FUNCTION/DEGAS 1 28 L1504100-000 O-RING, .989 X 1.121 X .066 VITON 2	13	L9805001-000	WASHER(SST), #10-FLAT	6
16 L0301900-000 DIAPHRAGM AS'Y, 5-FUNCT/DEGAS VALVE 1 17 L1104600-000 SPRING, VALVE 150-PSI 5-FUCNTION 1 18 L9904400-188 SPRING(SST), CURVED WASHER 1 19 L9804600-188 WASHER(SST), FLAT .19 x .56 5-FUNCTION 1 20 06-008-26 SCREW(SST), #8 x 1.0inlg. TYPE-1 1 21 L1501200-VTN GASKET(VTN), 2-013 1 22 L1713500-000 LABEL, INSTRUCTION DECAL 5-FUNCT/DEGAS 1 23 L9902100-188 PIN(SST), ROLL \U+2205.06x.63inlg. 2 24 L1110000-PVD ADAPTER, CONVERSION VALVE 5-FUNCT/DEGAS 1 25 J00003 LUBE, SILICONE A/R 26 L9407500-000 MANUAL, 5-FUNCTION/DEGAS 1 27 L1715xxx-00D LABEL, DECAL 5-FUNCTION/DEGAS 1 28 L1504100-000 O-RING, .989 X 1.121 X .066 VITON 2	14	L1701600-000	LABEL(BLK), STROKE LENGTH KNOB DECAL	1
17 L1104600-000 SPRING, VALVE 150-PSI 5-FUCNTION 1 18 L9904400-188 SPRING(SST), CURVED WASHER 1 19 L9804600-188 WASHER(SST), FLAT .19 x .56 5-FUNCTION 1 20 06-008-26 SCREW(SST), #8 x 1.0inlg. TYPE-1 1 21 L1501200-VTN GASKET(VTN), 2-013 1 22 L1713500-000 LABEL, INSTRUCTION DECAL 5-FUNCT/DEGAS 1 23 L9902100-188 PIN(SST), ROLL \U+2205.06x.63inlg. 2 24 L1110000-PVD ADAPTER, CONVERSION VALVE 5-FUNCT/DEGAS 1 25 J00003 LUBE, SILICONE A/R 26 L9407500-000 MANUAL, 5-FUNCTION/DEGAS 1 27 L1715xxx-00D LABEL, DECAL 5-FUNCTION/DEGAS 1 28 L1504100-000 O-RING, .989 X 1.121 X .066 VITON 2	15	L1900600-FPP	KNOB(FPP-BLK), ADJUSTMENT 5-FUNCT/DEGAS	1
18 L9904400-188 SPRING(SST), CURVED WASHER 1 19 L9804600-188 WASHER(SST), FLAT .19 x .56 5-FUNCTION 1 20 06-008-26 SCREW(SST), #8 x 1.0inlg. TYPE-1 1 21 L1501200-VTN GASKET(VTN), 2-013 1 22 L1713500-000 LABEL, INSTRUCTION DECAL 5-FUNCT/DEGAS 1 23 L9902100-188 PIN(SST), ROLL \U+2205.06x.63inlg. 2 24 L1110000-PVD ADAPTER, CONVERSION VALVE 5-FUNCT/DEGAS 1 25 J00003 LUBE, SILICONE A/R 26 L9407500-000 MANUAL, 5-FUNCTION/DEGAS 1 27 L1715xxx-00D LABEL, DECAL 5-FUNCTION/DEGAS 1 28 L1504100-000 O-RING, .989 X 1.121 X .066 VITON 2	16	L0301900-000	DIAPHRAGM AS'Y, 5-FUNCT/DEGAS VALVE	1
19 L9804600-188 WASHER(SST), FLAT .19 x .56 5-FUNCTION 1 20 06-008-26 SCREW(SST), #8 x 1.0inlg. TYPE-1 1 21 L1501200-VTN GASKET(VTN), 2-013 1 22 L1713500-000 LABEL, INSTRUCTION DECAL 5-FUNCT/DEGAS 1 23 L9902100-188 PIN(SST), ROLL \U+2205.06x.63inlg. 2 24 L1110000-PVD ADAPTER, CONVERSION VALVE 5-FUNCT/DEGAS 1 25 J00003 LUBE, SILICONE A/R 26 L9407500-000 MANUAL, 5-FUNCTION/DEGAS 1 27 L1715xxx-00D LABEL, DECAL 5-FUNCTION/DEGAS 1 28 L1504100-000 O-RING, .989 X 1.121 X .066 VITON 2	17	L1104600-000	SPRING, VALVE 150-PSI 5-FUCNTION	1
20 06-008-26 SCREW(SST), #8 x 1.0inlg. TYPE-1 1 21 L1501200-VTN GASKET(VTN), 2-013 1 22 L1713500-000 LABEL, INSTRUCTION DECAL 5-FUNCT/DEGAS 1 23 L9902100-188 PIN(SST), ROLL \U+2205.06x.63inlg. 2 24 L1110000-PVD ADAPTER, CONVERSION VALVE 5-FUNCT/DEGAS 1 25 J00003 LUBE, SILICONE A/R 26 L9407500-000 MANUAL, 5-FUNCTION/DEGAS 1 27 L1715xxx-00D LABEL, DECAL 5-FUNCTION/DEGAS 1 28 L1504100-000 O-RING, .989 X 1.121 X .066 VITON 2	18	L9904400-188	SPRING(SST), CURVED WASHER	1
21 L1501200-VTN GASKET(VTN), 2-013 1 22 L1713500-000 LABEL, INSTRUCTION DECAL 5-FUNCT/DEGAS 1 23 L9902100-188 PIN(SST), ROLL \U+2205.06x.63inlg. 2 24 L1110000-PVD ADAPTER, CONVERSION VALVE 5-FUNCT/DEGAS 1 25 J00003 LUBE, SILICONE A/R 26 L9407500-000 MANUAL, 5-FUNCTION/DEGAS 1 27 L1715xxx-00D LABEL, DECAL 5-FUNCTION/DEGAS 1 28 L1504100-000 O-RING, .989 X 1.121 X .066 VITON 2	19	L9804600-188	WASHER(SST), FLAT .19 x .56 5-FUNCTION	1
22 L1713500-000 LABEL, INSTRUCTION DECAL 5-FUNCT/DEGAS 1 23 L9902100-188 PIN(SST), ROLL \U+2205.06x.63inlg. 2 24 L1110000-PVD ADAPTER, CONVERSION VALVE 5-FUNCT/DEGAS 1 25 J00003 LUBE, SILICONE A/R 26 L9407500-000 MANUAL, 5-FUNCTION/DEGAS 1 27 L1715xxx-00D LABEL, DECAL 5-FUNCTION/DEGAS 1 28 L1504100-000 O-RING, .989 X 1.121 X .066 VITON 2	20	06-008-26	SCREW(SST), #8 x 1.0inlg. TYPE-1	1
23 L9902100-188 PIN(SST), ROLL \U+2205.06x.63inlg. 2 24 L1110000-PVD ADAPTER, CONVERSION VALVE 5-FUNCT/DEGAS 1 25 J00003 LUBE, SILICONE A/R 26 L9407500-000 MANUAL, 5-FUNCTION/DEGAS 1 27 L1715xxx-00D LABEL, DECAL 5-FUNCTION/DEGAS 1 28 L1504100-000 O-RING, .989 X 1.121 X .066 VITON 2	21	L1501200-VTN	GASKET(VTN), 2-013	1
24 L1110000-PVD ADAPTER, CONVERSION VALVE 5-FUNCT/DEGAS 1 25 J00003 LUBE, SILICONE A/R 26 L9407500-000 MANUAL, 5-FUNCTION/DEGAS 1 27 L1715xxx-00D LABEL, DECAL 5-FUNCTION/DEGAS 1 28 L1504100-000 O-RING, .989 X 1.121 X .066 VITON 2	22	L1713500-000	LABEL, INSTRUCTION DECAL 5-FUNCT/DEGAS	1
25 J00003 LUBE, SILICONE A/R 26 L9407500-000 MANUAL, 5-FUNCTION/DEGAS 1 27 L1715xxx-00D LABEL, DECAL 5-FUNCTION/DEGAS 1 28 L1504100-000 O-RING, .989 X 1.121 X .066 VITON 2	23	L9902100-188	PIN(SST), ROLL \U+2205.06x.63inlg.	2
26 L9407500-000 MANUAL, 5-FUNCTION/DEGAS 1 27 L1715xxx-00D LABEL, DECAL 5-FUNCTION/DEGAS 1 28 L1504100-000 O-RING, .989 X 1.121 X .066 VITON 2	24	L1110000-PVD	ADAPTER, CONVERSION VALVE 5-FUNCT/DEGAS	1
26 L9407500-000 MANUAL, 5-FUNCTION/DEGAS 1 27 L1715xxx-00D LABEL, DECAL 5-FUNCTION/DEGAS 1 28 L1504100-000 O-RING, .989 X 1.121 X .066 VITON 2	25	J00003	LUBE, SILICONE	A/R
28 L1504100-000 O-RING, .989 X 1.121 X .066 VITON 2	26	L9407500-000	MANUAL, 5-FUNCTION/DEGAS	
	27	L1715xxx-00D	LABEL, DECAL 5-FUNCTION/DEGAS	1
30 J27903 GSK(TFE)05X.455X.69 1	28	L1504100-000	O-RING, .989 X 1.121 X .066 VITON	2
	30	J27903	GSK(TFE)05X.455X.69	1



NOTES:

- 1. WHEN INSTALLING O-RINGS(IT.#20 & #21), LUBE WITH LUBE, SILICONE (IT.#26) TO PREVENT O-RING DAMAGE
- 2. INSTALL CONVERSION VALVE ADAPTER(IT.#25) WITH SMALL BYPASS HOLE IN A VERTICAL POSITION TOWARDS TOP ADJ. KNOB(IT.#7).

ATC2 WET END PARTS

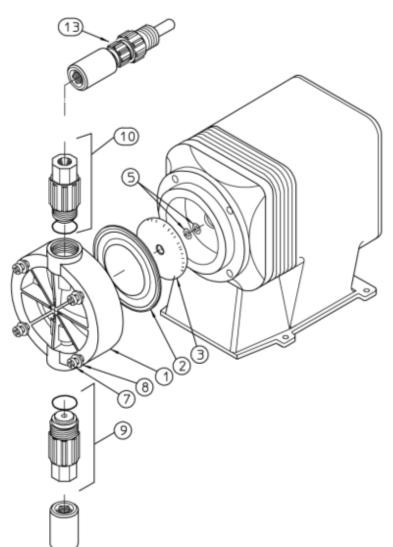
The following part numbers are the pump models with liquid end code ATC2 in the model EXAMPLE: LPA2SA-ATC2-XXX

Use the fourth digit in the model number from your pump to identify the part numbers below

EXAMPLE MODEL:

Position	1	2	3	4	5	6	-	7	8	9	10	-	11	12	13
Model:	L	Р	Α	2	S	Α	-	Α	Т	С	2	-	Χ	Χ	Χ

For example the pump head (ITEM #1) for this pump would be: Part Number: L0200200-316



PART NUMBER	QTY	DIGIT IN POSITION NUMBER FOUR OF THE MODEL NUMBER
ITEM NO. 1: PU	мр н	EAD (PVD)
L0200200-316	1	2
L0200300-316	1	3
L0200400-316	1	4
ITEM NO. 2: DIA	PHRA	AGM
L0300900-THY	1	2
L0301000-THY	1	3
L0301100-THY	1	4
ITEM NO. 3: DE	FLEC	TION PLATE
L2100200-FPP	1	2
L2100300-FPP	1	3
L2100400-FPP	1	4
ITEM NO. 5: SH	M (0-	2 REQUIRED)
L9901200-BRS	0-2	ANY DIGIT
ITEM NO. 7 & 8:	PUM	P HEAD SCREWS AND
WASHERS KIT (CONT	AINS BOLTS AND WASHERS)
L3900201-000	1	2
L3900500-000	1	3 OR 4
ITEM NO. 9: SU	CTIO	N VALVE
L3101TC2-316	1	ANY DIGIT
ITEM NO. 10: DI	SCHA	ARGE VALVE
L3201TC2-316	1	ANY DIGIT
ITEM NO. 11: BI	EED	VALVE
NO BLEED VALVE		
ITEM NO. 12: FO	OOT V	/ALVE/STRAINER
J40095	1	ANY DIGIT
ITEM NO. 13: IN	JECT	ION VALVE
J61176	1	ANY DIGIT
REPLACEMENT	FUSE	ES .
L9707300-000	1	E+ SERIES AND E SERIES PUMPS WITH FUSE HOLDER
L9711200-000	1	A+, C, C+ AND E SERIES PUMPS WITH PC BOARD MOUNTED FUSE
L9704700-000	1	SERIES E-DC PUMPS
L9700700-250	1	SERIES MP PUMP-CIRCUIT

There is a KOPkit (rebuild kit) available for your pump that includes items 1, 2, 5, 7, 8, 9, 10 and a bleed valve o-ring

The part number for the KOPkit can be found on your pump data label or you can determine the KOPkit part number from your pump model number by using the fourth, seventh, eigth, ninth and tenth positions for the model string **EXAMPLE**:

Model	L	Р	Α	2	S	Α	-	Α	T	С	2	-	Χ	Χ	Χ	
KOPkit Number				2				Α	Т	С	2					= K2ATC2

ATCG WET END PARTS

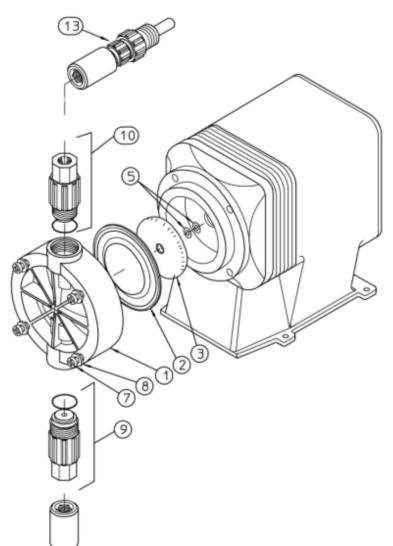
The following part numbers are the pump models with liquid end code ATCG in the model EXAMPLE: LB64SA-ATCG-XXX

Use the fourth digit in the model number from your pump to identify the part numbers below

EXAMPLE MODEL:

Position	1	2	3	4	5	6	-	7	8	9	10	-	11	12	13
Model:	L	В	6	4	S	Α	-	Α	Т	С	G	-	Χ	Χ	Χ

For example the pump head (ITEM #1) for this pump would be: Part Number: L0200400-316



PART NUMBER	QTY	DIGIT IN POSITION NUMBER FOUR OF THE MODEL NUMBER					
ITEM NO. 1: PU	мр н	EAD (PVD)					
L0200200-316	1	2					
L0200300-316	1	3					
L0200400-316	1	4					
ITEM NO. 2: DIA	PHRA	AGM					
L0300900-THY	1	2					
L0301000-THY	1	3					
L0301100-THY	1	4					
ITEM NO. 3: DE	FLEC	TION PLATE					
L2100200-FPP	1	2					
L2100300-FPP	1	3					
L2100400-FPP	1	4					
ITEM NO. 5: SH	M (0-	2 REQUIRED)					
L9901200-BRS	0-2	ANY DIGIT					
ITEM NO. 7 & 8:	PUM	P HEAD SCREWS AND					
WASHERS KIT (CONT	AINS BOLTS AND WASHERS)					
L3900201-000	1	2					
L3900500-000	1	3 OR 4					
ITEM NO. 9: SU	CTIO	N VALVE					
L3101TCG-316	1	ANY DIGIT					
ITEM NO. 10: DI	SCHA	ARGE VALVE					
L3201TCG-316	1	ANY DIGIT					
ITEM NO. 11: BI	EED	VALVE					
NO BLEED VALVE							
ITEM NO. 12: FO	OT V	/ALVE/STRAINER					
J40095	1	ANY DIGIT					
ITEM NO. 13: IN	JECT	ION VALVE					
J61176	1	ANY DIGIT					
REPLACEMENT	FUSE	ES .					
L9707300-000	1	E+ SERIES AND E SERIES PUMPS WITH FUSE HOLDER					
L9711200-000	1	A+, C, C+ AND E SERIES PUMPS WITH PC BOARD MOUNTED FUSE					
L9704700-000	1	SERIES E-DC PUMPS					
		SERIES MP PUMP-CIRCUIT					

There is a KOPkit (rebuild kit) available for your pump that includes items 1, 2, 5, 7, 8, 9, 10 and a bleed valve o-ring

The part number for the KOPkit can be found on your pump data label or you can determine the KOPkit part number from your pump model number by using the fourth, seventh, eigth, ninth and tenth positions for the model string **EXAMPLE**:

Model	L	В	6	4	S	Α	-	Α	Т	С	G	-	Χ	Χ	Χ	
KOPkit Number				4				Α	Т	С	G					= K4ATCG

ATS2 WET END PARTS

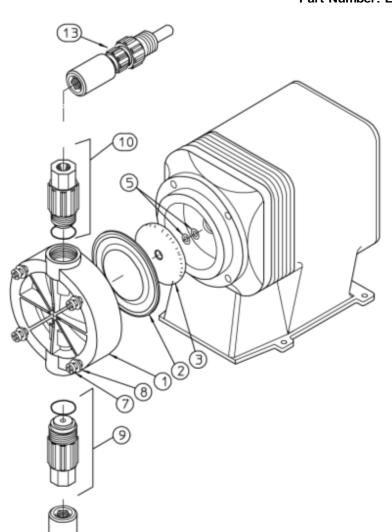
The following part numbers are the pump models with liquid end code ATS2 in the model EXAMPLE: LB64SA-ATS2-XXX

Use the fourth digit in the model number from your pump to identify the part numbers below

EXAMPLE MODEL:

Position	1	2	3	4	5	6	-	7	8	9	10	-	11	12	13
Model:	L	В	6	4	S	Α	-	Α	Т	S	2	-	Х	Χ	Х

For example the pump head (ITEM #1) for this pump would be: Part Number: L0200400-316



PART NUMBER	оту	DIGIT IN POSITION NUMBER
		FOUR OF THE MODEL NUMBER
ITEM NO. 1: PUI	ИР Н	EAD (PVD)
L0200200-316	1	2
L0200300-316	1	3
L0200400-316	1	4
ITEM NO. 2: DIA	PHRA	AGM
L0300900-THY	1	2
L0301000-THY	1	3
L0301100-THY	1	4
ITEM NO. 3: DEI	FLEC	TION PLATE
L2100200-FPP	1	2
L2100300-FPP	1	3
L2100400-FPP	1	4
ITEM NO. 5: SHI	M (0-	2 REQUIRED)
L9901200-BRS	0-2	ANY DIGIT
ITEM NO. 7 & 8:	PUM	P HEAD SCREWS AND
WASHERS KIT (CONT	AINS BOLTS AND WASHERS)
L3900201-000	1	2
L3900500-000	1	3 OR 4
ITEM NO. 9: SU	CTIOI	N VALVE
L3101TS2-316	1	ANY DIGIT
ITEM NO. 10: DI	SCHA	RGE VALVE
L3201TS2-316	1	ANY DIGIT
ITEM NO. 11: BL	EED	VALVE
NO BLEED VALVE		
ITEM NO. 12: FC	OT V	ALVE/STRAINER
J40095	1	ANY DIGIT
ITEM NO. 13: IN	JECT	ION VALVE
J61025	1	ANY DIGIT
REPLACEMENT	FUSE	S
L9707300-000	1	E+ SERIES AND E SERIES PUMPS WITH FUSE HOLDER
L9711200-000	1	A+, C, C+ AND E SERIES PUMPS WITH PC BOARD MOUNTED FUSE
L9704700-000	1	SERIES E-DC PUMPS
L9700700-250	1	SERIES MP PUMP-CIRCUIT
	<u> </u>	

There is a KOPkit (rebuild kit) available for your pump that includes items 1, 2, 5, 7, 8, 9, 10 and a bleed valve o-ring

The part number for the KOPkit can be found on your pump data label or you can determine the KOPkit part number from your pump model number by using the fourth, seventh, eigth, ninth and tenth positions for the model string

EXAMPLE:

Model	L	В	6	4	S	Α	-	Α	Т	S	2	-	Χ	Χ	Χ	ĺ
KOPkit Number				4				Α	Т	S	2					= K4

= K4ATS2

ATS4 WET END PARTS

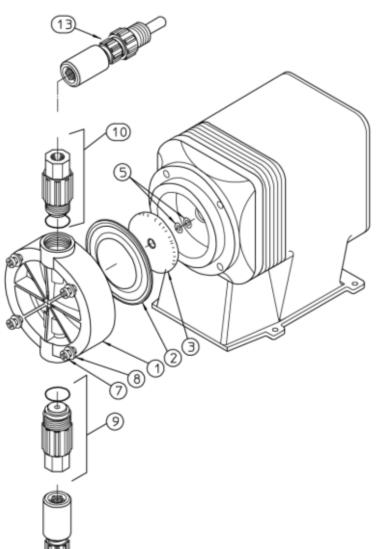
The following part numbers are the pump models with liquid end code ATS4 in the model EXAMPLE: LPH7SA-ATS4-XXX

Use the fourth digit in the model number from your pump to identify the part numbers below

EXAMPLE MODEL:

Position	1	2	3	4	5	6	-	7	8	9	10	-	11	12	13
Model:	L	Р	Н	7	S	Α	-	Α	Т	S	4	-	Χ	Χ	Χ

For example the pump head (ITEM #1) for this pump would be: Part Number: L0200700-316



PART NUMBER	QTY	DIGIT IN POSITION NUMBER FOUR OF THE MODEL NUMBER
ITEM NO. 1: PU	MP HE	
L0200500-316	1	5
L0200600-316	1	6
L0200700-316	1	7
ITEM NO. 2: DIA	PHRA	GM
L0301200-THY	1	5
L0301300-THY	1	6
L0301400-THY	1	7
ITEM NO. 3: DEF	LEC	TION PLATE
L2100500-FPP	1	5
L2100600-FPP	1	6
L2100700-FPP	1	7
ITEM NO. 5: SHI	M (0-2	REQUIRED)
L9901200-BRS	0-2	ANY DIGIT
		P HEAD SCREWS AND WASHERS 'S AND WASHERS)
L3900500-000	1	5 OR 6
L3900301-000	1	7
ITEM NO. 9: SUC	CTION	VALVE
L3101TS4-316		
20101101010	1	ANY DIGIT
ITEM NO. 10: DI		
ITEM NO. 10: DIS L3201TS4-316	SCHA	RGE VALVE ANY DIGIT
ITEM NO. 10: DI	SCHA	RGE VALVE ANY DIGIT
ITEM NO. 10: DIS L3201TS4-316 ITEM NO. 11: BL NO BLEED VALVE	1 EED	RGE VALVE ANY DIGIT VALVE
ITEM NO. 10: DIS L3201TS4-316 ITEM NO. 11: BL NO BLEED VALVE	1 EED	RGE VALVE ANY DIGIT
ITEM NO. 10: DIS L3201TS4-316 ITEM NO. 11: BL NO BLEED VALVE ITEM NO. 12: FO J40095	SCHA 1 EED OOT V	ANY DIGIT VALVE ANY DIGIT VALVE/STRAINER ANY DIGIT
ITEM NO. 10: DIS L3201TS4-316 ITEM NO. 11: BL NO BLEED VALVE ITEM NO. 12: FC	SCHA 1 EED OOT V	ANY DIGIT VALVE ANY DIGIT VALVE/STRAINER ANY DIGIT
ITEM NO. 10: DIS L3201TS4-316 ITEM NO. 11: BL NO BLEED VALVE ITEM NO. 12: FO J40095 ITEM NO. 13: IN. J61025	SCHA 1 EED OOT W 1 JECT	ANY DIGIT VALVE ANY DIGIT ALVE/STRAINER ANY DIGIT ION VALVE ANY DIGIT
ITEM NO. 10: DIS L3201TS4-316 ITEM NO. 11: BL NO BLEED VALVE ITEM NO. 12: FC J40095 ITEM NO. 13: IN.	SCHA 1 EED OOT W 1 JECT	ANY DIGIT VALVE ANY DIGIT VALVE/STRAINER ANY DIGIT ION VALVE ANY DIGIT SS
ITEM NO. 10: DIS L3201TS4-316 ITEM NO. 11: BL NO BLEED VALVE ITEM NO. 12: FC J40095 ITEM NO. 13: IN. J61025	SCHA 1 EED OOT W 1 JECT	ANY DIGIT VALVE ANY DIGIT ALVE/STRAINER ANY DIGIT ION VALVE ANY DIGIT S E+ SERIES AND E SERIES PUMPS WITH FUSE HOLDER
ITEM NO. 10: DIS L3201TS4-316 ITEM NO. 11: BL NO BLEED VALVE ITEM NO. 12: FO J40095 ITEM NO. 13: IN. J61025 REPLACEMENT	1 DOT W	ANY DIGIT VALVE ANY DIGIT ALVE/STRAINER ANY DIGIT ION VALVE ANY DIGIT S E+ SERIES AND E SERIES PUMPS
ITEM NO. 10: DIS L3201TS4-316 ITEM NO. 11: BL NO BLEED VALVE ITEM NO. 12: FO J40095 ITEM NO. 13: IN. J61025 REPLACEMENT L9707300-000	SCHA 1 EED OOT V 1 JECT 1 FUSE	ANY DIGIT VALVE ANY DIGIT ALVE/STRAINER ANY DIGIT ION VALVE ANY DIGIT S E+ SERIES AND E SERIES PUMPS WITH FUSE HOLDER A+, C, C+ AND E SERIES PUMPS

There is a KOPkit (rebuild kit) available for your pump that includes items 1, 2, 5, 7, 8, 9, 10 and a bleed valve o-ring

The part number for the KOPkit can be found on your pump data label or you can determine the KOPkit part number from your pump model number by using the fourth, seventh, eigth, ninth and tenth positions for the model string

EXAMPLE:

Model	L	Р	Н	7	S	Α	-	Α	Т	S	4	-	Χ	Χ	Χ]
KOPkit Number				7				Α	Т	S	4					= K4ATS

ATSC WET END PARTS

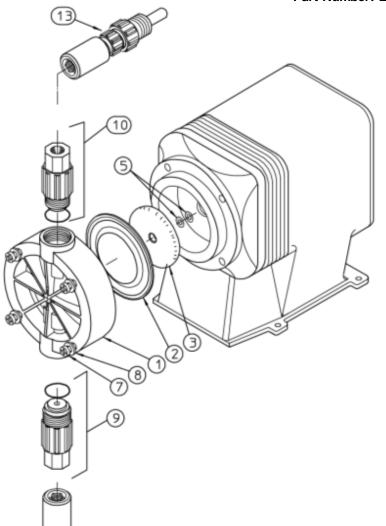
The following part numbers are the pump models with liquid end code ATSC in the model EXAMPLE: LPH8SA-ATSC-XXX

> Use the fourth digit in the model number from your pump to identify the part numbers below

EXAMPLE MODEL:

Position	1	2	3	4	5	6	-	7	8	9	10	-	11	12	13
Model:	L	Р	Н	8	S	Α	-	Α	Т	S	С	-	Х	Χ	Χ

For example the pump head (ITEM #1) for this pump would be: Part Number: L0200800-316



PART NUMBER	QT	OUR OF THE MODEL NUMBER
ITEM NO. 1: PUI	MP F	HEAD (PVD)
L0200800-316	1	8
ITEM NO. 2: DIA	PHR	RAGM
L0301600-THY	1	8
ITEM NO. 3: DEI	FLE	CTION PLATE
NONE		8
ITEM NO. 5: SHI	M (0)-2 REQUIRED)
L9901200-BRS	0-2	ANY DIGIT
ITEM NO. 7 & 8:	PUI	MP HEAD SCREWS AND
WASHERS KIT (CON	TAINS BOLTS AND WASHERS)
L3900600-000	1	8
ITEM NO. 9: SU	CTIC	ON VALVE
L3101TSC-316	1	ANY DIGIT
ITEM NO. 10: DI	SCH	ARGE VALVE
L3201TSC-316	1	ANY DIGIT
ITEM NO. 11: BL	EE	VALVE
NO BLEED VALVE		
ITEM NO. 12: FC	ОТ	VALVE/STRAINER
J60503	1	ANY DIGIT
ITEM NO. 13: IN	JEC.	TION VALVE
J61218	1	ANY DIGIT
REPLACEMENT	FUS	SES
L9707300-000	1	E+ SERIES AND E SERIES PUMPS WITH FUSE HOLDER
L9711200-000	11	A+, C, C+ AND E SERIES PUMPS WITH PC BOARD MOUNTED FUSE
L9704700-000	1	SERIES E-DC PUMPS
L9700700-250	1	SERIES MP PUMP-CIRCUIT BREAKER

There is a KOPkit (rebuild kit) available for your pump that includes items 1, 2, 5, 7, 8, 9, 10 and a bleed valve o-ring

The part number for the KOPkit can be found on your pump data label or you can determine the KOPkit part number from your pump model number by using the fourth, seventh, eigth, ninth and tenth positions for the model string

EXAMPLE:

Model	LΡ	H 8	SA-	ΑΊ	S	С	-	Χ	Χ	Χ
KOPkit Number		8		ΑΊ	S	С				

TSC

ATSG WET END PARTS

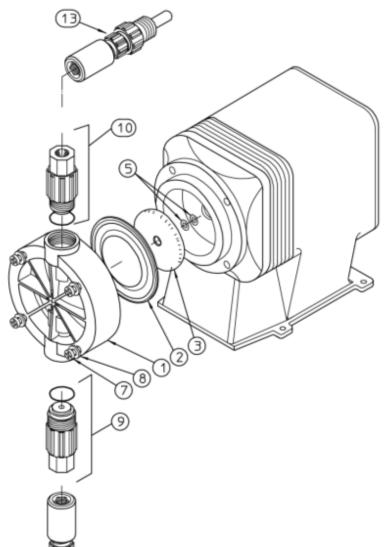
The following part numbers are the pump models with liquid end code ATSG in the model EXAMPLE: LPH7SA-ATSG-XXX

Use the fourth digit in the model number from your pump to identify the part numbers below

EXAMPLE MODEL:

Position	1	2	3	4	5	6	-	7	8	9	10	-	11	12	13
Model:	L	В	6	4	ഗ	Α	-	Α	Т	S	G	-	Х	Χ	Χ

For example the pump head (ITEM #1) for this pump would be: Part Number: L0200400-316



PART NUMBER	QTY	DIGIT IN POSITION NUMBER FOUR OF THE MODEL NUMBER
ITEM NO. 1: PUI	мр н	EAD (PVD)
L0200200-316	1	2
L0200300-316	1	3
L0200400-316	1	4
ITEM NO. 2: DIA	PHRA	AGM
L0300900-THY	1	2
L0301000-THY	1	3
L0301100-THY	1	4
ITEM NO. 3: DEI	FLEC	TION PLATE
L2100200-FPP	1	2
L2100300-FPP	1	3
L2100400-FPP	1	4
ITEM NO. 5: SHI	M (0-	2 REQUIRED)
L9901200-BRS	0-2	ANY DIGIT
ITEM NO. 7 & 8:	PUM	P HEAD SCREWS AND
WASHERS KIT (CONT	AINS BOLTS AND WASHERS)
L3900201-000	1	2
L3900500-000	1	3 OR 4
ITEM NO. 9: SU	CTIO	N VALVE
L3101TSG-316	1	ANY DIGIT
ITEM NO. 10: DI	SCHA	ARGE VALVE
L3201TSG-316	1	ANY DIGIT
	<u> </u>	
ITEM NO. 11: BL	<u> </u>	
ITEM NO. 11: BL NO BLEED VALVE	EED	
ITEM NO. 11: BL NO BLEED VALVE ITEM NO. 12: FO	EED	VALVE
ITEM NO. 11: BL NO BLEED VALVE ITEM NO. 12: FO J40095	DOT V	VALVE /ALVE/STRAINER ANY DIGIT
L3201TSG-316 ITEM NO. 11: BL NO BLEED VALVE ITEM NO. 12: FC J40095 ITEM NO. 13: IN J61025	DOT V	VALVE /ALVE/STRAINER ANY DIGIT
ITEM NO. 11: BI NO BLEED VALVE ITEM NO. 12: FC J40095 ITEM NO. 13: IN J61025	DOT V	VALVE VALVE/STRAINER ANY DIGIT ION VALVE ANY DIGIT
ITEM NO. 11: BI NO BLEED VALVE ITEM NO. 12: FC J40095 ITEM NO. 13: IN J61025 REPLACEMENT	DOT V	VALVE VALVE/STRAINER ANY DIGIT ION VALVE ANY DIGIT
ITEM NO. 11: BI NO BLEED VALVE ITEM NO. 12: FC J40095 ITEM NO. 13: IN	DOT V	VALVE /ALVE/STRAINER ANY DIGIT ION VALVE ANY DIGIT ES E+ SERIES AND E SERIES PUMPS
ITEM NO. 11: BI NO BLEED VALVE ITEM NO. 12: FC J40095 ITEM NO. 13: IN J61025 REPLACEMENT L9707300-000	DOT \\ 1 JECT 1 FUSE	VALVE /ALVE/STRAINER ANY DIGIT ION VALVE ANY DIGIT ES E+ SERIES AND E SERIES PUMPS WITH FUSE HOLDER A+, C, C+ AND E SERIES PUMPS

There is a KOPkit (rebuild kit) available for your pump that includes items 1, 2, 5, 7, 8, 9, 10 and a bleed valve o-ring

The part number for the KOPkit can be found on your pump data label or you can determine the KOPkit part number from your pump model number by using the fourth, seventh, eigth, ninth and tenth positions for the model string **EXAMPLE**:

Model	L	В	6	4	S	Α	-	Α	Т	S	G	-	Χ	Χ	Χ	
KOPkit Number				4				Α	Т	S	G					= K4ATSG

ATT4 WET END PARTS

The following part numbers are the pump models with liquid end code ATT4 in the model EXAMPLE: LPH5MA-ATT4-XXX

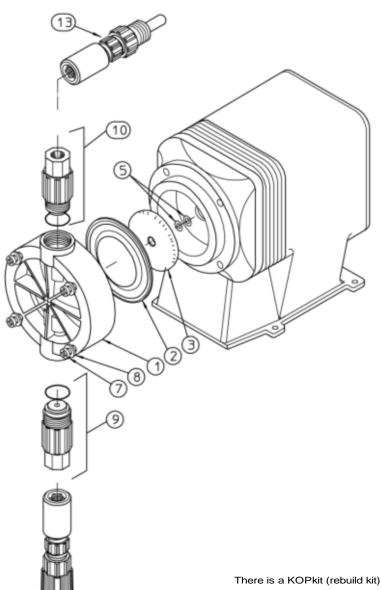
Use the fourth digit in the model number from your pump to identify the part numbers below

EXAMPLE MODEL:

Position	1	2	3	4	5	6	-	7	8	9	10	-	11	12	13
Model:	L	Р	Н	5	М	Α	-	Α	Т	Т	4	-	Х	X	Χ

For example the pump head (ITEM #1) for this pump would be:

Part Number: L0200500-316



PART NUMBER	RQTY	DIGIT IN POSITION NUMBER FOUR OF THE MODEL NUMBER
ITEM NO. 1: PI	ЈМР Н І	I.
L0200400-316	1	4
L0200500-316	1	5
L0200600-316	1	6
L0200700-316	1	7
ITEM NO. 2: D	APHRA	AGM
L0301100-THY	1	4
L0301200-THY	1	5
L0301300-THY	1	6
L0301400-THY	1	7
ITEM NO. 3: D	EFLEC.	TION PLATE
L2100400-FPP	1	4
L2100500-FPP	1	5
L2100600-FPP	1	6
L2100700-FPP	1	7
ITEM NO. 5: SI	HIM (0-2	REQUIRED)
L9901200-BRS	0-2	ANY DIGIT
		P HEAD SCREWS AND WASHERS
KIT (CONTAINS	BOLT	S AND WASHERS)
L3900500-000	1	4
L3900400-000	1	5 OR 6
L3900301-000	1	7
ITEM NO. 9: SI	UCTION	N VALVE
L3101TT4-316	1	ANY DIGIT
ITEM NO. 10: [DISCHA	RGE VALVE
L3201TT4-316	1	ANY DIGIT
ITEM NO. 11: E	BLEED	VALVE
NO BLEED VALV	E	
ITEM NO. 12: F	OOT V	ALVE/STRAINER
J40095	1	ANY DIGIT
ITEM NO. 13: I	NJECT	ION VALVE
J61095	1	ANY DIGIT
REPLACEMEN	T FUSE	S
L9707300-000	1	E+ SERIES AND E SERIES PUMPS
		WITH FUSE HOLDER A+, C, C+ AND E SERIES PUMPS
L9711200-000	1	WITH PC BOARD MOUNTED FUSE
207 1 1200 000		INTITIE C BOARD MOUNTED I USE
L9704700-000	1	SERIES E-DC PUMPS

There is a KOPkit (rebuild kit) available for your pump that includes items 1, 2, 5, 7, 8, 9, 10 and a bleed valve o-ring

The part number for the KOPkit can be found on your pump data label or you can determine the KOPkit part number from your pump model number by using the fourth, seventh, eigth, ninth and tenth positions for the model string

EXAMPLE:															
Model	L	Р	H 5	M	Α	-	Α	Т	Т	4	-	Х	Χ	Х	
KOPkit Number			5	;			Α	Т	Т	4					

= K5ATT4

AVT4 WET END PARTS

The following part numbers are the pump models with liquid end code AVT4 in the model EXAMPLE: LPH4MB-AVT4-XXX

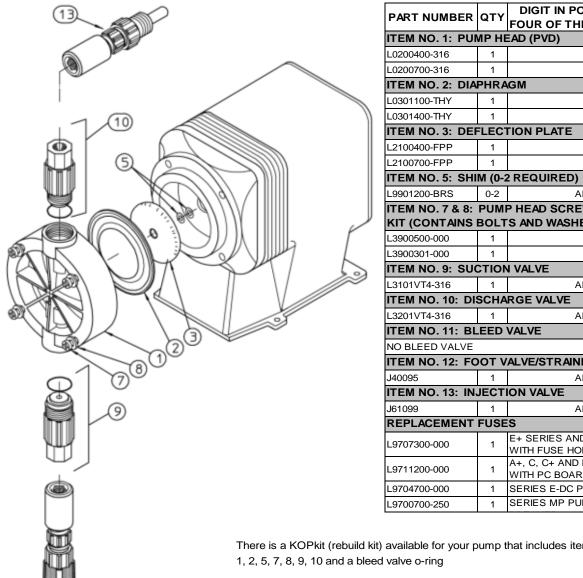
> Use the fourth digit in the model number from your pump to identify the part numbers below

EXAMPLE MODEL:

Position	1	2	3	4	5	6	-	7	8	9	10	-	11	12	13
Model:	L	Р	Н	4	Μ	Α	-	Α	٧	Т	4	-	Χ	Χ	Χ

For example the pump head (ITEM #1) for this pump would be:

Part Number: L0200400-316



PART NUMBER	QTY	DIGIT IN POSITION NUMBER FOUR OF THE MODEL NUMBER
ITEM NO. 1: PUI	МР Н	EAD (PVD)
L0200400-316	1	4
L0200700-316	1	7
ITEM NO. 2: DIA	PHRA	AGM
L0301100-THY	1	4
L0301400-THY	1	7
ITEM NO. 3: DE	FLEC	TION PLATE
L2100400-FPP	1	4
L2100700-FPP	1	7
ITEM NO. 5: SH	M (0-2	2 REQUIRED)
L9901200-BRS	0-2	ANY DIGIT
ITEM NO. 7 & 8:	PUM	P HEAD SCREWS AND WASHERS
KIT (CONTAINS	BOLT	S AND WASHERS)
L3900500-000	1	4
L3900301-000	1	7
ITEM NO. 9: SU	CTION	N VALVE
L3101VT4-316	1	ANY DIGIT
ITEM NO. 10: DI	SCHA	RGE VALVE
L3201VT4-316	1	ANY DIGIT
ITEM NO. 11: BL	EED	VALVE
NO BLEED VALVE		
ITEM NO. 12: FO	OT V	ALVE/STRAINER
J40095	1	ANY DIGIT
ITEM NO. 13: IN	JECT	ION VALVE
J61099	1	ANY DIGIT
REPLACEMENT	FUSE	:S
L9707300-000	1	E+ SERIES AND E SERIES PUMPS WITH FUSE HOLDER
L9711200-000	1	A+, C, C+ AND E SERIES PUMPS WITH PC BOARD MOUNTED FUSE
L9704700-000	1	SERIES E-DC PUMPS
L9700700-250	1	SERIES MP PUMP-CIRCUIT

There is a KOPkit (rebuild kit) available for your pump that includes items

The part number for the KOPkit can be found on your pump data label or you can determine the KOPkit part number from your pump model number by using the fourth, seventh, eigth, ninth and tenth positions for the model string

EXAMPLE:

Model	LPH4MB-	A V T 4	- X X X
KOPkit Number	4	A V T 4	

KHT3 WET END PARTS

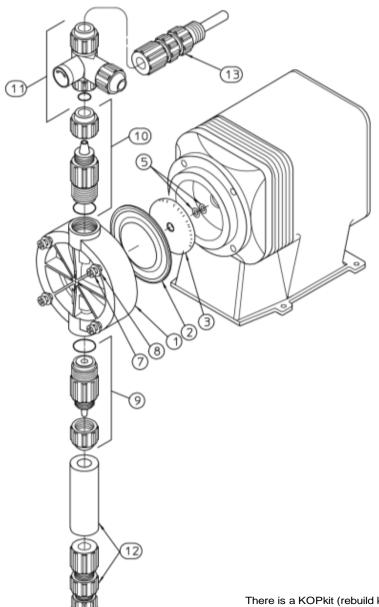
The following part numbers are the pump models with liquid end code KHT3 in the model EXAMPLE: LPG5MA-KHT3-XXX

Use the fourth digit in the model number from your pump to identify the part numbers below

EXAMPLE MODEL:

Position	1	2	3	4	5	6	-	7	8	9	10	-	11	12	13
Model:	L	Р	G	5	М	Α	-	Κ	Н	Т	3	-	Χ	Χ	Χ

For example the pump head (ITEM #1) for this pump would be: Part Number: L0200500-PVD



PART NUMBER	OTV	DIGIT IN POSITION NUMBER
	-	FOUR OF THE MODEL NUMBER
ITEM NO. 1: PUI	MP H	EAD (PVD)
L0200400-PVD	1	4
L0200500-PVD	1	5
L0200600-PVD	1	6
L0200700-PVD	1	7
ITEM NO. 2: DIA	PHRA	AGM
L0301100-THY	1	4
L0301200-THY	1	5
L0301300-THY	1	6
L0301400-THY	1	7
ITEM NO. 3: DEI	FLEC	TION PLATE
L2100400-FPP	1	4
L2100500-FPP	1	5
L2100600-FPP	1	6
L2100700-FPP	1	7
ITEM NO. 5: SHI	M (0-2	REQUIRED)
		ANN/ DIOIT
L9901200-BRS	0-2	ANY DIGIT
		P HEAD SCREWS AND WASHERS
ITEM NO. 7 & 8:	PUM	
ITEM NO. 7 & 8:	PUM	P HEAD SCREWS AND WASHERS
ITEM NO. 7 & 8: KIT (CONTAINS	PUMI BOLT	P HEAD SCREWS AND WASHERS 'S AND WASHERS)
ITEM NO. 7 & 8: KIT (CONTAINS L3900200-000	PUMI BOLT	P HEAD SCREWS AND WASHERS S AND WASHERS) 4 5, 6 OR 7
ITEM NO. 7 & 8: KIT (CONTAINS L3900200-000 L3900300-000	PUMI BOLT	P HEAD SCREWS AND WASHERS S AND WASHERS) 4 5, 6 OR 7
ITEM NO. 7 & 8: KIT (CONTAINS L3900200-000 L3900300-000 ITEM NO. 9: SU	PUMI BOLT 1 1 CTION	P HEAD SCREWS AND WASHERS S AND WASHERS) 4 5, 6 OR 7 N VALVE ANY DIGIT
ITEM NO. 7 & 8: KIT (CONTAINS L3900200-000 L3900300-000 ITEM NO. 9: SUO L3101HT3-PVD	PUMI BOLT 1 1 CTION	P HEAD SCREWS AND WASHERS S AND WASHERS) 4 5, 6 OR 7 N VALVE ANY DIGIT
ITEM NO. 7 & 8: KIT (CONTAINS L3900200-000 L3900300-000 ITEM NO. 9: SUG L3101HT3-PVD ITEM NO. 10: DI	PUMI BOLT 1 1 CTION 1 SCHA	P HEAD SCREWS AND WASHERS S AND WASHERS) 4 5, 6 OR 7 VALVE ANY DIGIT RGE VALVE ANY DIGIT
ITEM NO. 7 & 8: KIT (CONTAINS L3900200-000 L3900300-000 ITEM NO. 9: SUC L3101HT3-PVD ITEM NO. 10: DI L3201HT3-PVD	PUMI BOLT 1 1 CTION 1 SCHA	P HEAD SCREWS AND WASHERS S AND WASHERS) 4 5, 6 OR 7 VALVE ANY DIGIT RGE VALVE ANY DIGIT
ITEM NO. 7 & 8: KIT (CONTAINS L3900200-000 L3900300-000 ITEM NO. 9: SUG L3101HT3-PVD ITEM NO. 10: DI L3201HT3-PVD ITEM NO. 11: BL L3300H03-PVD	PUMIBOLT 1 1 CTION 1 SCHA 1 -EED 1	P HEAD SCREWS AND WASHERS S AND WASHERS) 4 5, 6 OR 7 VALVE ANY DIGIT RGE VALVE ANY DIGIT VALVE
ITEM NO. 7 & 8: KIT (CONTAINS L3900200-000 L3900300-000 ITEM NO. 9: SUG L3101HT3-PVD ITEM NO. 10: DI L3201HT3-PVD ITEM NO. 11: BL L3300H03-PVD	PUMIBOLT 1 1 CTION 1 SCHA 1 -EED 1	P HEAD SCREWS AND WASHERS S AND WASHERS) 4 5, 6 OR 7 VALVE ANY DIGIT RGE VALVE ANY DIGIT VALVE ANY DIGIT VALVE ANY DIGIT
ITEM NO. 7 & 8: KIT (CONTAINS L3900200-000 L3900300-000 ITEM NO. 9: SUG L3101HT3-PVD ITEM NO. 10: DI L3201HT3-PVD ITEM NO. 11: BL L3300H03-PVD ITEM NO. 12: FG	PUMI BOLT 1 1 CTION 1 SCHA 1 -EED 1	P HEAD SCREWS AND WASHERS S AND WASHERS) 4 5, 6 OR 7 N VALVE ANY DIGIT RGE VALVE ANY DIGIT VALVE ANY DIGIT ALVE/STRAINER ANY DIGIT
ITEM NO. 7 & 8: KIT (CONTAINS L3900200-000 L3900300-000 ITEM NO. 9: SUG L3101HT3-PVD ITEM NO. 10: DI L3201HT3-PVD ITEM NO. 11: BL L3300H03-PVD ITEM NO. 12: FO J60732	PUMI BOLT 1 1 CTION 1 SCHA 1 -EED 1	P HEAD SCREWS AND WASHERS S AND WASHERS) 4 5, 6 OR 7 N VALVE ANY DIGIT RGE VALVE ANY DIGIT VALVE ANY DIGIT ALVE/STRAINER ANY DIGIT
ITEM NO. 7 & 8: KIT (CONTAINS L3900200-000 L3900300-000 ITEM NO. 9: SUG L3101HT3-PVD ITEM NO. 10: DI L3201HT3-PVD ITEM NO. 11: BL L3300H03-PVD ITEM NO. 12: FC J60732 ITEM NO. 13: IN	PUMI BOLT 1 1 CTION 1 SCHA 1 -EED 1 DOT V 1 JECT	P HEAD SCREWS AND WASHERS S AND WASHERS) 4 5, 6 OR 7 N VALVE ANY DIGIT RGE VALVE ANY DIGIT VALVE ANY DIGIT ALVE/STRAINER ANY DIGIT ION VALVE ANY DIGIT
ITEM NO. 7 & 8: KIT (CONTAINS L3900200-000 L3900300-000 ITEM NO. 9: SUG L3101HT3-PVD ITEM NO. 10: DI L3201HT3-PVD ITEM NO. 11: BL L3300H03-PVD ITEM NO. 12: FC J60732 ITEM NO. 13: IN J61082	PUMI BOLT 1 1 CTION 1 SCHA 1 -EED 1 DOT V 1 JECT	P HEAD SCREWS AND WASHERS S AND WASHERS) 4 5, 6 OR 7 N VALVE ANY DIGIT RGE VALVE ANY DIGIT VALVE ANY DIGIT ALVE/STRAINER ANY DIGIT ION VALVE ANY DIGIT
ITEM NO. 7 & 8: KIT (CONTAINS L3900200-000 L3900300-000 ITEM NO. 9: SUG L3101HT3-PVD ITEM NO. 10: DI L3201HT3-PVD ITEM NO. 11: BL L3300H03-PVD ITEM NO. 12: FC J60732 ITEM NO. 13: IN J61082 REPLACEMENT	PUMI BOLT 1 1 CTION 1 SCHA 1 -EED 1 DOT V 1 JECT 1	P HEAD SCREWS AND WASHERS S AND WASHERS) 4 5, 6 OR 7 N VALVE ANY DIGIT RGE VALVE ANY DIGIT VALVE ANY DIGIT ALVE/STRAINER ANY DIGIT ION VALVE ANY DIGIT ES E+ SERIES AND E SERIES PUMPS
ITEM NO. 7 & 8: KIT (CONTAINS L3900200-000 L3900300-000 ITEM NO. 9: SUC L3101HT3-PVD ITEM NO. 10: DI L3201HT3-PVD ITEM NO. 11: BL L3300H03-PVD ITEM NO. 12: FC J60732 ITEM NO. 13: IN J61082 REPLACEMENT L9707300-000	PUMI BOLT 1 1 1 SCHA 1 LEED 1 DOT V 1 JECT 1 FUSE 1	P HEAD SCREWS AND WASHERS S AND WASHERS) 4 5, 6 OR 7 VALVE ANY DIGIT VALVE ANY DIGIT VALVE ANY DIGIT VALVE ANY DIGIT VALVE/STRAINER ANY DIGIT ON VALVE ANY DIGIT S E+ SERIES AND E SERIES PUMPS WITH FUSE HOLDER A+, C, C+ AND E SERIES PUMPS

There is a KOPkit (rebuild kit) available for your pump that includes items 1, 2, 5, 7, 8, 9, 10 and a bleed valve o-ring

The part number for the KOPkit can be found on your pump data label or you can determine the KOPkit part number from your pump model number by using the fourth, seventh, eigth, ninth and tenth positions for the model string

EXAMPLE:

Model	LI	P G	5	МА	-	K	ΗТ	3	-	Χ	Χ	Χ	
KOPkit Number			G			K	ΗΤ	3					= K5KHT3

KTC1 WET END PARTS

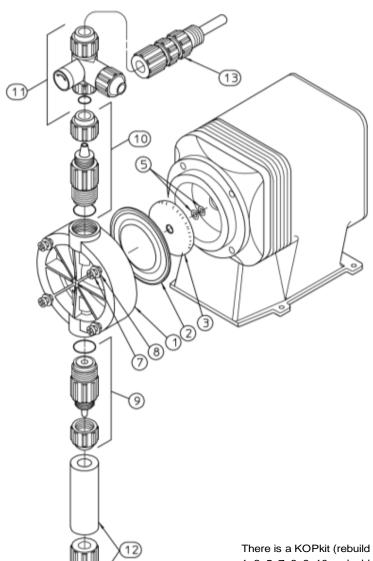
The following part numbers are the pump models with liquid end code KTC1 in the model EXAMPLE: LB64SA-KTC1-XXX

Use the fourth digit in the model number from your pump to identify the part numbers below

EXAMPLE MODEL:

Position	1	2	3	4	5	6	-	7	8	9	10	-	11	12	13
Model:	L	В	6	4	S	Α	-	Κ	Т	С	1	-	Χ	Χ	Χ

For example the pump head (ITEM #1) for this pump would be: Part Number: L0200400-PVD



PART NUMBER	QTY	DIGIT IN POSITION NUMBER
ITEM NO. 1: PUI	ИРЫ	FOUR OF THE MODEL NUMBER
L0200900-PVD	1	2
L0200300-PVD	1	3
L0200300-PVD	1	4
ITEM NO. 2: DIA		'
L0300900-THY	1	2
L0301000-THY	1	3
L0301100-THY	1	4
ITEM NO. 3: DEI		•
L2100200-FPP	1	2
L2100300-FPP	1	3
L2100400-FPP	1	4
ITEM NO. 5: SHI	M (0-2	2 REQUIRED)
L9901200-BRS	0-2	ANY DIGIT
		P HEAD SCREWS AND WASHERS S AND WASHERS)
L3900200-000	1	2, 3 OR 4
ITEM NO. 9: SU	CTION	VALVE
L3101TC1-PVD	1	ANY DIGIT
ITEM NO. 10: DI	SCHA	RGE VALVE
L3201TC1-PVD	1	ANY DIGIT
ITEM NO. 11: BL	EED	VALVE
L3300T01-PVD	1	ANY DIGIT
ITEM NO. 12: FC	OT V	ALVE/STRAINER
J60716	1	ANY DIGIT
ITEM NO. 13: IN	JECT	ION VALVE
J61020	1	ANY DIGIT
REPLACEMENT	FUSE	S
L9707300-000	1	E+ SERIES AND E SERIES PUMPS WITH FUSE HOLDER
L9711200-000	1	A+, C, C+ AND E SERIES PUMPS WITH PC BOARD MOUNTED FUSE
237 1 1200 000		
L9704700-000	1	SERIES E-DC PUMPS

There is a KOPkit (rebuild kit) available for your pump that includes items 1, 2, 5, 7, 8, 9, 10 and a bleed valve o-ring

The part number for the KOPkit can be found on your pump data label or you can determine the KOPkit part number from your pump model number by using the fourth, seventh, eigth, ninth and tenth positions for the model string

EXAMPLE:																
Model	L	В	6	4	S	Α	-	K	Т	С	1	-	Χ	Χ	Χ	
KOPkit Number				4				Κ	Т	С	1					=

= K4KTC1

KTC2 WET END PARTS

The following part numbers are the pump models with liquid end code KTC2 in the model EXAMPLE: LB64SA-KTC2-XXX

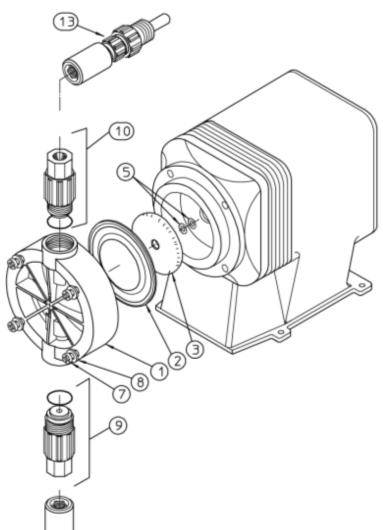
Use the fourth digit in the model number from your pump to identify the part numbers below

EXAMPLE MODEL:

Position	1	2	3	4	5	6	-	7	8	9	10	-	11	12	13
Model:	L	В	6	4	ഗ	Α	-	K	Т	С	2	-	Χ	Χ	Χ

For example the pump head (ITEM #1) for this pump would be:

Part Number: L0200400-PVD



PART NUMBER	QTY	DIGIT IN POSITION NUMBER FOUR OF THE MODEL NUMBER
ITEM NO. 1: PUI	MP HE	l .
L0200900-PVD	1	2
L0200300-PVD	1	3
L0200400-PVD	1	4
ITEM NO. 2: DIA	PHRA	GM
L0300900-THY	1	2
L0301000-THY	1	3
L0301100-THY	1	4
ITEM NO. 3: DEI	FLEC	TION PLATE
L2100200-FPP	1	2
L2100300-FPP	1	3
L2100400-FPP	1	4
ITEM NO. 5: SHI	M (0-2	2 REQUIRED)
L9901200-BRS	0-2	ANY DIGIT
		P HEAD SCREWS AND WASHERS S AND WASHERS)
L3900200-000	1	2, 3 OR 4
ITEM NO. 9: SU	CTION	VALVE
L3101TC2-PVD	1	ANY DIGIT
ITEM NO. 10: DI	SCHA	RGE VALVE
L3201TC2-PVD	1	ANY DIGIT
ITEM NO. 11: BL	EED	VALVE
NO BLEED VALVE		
ITEM NO. 12: FC	OT V	ALVE/STRAINER
J60700		
	1	ANY DIGIT
ITEM NO. 13: IN		
ITEM NO. 13: IN	JECT	ON VALVE ANY DIGIT
ITEM NO. 13: IN. J61015	JECT	ANY DIGIT S E+ SERIES AND E SERIES PUMPS WITH FUSE HOLDER
J61015 REPLACEMENT	JECT 1 FUSE	ANY DIGIT S E+ SERIES AND E SERIES PUMPS
J61015 REPLACEMENT L9707300-000	JECT 1 FUSE	ANY DIGIT S E+ SERIES AND E SERIES PUMPS WITH FUSE HOLDER A+, C, C+ AND E SERIES PUMPS

There is a KOPkit (rebuild kit) available for your pump that includes items 1, 2, 5, 7, 8, 9, 10 and a bleed valve o-ring

The part number for the KOPkit can be found on your pump data label or you can determine the KOPkit part number from your pump model number by using the fourth, seventh, eigth, ninth and tenth positions for the model string

EXAMPLE:

Model	L	В	6	4	S	Α	-	K	Т	С	2	-	Χ	Χ	Χ	
KOPkit Number				4				K	Т	С	2					= K4KTC2

KTC3 WET END PARTS

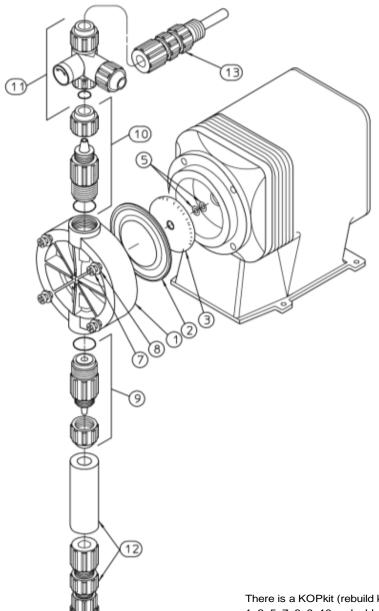
The following part numbers are the pump models with liquid end code KTC3 in the model EXAMPLE: LPH7SA-KTC3-XXX

Use the fourth digit in the model number from your pump to identify the part numbers below

EXAMPLE MODEL:

Position	1	2	3	4	5	6	-	7	8	9	10	-	11	12	13
Model:	L	Р	Н	7	ഗ	Α	-	Κ	Т	С	3	-	Χ	Χ	Χ

For example the pump head (ITEM #1) for this pump would be: Part Number: L0200700-PVD



PART NUMBER	QTY	DIGIT IN POSITION NUMBER FOUR OF THE MODEL NUMBER
ITEM NO. 1: PUI	ИР НІ	
L0200400-PVD	1	4
L0200500-PVD	1	5
L0200600-PVD	1	6
L0200700-PVD	1	7
ITEM NO. 2: DIA	PHRA	AGM
L0301100-THY	1	4
L0301200-THY	1	5
L0301300-THY	1	6
L0301400-THY	1	7
ITEM NO. 3: DEI	LEC	TION PLATE
L2100400-FPP	1	4
L2100500-FPP	1	5
L2100600-FPP	1	6
L2100700-FPP	1	7
ITEM NO. 5: SHI	M (0-2	2 REQUIRED)
L9901200-BRS	0-2	ANY DIGIT
		P HEAD SCREWS AND WASHERS 'S AND WASHERS)
L3900200-000	1	4
L3900300-000	1	5, 6 OR 7
ITEM NO. 9: SU	CTION	N VALVE
L3101TC3-PVD	1	ANY DIGIT
ITEM NO. 10: DI	SCHA	RGE VALVE
L3201TC3-PVD	1	ANY DIGIT
ITEM NO. 11: BL	EED	VALVE
L3300T03-PVD	1	ANY DIGIT
ITEM NO. 12: FC	OT V	ALVE/STRAINER
J60728	1	ANY DIGIT
ITEM NO. 13: IN	JECT	ION VALVE
J61021	1	ANY DIGIT
REPLACEMENT	FUSE	ES .
L9707300-000	1	E+ SERIES AND E SERIES PUMPS WITH FUSE HOLDER
L9711200-000	1	A+, C, C+ AND E SERIES PUMPS WITH PC BOARD MOUNTED FUSE
L9704700-000	1	SERIES E-DC PUMPS
L9700700-250	1	SERIES MP PUMP-CIRCUIT

There is a KOPkit (rebuild kit) available for your pump that includes items 1, 2, 5, 7, 8, 9, 10 and a bleed valve o-ring

The part number for the KOPkit can be found on your pump data label or you can determine the KOPkit part number from your pump model number by using the fourth, seventh, eigth, ninth and tenth positions for the model string

EXAMPLE:

Model	LΡ	H 7	S A	-	K	Т	С	3	-	Χ	Χ	Χ
KOPkit Number		7			K	Т	С	3				

KTC4 WET END PARTS

The following part numbers are the pump models with liquid end code KTC4 in the model EXAMPLE: LPH7SA-KTC4-XXX

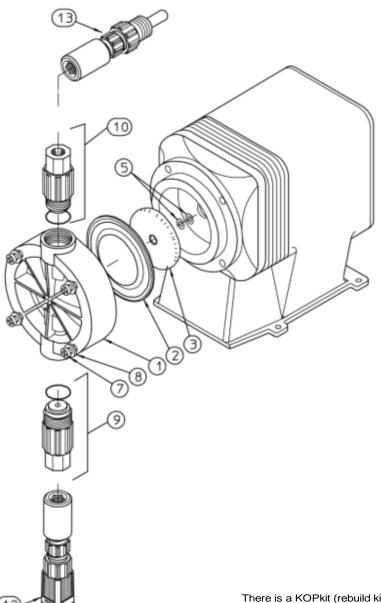
> Use the fourth digit in the model number from your pump to identify the part numbers below

EXAMPLE MODEL:

Position	1	2	3	4	5	6	-	7	8	9	10	-	11	12	13
Model:	L	Р	Н	7	ഗ	Α	-	K	Т	С	4	-	Χ	Χ	Х

For example the pump head (ITEM #1) for this pump would be:

Part Number: L0200700-PVD



PART NUMBER	QTY	DIGIT IN POSITION NUMBER FOUR OF THE MODEL NUMBER
ITEM NO. 1: PUI	MP HE	EAD (PVD)
L0200400-PVD	1	4
L0200500-PVD	1	5
L0200600-PVD	1	6
L0200700-PVD	1	7
ITEM NO. 2: DIA	PHRA	AGM
L0301100-THY	1	4
L0301200-THY	1	5
L0301300-THY	1	6
L0301400-THY	1	7
ITEM NO. 3: DEI	FLEC ⁻	TION PLATE
L2100400-FPP	1	4
L2100500-FPP	1	5
L2100600-FPP	1	6
L2100700-FPP	1	7
ITEM NO. 5: SHI	M (0-2	REQUIRED)
L9901200-BRS	0-2	ANY DIGIT
	_	ANY DIGIT P HEAD SCREWS AND WASHERS
ITEM NO. 7 & 8:	PUM	
ITEM NO. 7 & 8: KIT (CONTAINS	PUM	P HEAD SCREWS AND WASHERS
ITEM NO. 7 & 8: KIT (CONTAINS L3900200-000	PUMI BOLT	P HEAD SCREWS AND WASHERS S AND WASHERS)
ITEM NO. 7 & 8: KIT (CONTAINS L3900200-000 L3900300-000	PUMI BOLT	P HEAD SCREWS AND WASHERS 'S AND WASHERS) 2, 3 OR 4 5, 6 OR 7
ITEM NO. 7 & 8: KIT (CONTAINS L3900200-000 L3900300-000 ITEM NO. 9: SU	PUMI BOLT	P HEAD SCREWS AND WASHERS 'S AND WASHERS) 2, 3 OR 4 5, 6 OR 7
ITEM NO. 7 & 8: KIT (CONTAINS L3900200-000 L3900300-000 ITEM NO. 9: SUO L3101TC4-PVD	PUMI BOLT 1 1 CTION	P HEAD SCREWS AND WASHERS S AND WASHERS) 2, 3 OR 4 5, 6 OR 7 N VALVE ANY DIGIT
ITEM NO. 7 & 8: KIT (CONTAINS L3900200-000 L3900300-000 ITEM NO. 9: SU L3101TC4-PVD ITEM NO. 10: DI	PUMI BOLT 1 1 CTION	P HEAD SCREWS AND WASHERS S AND WASHERS) 2, 3 OR 4 5, 6 OR 7 N VALVE ANY DIGIT
ITEM NO. 7 & 8: KIT (CONTAINS L3900200-000 L3900300-000 ITEM NO. 9: SUC L3101TC4-PVD ITEM NO. 10: DI L3201TC4-PVD	PUMI BOLT 1 1 CTION 1 SCHA	P HEAD SCREWS AND WASHERS 'S AND WASHERS) 2, 3 OR 4 5, 6 OR 7 VALVE ANY DIGIT RGE VALVE ANY DIGIT
KIT (CONTAINS L3900200-000 L3900300-000 ITEM NO. 9: SUC L3101TC4-PVD ITEM NO. 10: DI	PUMI BOLT 1 1 CTION 1 SCHA	P HEAD SCREWS AND WASHERS 'S AND WASHERS) 2, 3 OR 4 5, 6 OR 7 VALVE ANY DIGIT RGE VALVE ANY DIGIT
ITEM NO. 7 & 8: KIT (CONTAINS L3900200-000 L3900300-000 ITEM NO. 9: SUG L3101TC4-PVD ITEM NO. 10: DI L3201TC4-PVD ITEM NO. 11: BL NO BLEED VALVE	PUMI BOLT 1 1 CTION 1 SCHA 1 LEED	P HEAD SCREWS AND WASHERS 'S AND WASHERS) 2, 3 OR 4 5, 6 OR 7 VALVE ANY DIGIT RGE VALVE ANY DIGIT
ITEM NO. 7 & 8: KIT (CONTAINS L3900200-000 L3900300-000 ITEM NO. 9: SUG L3101TC4-PVD ITEM NO. 10: DI L3201TC4-PVD ITEM NO. 11: BL NO BLEED VALVE	PUMI BOLT 1 1 CTION 1 SCHA 1 LEED	P HEAD SCREWS AND WASHERS 'S AND WASHERS) 2, 3 OR 4 5, 6 OR 7 I VALVE ANY DIGIT RGE VALVE ANY DIGIT VALVE
ITEM NO. 7 & 8: KIT (CONTAINS L3900200-000 L3900300-000 ITEM NO. 9: SUG L3101TC4-PVD ITEM NO. 10: DI L3201TC4-PVD ITEM NO. 11: BL NO BLEED VALVE ITEM NO. 12: FC	PUMI BOLT 1 1 CTION 1 SCHA 1 LEED	P HEAD SCREWS AND WASHERS S AND WASHERS) 2, 3 OR 4 5, 6 OR 7 VALVE ANY DIGIT RGE VALVE ANY DIGIT
ITEM NO. 7 & 8: KIT (CONTAINS L3900200-000 L3900300-000 ITEM NO. 9: SUG L3101TC4-PVD ITEM NO. 10: DI L3201TC4-PVD ITEM NO. 11: BL NO BLEED VALVE ITEM NO. 12: FC J60700 ITEM NO. 13: IN	PUMI BOLT 1 1 CTION 1 SCHA 1 LEED	P HEAD SCREWS AND WASHERS S AND WASHERS) 2, 3 OR 4 5, 6 OR 7 VALVE ANY DIGIT RGE VALVE ANY DIGIT
ITEM NO. 7 & 8: KIT (CONTAINS L3900200-000 L3900300-000 ITEM NO. 9: SUG L3101TC4-PVD ITEM NO. 10: DI L3201TC4-PVD ITEM NO. 11: BL NO BLEED VALVE ITEM NO. 12: FO J60700 ITEM NO. 13: IN	PUMI BOLT 1 1 CTION 1 SCHA 1 LEED DOT V 1 JECT	P HEAD SCREWS AND WASHERS S AND WASHERS) 2, 3 OR 4 5, 6 OR 7 N VALVE ANY DIGIT RGE VALVE ANY DIGIT VALVE ANY DIGIT VALVE ANY DIGIT VALVE ANY DIGIT ANY DIGIT
ITEM NO. 7 & 8: KIT (CONTAINS L3900200-000 L3900300-000 ITEM NO. 9: SUG L3101TC4-PVD ITEM NO. 10: DI L3201TC4-PVD ITEM NO. 11: BL NO BLEED VALVE ITEM NO. 12: FO J60700 ITEM NO. 13: IN J61015 REPLACEMENT	PUMI BOLT 1 1 CTION 1 SCHA 1 LEED DOT V 1 JECT	P HEAD SCREWS AND WASHERS S AND WASHERS) 2, 3 OR 4 5, 6 OR 7 N VALVE ANY DIGIT RGE VALVE ANY DIGIT VALVE ANY DIGIT VALVE ANY DIGIT VALVE ANY DIGIT ANY DIGIT
ITEM NO. 7 & 8: KIT (CONTAINS L3900200-000 L3900300-000 ITEM NO. 9: SUG L3101TC4-PVD ITEM NO. 10: DI L3201TC4-PVD ITEM NO. 11: BL NO BLEED VALVE ITEM NO. 12: FO J60700	PUMI BOLT 1 1 CTION 1 SCHA 1 LEED DOT V 1 JECT 1 FUSE	P HEAD SCREWS AND WASHERS S AND WASHERS) 2, 3 OR 4 5, 6 OR 7 VALVE ANY DIGIT RGE VALVE ANY DIGIT VALVE ANY DIGIT VALVE ANY DIGIT ION VALVE ANY DIGIT S E+ SERIES AND E SERIES PUMPS
ITEM NO. 7 & 8: KIT (CONTAINS L3900200-000 L3900300-000 ITEM NO. 9: SUG L3101TC4-PVD ITEM NO. 10: DI L3201TC4-PVD ITEM NO. 11: BL NO BLEED VALVE ITEM NO. 12: FO J60700 ITEM NO. 13: IN J61015 REPLACEMENT L9707300-000	PUMI BOLT 1 1 CTION 1 SCHA 1 LEED DOT V 1 JECT 1 FUSE	P HEAD SCREWS AND WASHERS S AND WASHERS) 2, 3 OR 4 5, 6 OR 7 N VALVE ANY DIGIT RGE VALVE ANY DIGIT VALVE ANY DIGIT ON VALVE ANY DIGIT S E+ SERIES AND E SERIES PUMPS WITH FUSE HOLDER A+, C, C+ AND E SERIES PUMPS

There is a KOPkit (rebuild kit) available for your pump that includes items 1, 2, 5, 7, 8, 9, 10 and a bleed valve o-ring

The part number for the KOPkit can be found on your pump data label or you can determine the KOPkit part number from your pump model number by using the fourth, seventh, eigth, ninth and tenth positions for the model string FXAMPI F.

LAMIN LL.													
Model	L	ΡН	7	S A	-	K	Т	С	4	-	Х	Χ	Χ
KOPkit Number			7			K	Т	С	4				

= K7KTC4

KTCA WET END PARTS

The following part numbers are the pump models with liquid end code KTCA in the model EXAMPLE: LPA3SA-KTCA-XXX

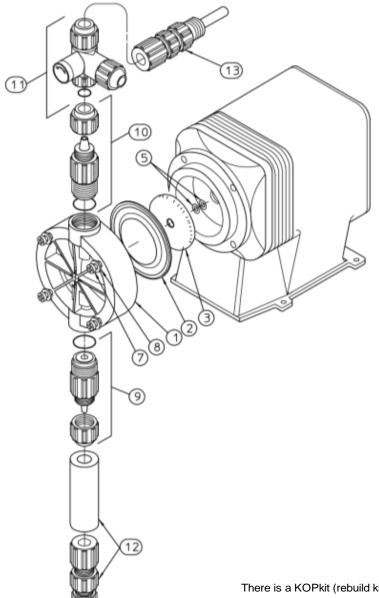
Use the fourth digit in the model number from your pump to identify the part numbers below

EXAMPLE MODEL:

Position	1	2	3	4	5	6	-	7	8	9	10	-	11	12	13
Model:	L	Р	Α	3	S	Α	-	K	Т	С	Α	-	Χ	Χ	Χ

For example the pump head (ITEM #1) for this pump would be:

Part Number: L0200300-PVD



		DICIT IN DOCITION NUMBER
PART NUMBER	QTY	DIGIT IN POSITION NUMBER FOUR OF THE MODEL NUMBER
ITEM NO. 1: PUI	MP HE	
L0200900-PVD	1	2
L0200300-PVD	1	3
L0200400-PVD	1	4
ITEM NO. 2: DIA	PHRA	AGM
L0300900-THY	1	2
L0301000-THY	1	3
L0301100-THY	1	4
ITEM NO. 3: DE	FLEC	TION PLATE
L2100200-FPP	1	2
L2100300-FPP	1	3
L2100400-FPP	1	4
ITEM NO. 5: SHI	M (0-2	REQUIRED)
L9901200-BRS	0-2	ANY DIGIT
		P HEAD SCREWS AND WASHERS
KIT (CONTAINS	BOLT	S AND WASHERS)
L3900200-000	1	2, 3,OR 4
•	1	2, 3,OR 4
L3900200-000 ITEM NO. 9: SUO L3101TCA-PVD	1 CTION 1	2, 3,OR 4 N VALVE ANY DIGIT
L3900200-000 ITEM NO. 9: SU	1 CTION 1	2, 3,OR 4 N VALVE ANY DIGIT
L3900200-000 ITEM NO. 9: SU(L3101TCA-PVD ITEM NO. 10: DIS L3201TCA-PVD	1 CTION 1 SCHA	2, 3,OR 4 N VALVE ANY DIGIT RGE VALVE ANY DIGIT
L3900200-000 ITEM NO. 9: SUC L3101TCA-PVD ITEM NO. 10: DI	1 CTION 1 SCHA	2, 3,OR 4 N VALVE ANY DIGIT RGE VALVE ANY DIGIT
L3900200-000 ITEM NO. 9: SUC L3101TCA-PVD ITEM NO. 10: DI: L3201TCA-PVD ITEM NO. 11: BL L3300T03-PVD	1 1 SCHA 1 -EED	2, 3,OR 4 I VALVE ANY DIGIT RGE VALVE ANY DIGIT VALVE ANY DIGIT
L3900200-000 ITEM NO. 9: SUC L3101TCA-PVD ITEM NO. 10: DI: L3201TCA-PVD ITEM NO. 11: BL L3300T03-PVD	1 1 SCHA 1 -EED	2, 3,OR 4 I VALVE ANY DIGIT RGE VALVE ANY DIGIT VALVE
L3900200-000 ITEM NO. 9: SUC L3101TCA-PVD ITEM NO. 10: DI: L3201TCA-PVD ITEM NO. 11: BL L3300T03-PVD ITEM NO. 12: FC J60728	1 SCHA 1 LEED 1 OOT W	2, 3,OR 4 N VALVE ANY DIGIT RGE VALVE ANY DIGIT VALVE ANY DIGIT VALVE ANY DIGIT VALVE/STRAINER ANY DIGIT
L3900200-000 ITEM NO. 9: SUC L3101TCA-PVD ITEM NO. 10: DI: L3201TCA-PVD ITEM NO. 11: BL L3300T03-PVD ITEM NO. 12: FC	1 SCHA 1 LEED 1 OOT W	2, 3,OR 4 N VALVE ANY DIGIT RGE VALVE ANY DIGIT VALVE ANY DIGIT VALVE ANY DIGIT VALVE/STRAINER ANY DIGIT
L3900200-000 ITEM NO. 9: SU(L3101TCA-PVD ITEM NO. 10: DI: L3201TCA-PVD ITEM NO. 11: BL L3300T03-PVD ITEM NO. 12: FC J60728 ITEM NO. 13: IN. J61021	1 SCHA 1 SEED 1 DOT V 1 JECT	2, 3,OR 4 N VALVE ANY DIGIT RGE VALVE ANY DIGIT VALVE ANY DIGIT 'ALVE/STRAINER ANY DIGIT ION VALVE ANY DIGIT
L3900200-000 ITEM NO. 9: SU(L3101TCA-PVD ITEM NO. 10: DI: L3201TCA-PVD ITEM NO. 11: BL L3300T03-PVD ITEM NO. 12: FC J60728 ITEM NO. 13: IN.	1 SCHA 1 SEED 1 DOT V 1 JECT	2, 3,OR 4 N VALVE ANY DIGIT RGE VALVE ANY DIGIT VALVE ANY DIGIT 'ALVE/STRAINER ANY DIGIT ION VALVE ANY DIGIT
L3900200-000 ITEM NO. 9: SU(L3101TCA-PVD ITEM NO. 10: DI: L3201TCA-PVD ITEM NO. 11: BL L3300T03-PVD ITEM NO. 12: FC J60728 ITEM NO. 13: IN. J61021	1 SCHA 1 SEED 1 DOT V 1 JECT	2, 3,OR 4 N VALVE ANY DIGIT RGE VALVE ANY DIGIT VALVE ANY DIGIT ALVE/STRAINER ANY DIGIT ION VALVE ANY DIGIT ES E+ SERIES AND E SERIES PUMPS WITH FUSE HOLDER
L3900200-000 ITEM NO. 9: SUC L3101TCA-PVD ITEM NO. 10: DI: L3201TCA-PVD ITEM NO. 11: BL L3300T03-PVD ITEM NO. 12: FC J60728 ITEM NO. 13: IN J61021 REPLACEMENT	1 SCHA 1 EED 1 OOT V 1 FUSE	2, 3,OR 4 N VALVE ANY DIGIT RGE VALVE ANY DIGIT VALVE ANY DIGIT ALVE/STRAINER ANY DIGIT ION VALVE ANY DIGIT SS E+ SERIES AND E SERIES PUMPS
L3900200-000 ITEM NO. 9: SUC L3101TCA-PVD ITEM NO. 10: DI: L3201TCA-PVD ITEM NO. 11: BL L3300T03-PVD ITEM NO. 12: FC J60728 ITEM NO. 13: IN J61021 REPLACEMENT L9707300-000	1 SCHA 1 -EED 1 DOT V 1 JECT 1 FUSE	2, 3,OR 4 N VALVE ANY DIGIT RGE VALVE ANY DIGIT VALVE ANY DIGIT VALVE/STRAINER ANY DIGIT ION VALVE ANY DIGIT ES E+ SERIES AND E SERIES PUMPS WITH FUSE HOLDER A+, C, C+ AND E SERIES PUMPS

There is a KOPkit (rebuild kit) available for your pump that includes items 1, 2, 5, 7, 8, 9, 10 and a bleed valve o-ring

The part number for the KOPkit can be found on your pump data label or you can determine the KOPkit part number from your pump model number by using the fourth, seventh, eigth, ninth and tenth positions for the model string

EXAMPLE:

Model	L	Р	Α	3	S	Α	-	K	Τ	С	Α	-	Χ	Χ	Χ	
KOPkit Number				3				K	Т	С	Α					= K

KTCH WET END PARTS

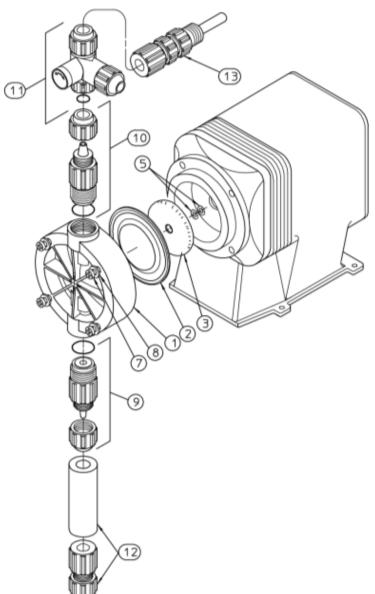
The following part numbers are the pump models with liquid end code KTCH in the model EXAMPLE: LPH7SA-KTCH-XXX

Use the fourth digit in the model number from your pump to identify the part numbers below

EXAMPLE MODEL:

Position	1	2	3	4	5	6	-	7	8	9	10	-	11	12	13
Model:	L	Р	Н	7	S	Α	-	Κ	Т	С	Н	-	Х	Χ	Χ

For example the pump head (ITEM #1) for this pump would be: Part Number: L0200700-PVD



	1	T
PART NUMBER	QTY	DIGIT IN POSITION NUMBER FOUR OF THE MODEL NUMBER
ITEM NO. 1: PUI	МРНІ	FAD (PVD)
L0200400-PVD	1	4
L0200500-PVD	1	5
L0200600-PVD	1	6
L0200700-PVD	1	7
ITEM NO. 2: DIA		•
L0301100-THY	1	4
L0301100-1H1	1	5
L0301200-THY	1	
	1	6
L0301400-THY ITEM NO. 3: DE		7
	_	
L2100400-FPP	1	4
L2100500-FPP	1	5
L2100600-FPP	1	6
L2100700-FPP	1	7
ITEM NO. 5: SHI		,
L9901200-BRS	0-2	ANY DIGIT
		P HEAD SCREWS AND WASHERS S AND WASHERS)
L3900200-000	1	4
L3900200-000	1	5, 6 OR 7
ITEM NO. 9: SU		1
L3101TCH-PVD	1	ANY DIGIT
ITEM NO. 10: DI		_
L3201TCH-PVD	1	ANY DIGIT
ITEM NO. 11: BI	-	
L3300T01-PVD	1	ANY DIGIT
	1 OT V	ANY DIGIT ALVE/STRAINER
J60716	JO 1 V	ANY DIGIT
ITEM NO. 13: IN	IFCT	_
J61020	1	ANY DIGIT
REPLACEMENT	FUSE	E+ SERIES AND E SERIES PUMPS
L9707300-000	1	WITH FUSE HOLDER
L9711200-000	1	A+, C, C+ AND E SERIES PUMPS WITH PC BOARD MOUNTED FUSE
L9704700-000	1	SERIES E-DC PUMPS

There is a KOPkit (rebuild kit) available for your pump that includes items 1, 2, 5, 7, 8, 9, 10 and a bleed valve o-ring

The part number for the KOPkit can be found on your pump data label or you can determine the KOPkit part number from your pump model number by using the fourth, seventh, eigth, ninth and tenth positions for the model string

EXAMPLE.										
Model	LPF	1 7 S	Α -	KT	CI	H -	Х	Χ	Χ	
KOPkit Number		7		ΚТ	С	Н				=

= K7KTCH

KTCJ WET END PARTS

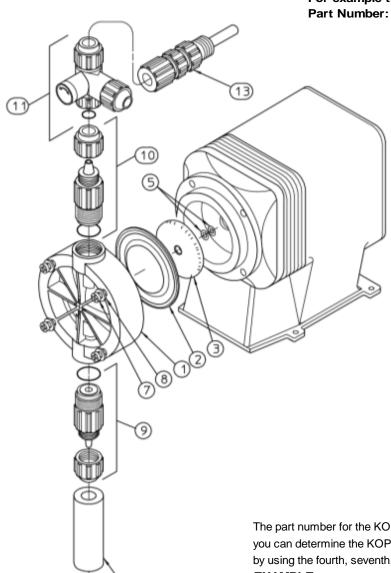
The following part numbers are the pump models with liquid end code KTCJ in the model EXAMPLE: LB02SA-KTCJ-XXX

Use the fourth digit in the model number from your pump to identify the part

EXAMPLE MODEL:

Position	1	2	3	4	5	6	-	7	8	9	10	-	11	12	13
Model:	L	В	0	2	S	Α	-	Κ	Т	С	J	-	Χ	Χ	Χ

For example the pump head (ITEM #1) for this pump would be: Part Number: L0200900-PVD



_0200900-PVD		
PART NUMBER	QTY	DIGIT IN POSITION NUMBER FOUR OF THE MODEL NUMBER
ITEM NO. 1: PUI	MP HE	EAD (PVD)
L0200900-PVD	1	2
L0201000-PVD	1	3
ITEM NO. 2: DIA	PHRA	GM
L0300900-THY	1	2
L0301000-THY	1	3
ITEM NO. 3: DEI	FLEC	FION PLATE
L2100200-FPP	1	2
L2100300-FPP	1	3
ITEM NO. 5: SHI	M (0-2	REQUIRED)
L9901200-BRS	0-2	ANY DIGIT
ITEM NO. 7 & 8:	PUMI	P HEAD SCREWS AND WASHERS
KIT (CONTAINS	BOLT	S AND WASHERS)
L3900200-000	1	2 OR 3
ITEM NO. 9: SU	CTION	N VALVE
L3101TCJ-PVD	1	ANY DIGIT
ITEM NO. 10: DI	SCHA	RGE VALVE
L3201TCJ-PVD	1	ANY DIGIT
ITEM NO. 11: BL	EED	VALVE
L3300T0J-PVD	1	ANY DIGIT
ITEM NO. 12: FC	OT V	ALVE/STRAINER
J60716	1	ANY DIGIT
ITEM NO. 13: IN	JECT	ION VALVE
J61020	1	ANY DIGIT
REPLACEMENT	FUSE	S
L9707300-000	1	E* SERIES AND E SERIES PUMPS WITH FUSE HOLDER
L9711200-000	1	A*, C, C* AND E SERIES PUMPS WITH PC BOARD MOUNTED FUSE
L9704700-000	1	SERIES E-DC PUMPS
L9700700-250	1	SERIES MP PUMP-CIRCUIT
	•	

The part number for the KOPkit can be found on your pump data label or you can determine the KOPkit part number from your pump model number by using the fourth, seventh, eigth, ninth and tenth positions for the model string

EXAMPLE:

Model	L	В	0	2	S	Α	-	K	Т	С	J	-	Χ	Χ	Χ	
KOPkit Number				2				K	Т	С	J					= K2I

= K2KTCJ

KTH1 WET END PARTS

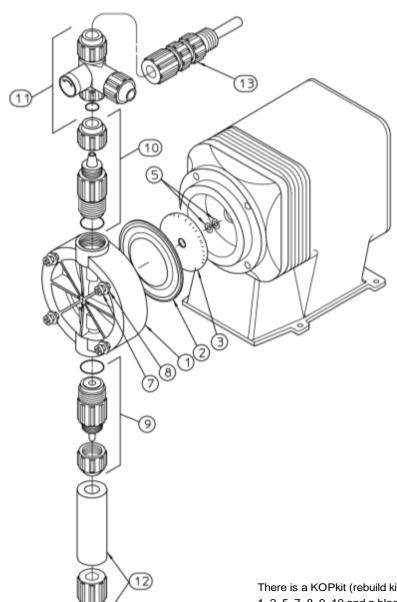
The following part numbers are the pump models with liquid end code KTH1 in the model EXAMPLE: LMB2TA-KTH1-XXX

Use the fourth digit in the model number from your pump to identify the part numbers below

EXAMPLE MODEL:

Position	1	2	3	4	5	6	-	7	8	9	10	-	11	12	13
Model:	L	М	В	2	Т	Α	-	K	Т	Н	1	-	Χ	Χ	Χ

For example the pump head (ITEM #1) for this pump would be: Part Number: L0200900-PVD



PART NUMBER	QTY	DIGIT IN POSITION NUMBER FOUR OF THE MODEL NUMBER
ITEM NO. 1: PUI	NP HE	
L0200900-PVD	1	2
L0200300-PVD	1	3
L0200400-PVD	1	4
ITEM NO. 2: DIA	PHRA	·
L0300900-THY	1	2
L0301000-THY	1	3
L0301100-THY	1	4
ITEM NO. 3: DEI	FLECT	TION PLATE
L2100200-FPP	1	2
L2100300-FPP	1	3
L2100400-FPP	1	4
ITEM NO. 5: SHI	M (0-2	REQUIRED)
L9901200-BRS	0-2	ANY DIGIT
ITEM NO 7 & 8.	PIIMI	P HEAD SCREWS AND WASHERS
		S AND WASHERS)
L3900200-000	1	2, 3 OR 4
L3900200-000 ITEM NO. 9: SU		2, 3 OR 4
		2, 3 OR 4
ITEM NO. 9: SU	CTION	2, 3 OR 4 I VALVE ANY DIGIT
ITEM NO. 9: SUO L3101T1H-PVD	CTION	2, 3 OR 4 I VALVE ANY DIGIT
ITEM NO. 9: SUO L3101T1H-PVD ITEM NO. 10: DI	1 SCHA	2, 3 OR 4 I VALVE ANY DIGIT RGE VALVE ANY DIGIT
ITEM NO. 9: SUG L3101T1H-PVD ITEM NO. 10: DI L3201TH1-PVD	1 SCHA	2, 3 OR 4 I VALVE ANY DIGIT RGE VALVE ANY DIGIT
ITEM NO. 9: SU(L3101T1H-PVD ITEM NO. 10: DI L3201TH1-PVD ITEM NO. 11: BL L3300T01-PVD	1 SCHA 1 EED	2, 3 OR 4 I VALVE ANY DIGIT RGE VALVE ANY DIGIT VALVE
ITEM NO. 9: SU(L3101T1H-PVD ITEM NO. 10: DI L3201TH1-PVD ITEM NO. 11: BL L3300T01-PVD	1 SCHA 1 EED	2, 3 OR 4 I VALVE ANY DIGIT RGE VALVE ANY DIGIT VALVE ANY DIGIT
ITEM NO. 9: SUC L3101T1H-PVD ITEM NO. 10: DIS L3201TH1-PVD ITEM NO. 11: BL L3300T01-PVD ITEM NO. 12: FC	TION 1 SCHA 1 EED 1 OOT W	2, 3 OR 4 I VALVE ANY DIGIT RGE VALVE ANY DIGIT VALVE ANY DIGIT ALVE/STRAINER ANY DIGIT
ITEM NO. 9: SUC L3101T1H-PVD ITEM NO. 10: DIS L3201TH1-PVD ITEM NO. 11: BL L3300T01-PVD ITEM NO. 12: FC J60725	TION 1 SCHA 1 EED 1 OOT W	2, 3 OR 4 I VALVE ANY DIGIT RGE VALVE ANY DIGIT VALVE ANY DIGIT ALVE/STRAINER ANY DIGIT
ITEM NO. 9: SUC L3101T1H-PVD ITEM NO. 10: DIS L3201TH1-PVD ITEM NO. 11: BL L3300T01-PVD ITEM NO. 12: FC J60725 ITEM NO. 13: IN.	SCHA 1 SCHA 1 EED 1 OOT W 1 JECT	2, 3 OR 4 I VALVE ANY DIGIT RGE VALVE ANY DIGIT VALVE ANY DIGIT ALVE/STRAINER ANY DIGIT ON VALVE ANY DIGIT
ITEM NO. 9: SUC L3101T1H-PVD ITEM NO. 10: DIS L3201TH1-PVD ITEM NO. 11: BL L3300T01-PVD ITEM NO. 12: FC J60725 ITEM NO. 13: IN.	SCHA 1 SCHA 1 EED 1 OOT W 1 JECT	2, 3 OR 4 I VALVE ANY DIGIT RGE VALVE ANY DIGIT VALVE ANY DIGIT ALVE/STRAINER ANY DIGIT ON VALVE ANY DIGIT
ITEM NO. 9: SUC L3101T1H-PVD ITEM NO. 10: DIS L3201TH1-PVD ITEM NO. 11: BL L3300T01-PVD ITEM NO. 12: FC J60725 ITEM NO. 13: IN. J61238 REPLACEMENT	SCHA 1 SCHA 1 -EED 1 DOT W 1 JECT	2, 3 OR 4 I VALVE ANY DIGIT RGE VALVE ANY DIGIT VALVE ANY DIGIT ALVE/STRAINER ANY DIGIT ON VALVE ANY DIGIT S E+ SERIES AND E SERIES PUMPS
ITEM NO. 9: SUC L3101T1H-PVD ITEM NO. 10: DIS L3201TH1-PVD ITEM NO. 11: BL L3300T01-PVD ITEM NO. 12: FC J60725 ITEM NO. 13: IN. J61238 REPLACEMENT L9707300-000	1 SCHA 1 EED 1 OOT V 1 SCHA 1 FUSE	2, 3 OR 4 I VALVE ANY DIGIT RGE VALVE ANY DIGIT VALVE ANY DIGIT ALVE/STRAINER ANY DIGIT ION VALVE ANY DIGIT S E+ SERIES AND E SERIES PUMPS WITH FUSE HOLDER A+, C, C+ AND E SERIES PUMPS

There is a KOPkit (rebuild kit) available for your pump that includes items 1, 2, 5, 7, 8, 9, 10 and a bleed valve o-ring

The part number for the KOPkit can be found on your pump data label or you can determine the KOPkit part number from your pump model number by using the fourth, seventh, eigth, ninth and tenth positions for the model string

Model	LMB	2	T A	۹ -	K	Т	Н	1	-	Χ	Χ	Χ	
KOPkit Number		2			K	Τ	Н	1					= K4KTH1

KTHA WET END PARTS

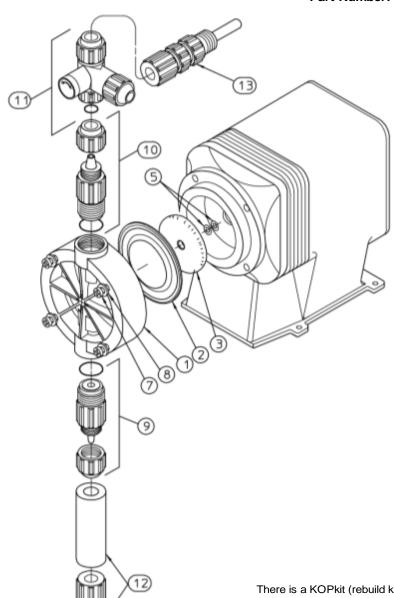
The following part numbers are the pump models with liquid end code KTHA in the model EXAMPLE: LPA3MA-KTHA-XXX

Use the fourth digit in the model number from your pump to identify the part numbers below

EXAMPLE MODEL:

Position	1	2	3	4	5	6	-	7	8	9	10	-	11	12	13
Model:	L	Р	Α	3	М	Α	-	K	Т	Н	Α	-	Χ	Χ	Χ

For example the pump head (ITEM #1) for this pump would be: Part Number: L0200300-PVD



PART NUMBER	оту	DIGIT IN POSITION NUMBER
		FOUR OF THE MODEL NUMBER
ITEM NO. 1: PUI	MP HE	EAD (PVD)
L0200900-PVD	1	2
L0200300-PVD	1	3
L0200400-PVD	1	4
ITEM NO. 2: DIA	PHRA	GM
L0300900-THY	1	2
L0301000-THY	1	3
L0301100-THY	1	4
ITEM NO. 3: DEI	FLEC	TION PLATE
L2100200-FPP	1	2
L2100300-FPP	1	3
L2100400-FPP	1	4
ITEM NO. 5: SHI	M (0-2	REQUIRED)
L9901200-BRS	0-2	ANY DIGIT
ITEM NO. 7 & 8:	PUM	P HEAD SCREWS AND WASHERS
MIT (CONT AINE	DOL T	S AND WASHERS)
KII (CONTAINS	DULI	S AND WASHERS)
L3900200-000	1	2, 3 OR 4
•	1	2, 3 OR 4
L3900200-000	1	2, 3 OR 4
L3900200-000 ITEM NO. 9: SU	1 CTION 1	2, 3 OR 4 I VALVE ANY DIGIT
L3900200-000 ITEM NO. 9: SUO L3101THA-PVD	1 CTION 1	2, 3 OR 4 I VALVE ANY DIGIT
L3900200-000 ITEM NO. 9: SUC L3101THA-PVD ITEM NO. 10: DI	1 CTION 1 SCHA	2, 3 OR 4 N VALVE ANY DIGIT RGE VALVE ANY DIGIT
L3900200-000 ITEM NO. 9: SUC L3101THA-PVD ITEM NO. 10: DI L3201THA-PVD	1 CTION 1 SCHA	2, 3 OR 4 N VALVE ANY DIGIT RGE VALVE ANY DIGIT
L3900200-000 ITEM NO. 9: SUG L3101THA-PVD ITEM NO. 10: DI L3201THA-PVD ITEM NO. 11: BI L3300T03-PVD	1 CTION 1 SCHA 1 LEED	2, 3 OR 4 I VALVE ANY DIGIT RGE VALVE ANY DIGIT VALVE
L3900200-000 ITEM NO. 9: SUG L3101THA-PVD ITEM NO. 10: DI L3201THA-PVD ITEM NO. 11: BI L3300T03-PVD	1 CTION 1 SCHA 1 LEED	2, 3 OR 4 N VALVE ANY DIGIT RGE VALVE ANY DIGIT VALVE ANY DIGIT
L3900200-000 ITEM NO. 9: SUC L3101THA-PVD ITEM NO. 10: DI L3201THA-PVD ITEM NO. 11: BI L3300T03-PVD ITEM NO. 12: FC	1 CTION 1 SCHA 1 LEED 1 DOT W	2, 3 OR 4 N VALVE ANY DIGIT RGE VALVE ANY DIGIT VALVE ANY DIGIT VALVE ANY DIGIT ALVE/STRAINER ANY DIGIT
L3900200-000 ITEM NO. 9: SUC L3101THA-PVD ITEM NO. 10: DI L3201THA-PVD ITEM NO. 11: BI L3300T03-PVD ITEM NO. 12: FC J60737	1 CTION 1 SCHA 1 LEED 1 DOT W	2, 3 OR 4 N VALVE ANY DIGIT RGE VALVE ANY DIGIT VALVE ANY DIGIT VALVE ANY DIGIT ALVE/STRAINER ANY DIGIT
L3900200-000 ITEM NO. 9: SUC L3101THA-PVD ITEM NO. 10: DI L3201THA-PVD ITEM NO. 11: BL L3300T03-PVD ITEM NO. 12: FC J60737 ITEM NO. 13: IN	1	2, 3 OR 4 N VALVE ANY DIGIT RGE VALVE ANY DIGIT VALVE ANY DIGIT ALVE/STRAINER ANY DIGIT ION VALVE ANY DIGIT
L3900200-000 ITEM NO. 9: SUC L3101THA-PVD ITEM NO. 10: DI L3201THA-PVD ITEM NO. 11: BL L3300T03-PVD ITEM NO. 12: FC J60737 ITEM NO. 13: IN J61205	1	2, 3 OR 4 N VALVE ANY DIGIT RGE VALVE ANY DIGIT VALVE ANY DIGIT ALVE/STRAINER ANY DIGIT ION VALVE ANY DIGIT
L3900200-000 ITEM NO. 9: SUC L3101THA-PVD ITEM NO. 10: DI L3201THA-PVD ITEM NO. 11: BL L3300T03-PVD ITEM NO. 12: FC J60737 ITEM NO. 13: IN J61205 REPLACEMENT	1 SCHA 1 EED 1 DOT V 1 JECT 1 FUSE	2, 3 OR 4 N VALVE ANY DIGIT RGE VALVE ANY DIGIT VALVE ANY DIGIT ALVE/STRAINER ANY DIGIT ON VALVE ANY DIGIT S E+ SERIES AND E SERIES PUMPS
L3900200-000 ITEM NO. 9: SUC L3101THA-PVD ITEM NO. 10: DI L3201THA-PVD ITEM NO. 11: BL L3300T03-PVD ITEM NO. 12: FC J60737 ITEM NO. 13: IN J61205 REPLACEMENT L9707300-000	1 SCHA 1 EED 1 DOT V 1 JECT 1 FUSE	2, 3 OR 4 N VALVE ANY DIGIT RGE VALVE ANY DIGIT VALVE ANY DIGIT ALVE/STRAINER ANY DIGIT ION VALVE ANY DIGIT S E+ SERIES AND E SERIES PUMPS WITH FUSE HOLDER A+, C, C+ AND E SERIES PUMPS

There is a KOPkit (rebuild kit) available for your pump that includes items 1, 2, 5, 7, 8, 9, 10 and a bleed valve o-ring

The part number for the KOPkit can be found on your pump data label or you can determine the KOPkit part number from your pump model number by using the fourth, seventh, eigth, ninth and tenth positions for the model string

Model	L	Р	Α	3	M A	٠ -	K	Т	Н	Α	-	Χ	Χ	Χ	
KOPkit Number				3			K	Τ	Н	Α					= K3KTHA

KTT1 WET END PARTS

The following part numbers are the pump models with liquid end code KTT1 in the model EXAMPLE: LPA2MA-KTT1-XXX

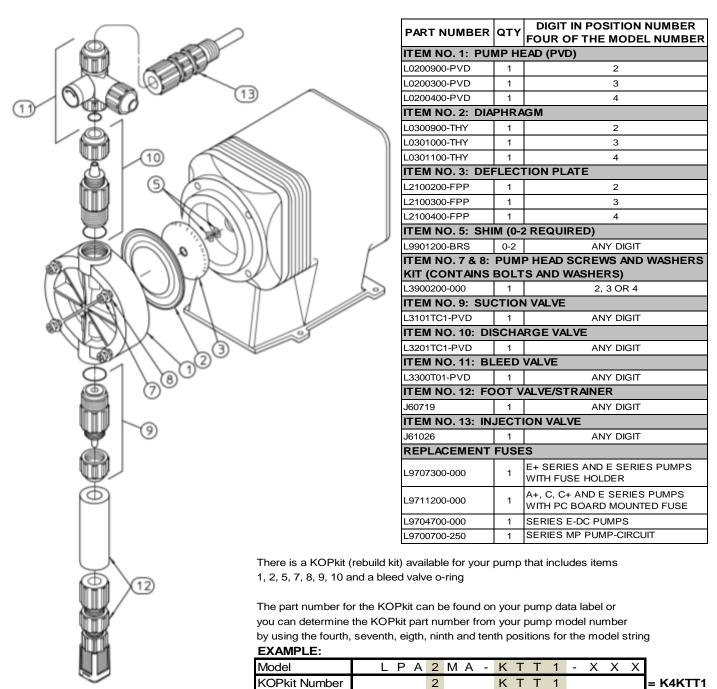
Use the fourth digit in the model number from your pump to identify the part numbers below

EXAMPLE MODEL:

Position	1	2	3	4	5	6	-	7	8	9	10	-	11	12	13
Model:	L	Р	Α	2	М	Α	-	K	Т	Т	1	-	Χ	Χ	Χ

For example the pump head (ITEM #1) for this pump would be:

Part Number: L0200900-PVD



KTT3 WET END PARTS

The following part numbers are the pump models with liquid end code KTT3 in the model EXAMPLE: LPH7EA-KTT3-XXX

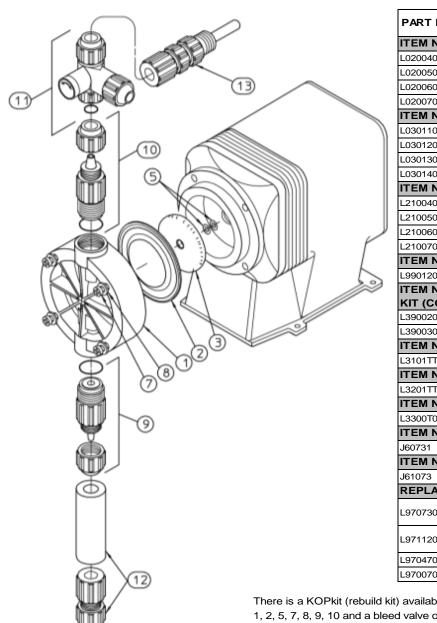
> Use the fourth digit in the model number from your pump to identify the part numbers below

EXAMPLE MODEL:

Position	1	2	3	4	5	6	-	7	8	9	10	-	11	12	13
Model:	L	Р	Н	7	ш	Α	-	K	Т	Т	3	-	Χ	Χ	Χ

For example the pump head (ITEM #1) for this pump would be:

Part Number: L0200700-PVD



PART NUMBER	QTY	DIGIT IN POSITION NUMBER FOUR OF THE MODEL NUMBER
ITEM NO. 1: PUI	ИР Н	l .
L0200400-PVD	1	4
L0200500-PVD	1	5
L0200600-PVD	1	6
L0200700-PVD	1	7
ITEM NO. 2: DIA	PHRA	GM
L0301100-THY	1	4
L0301200-THY	1	5
L0301300-THY	1	6
L0301400-THY	1	7
ITEM NO. 3: DEF	FLEC	TION PLATE
L2100400-FPP	1	4
L2100500-FPP	1	5
L2100600-FPP	1	6
L2100700-FPP	1	7
ITEM NO. 5: SHI	M (0-2	REQUIRED)
L9901200-BRS	0-2	ANY DIGIT
		P HEAD SCREWS AND WASHERS 'S AND WASHERS)
L3900200-000	1	2, 3 OR 4
L3900300-000	1	5, 6 OR 7
ITEM NO. 9: SU	CTION	VALVE
L3101TT3-PVD	1	ANY DIGIT
ITEM NO. 10: DI	SCHA	RGE VALVE
L3201TT3-PVD	1	ANY DIGIT
ITEM NO. 11: BL	EED	VALVE
L3300T03-PVD	1	ANY DIGIT
ITEM NO. 12: FC	OT V	ALVE/STRAINER
J60731	1	ANY DIGIT
ITEM NO. 13: IN	JECT	ION VALVE
J61073	1	ANY DIGIT
REPLACEMENT	FUSE	S
L9707300-000	1	E+ SERIES AND E SERIES PUMPS WITH FUSE HOLDER
L9711200-000	1	A+, C, C+ AND E SERIES PUMPS WITH PC BOARD MOUNTED FUSE
L9704700-000	1	SERIES E-DC PUMPS
	1	SERIES MP PUMP-CIRCUIT

There is a KOPkit (rebuild kit) available for your pump that includes items 1, 2, 5, 7, 8, 9, 10 and a bleed valve o-ring

The part number for the KOPkit can be found on your pump data label or you can determine the KOPkit part number from your pump model number by using the fourth, seventh, eigth, ninth and tenth positions for the model string FXAMPI F.

LAAMI LL.															
Model	L	Р	Н	7	Е	Α	-	K	Т	Т	3	-	Χ	Χ	Χ
KOPkit Number				7				Κ	Т	Т	3				

= K7KTT3

KVC1 WET END PARTS

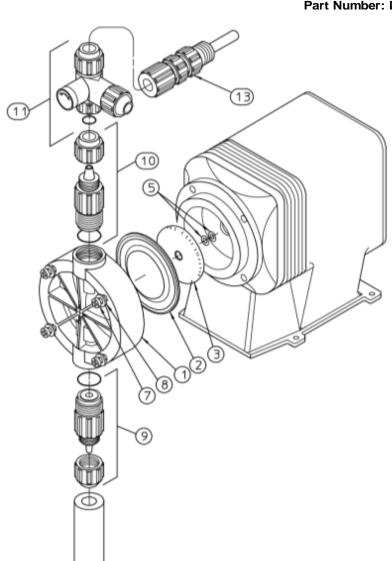
The following part numbers are the pump models with liquid end code KVC1 in the model EXAMPLE: LB02SA-KVC1-XXX

Use the fourth digit in the model number from your pump to identify the part numbers below

EXAMPLE MODEL:

Position	1	2	3	4	5	6	-	7	8	9	10	-	11	12	13
Model:	L	В	0	2	S	Α	-	Κ	V	С	1	-	Χ	Χ	Х

For example the pump head (ITEM #1) for this pump would be: Part Number: L0200900-PVD



	1	
PART NUMBER	QTY	DIGIT IN POSITION NUMBER FOUR OF THE MODEL NUMBER
ITEM NO. 1: PU	MP HE	
L0200900-PVD	1	2
L0200300-PVD	1	3
L0200400-PVD	1	4
ITEM NO. 2: DIA	PHRA	GM
L0300900-THY	1	2
L0301000-THY	1	3
L0301100-THY	1	4
ITEM NO. 3: DE	FLEC	TION PLATE
L2100200-FPP	1	2
L2100300-FPP	1	3
L2100400-FPP	1	4
ITEM NO. 5: SH	IM (0-2	2 REQUIRED)
L9901200-BRS	0-2	ANY DIGIT
ITEM NO. 7 & 8:	PUMI	P HEAD SCREWS AND WASHERS
KIT (CONTAINS	BOLT	S AND WASHERS)
L3900200-000		
L3900200-000	1	2, 3 OR 4
ITEM NO. 9: SU	<u> </u>	, , , , , , , , , , , , , , , , , , ,
	<u> </u>	, , , , , , , , , , , , , , , , , , ,
ITEM NO. 9: SU	CTION	ANY DIGIT
ITEM NO. 9: SU L3101VC1-PVD	CTION	ANY DIGIT
ITEM NO. 9: SU L3101VC1-PVD ITEM NO. 10: D	CTION 1 ISCHA	ANY DIGIT ANY DIGIT ANY DIGIT ANY DIGIT
ITEM NO. 9: SU L3101VC1-PVD ITEM NO. 10: D L3201VC1-PVD	CTION 1 ISCHA	ANY DIGIT ANY DIGIT ANY DIGIT ANY DIGIT
ITEM NO. 9: SU L3101VC1-PVD ITEM NO. 10: D L3201VC1-PVD ITEM NO. 11: B L3300V01-PVD	CTION 1 ISCHA LEED 1	ANY DIGIT RGE VALVE ANY DIGIT VALVE
ITEM NO. 9: SU L3101VC1-PVD ITEM NO. 10: D L3201VC1-PVD ITEM NO. 11: B L3300V01-PVD	CTION 1 ISCHA LEED 1	ANY DIGIT RGE VALVE ANY DIGIT ANY DIGIT VALVE ANY DIGIT
ITEM NO. 9: SU L3101VC1-PVD ITEM NO. 10: D L3201VC1-PVD ITEM NO. 11: B L3300V01-PVD ITEM NO. 12: F6	CTION 1 ISCHA 1 LEED 1 OOT V	ANY DIGIT ANY DIGIT ANY DIGIT VALVE ANY DIGIT VALVE ANY DIGIT ALVE/STRAINER ANY DIGIT
ITEM NO. 9: SU L3101VC1-PVD ITEM NO. 10: D L3201VC1-PVD ITEM NO. 11: B L3300V01-PVD ITEM NO. 12: F0 J60718	CTION 1 ISCHA 1 LEED 1 OOT V	ANY DIGIT ANY DIGIT ANY DIGIT VALVE ANY DIGIT VALVE ANY DIGIT ALVE/STRAINER ANY DIGIT
ITEM NO. 9: SU L3101VC1-PVD ITEM NO. 10: D L3201VC1-PVD ITEM NO. 11: B L3300V01-PVD ITEM NO. 12: F0 J60718 ITEM NO. 13: IN	CTION 1 ISCHA 1 LEED 1 DOT V 1 IJECT	ANY DIGIT RGE VALVE ANY DIGIT VALVE ANY DIGIT ALVE/STRAINER ANY DIGIT ION VALVE ANY DIGIT
ITEM NO. 9: SU L3101VC1-PVD ITEM NO. 10: D L3201VC1-PVD ITEM NO. 11: B L3300V01-PVD ITEM NO. 12: F0 J60718 ITEM NO. 13: IN J61088	CTION 1 ISCHA 1 LEED 1 DOT V 1 IJECT	ANY DIGIT RGE VALVE ANY DIGIT VALVE ANY DIGIT ALVE/STRAINER ANY DIGIT ION VALVE ANY DIGIT
ITEM NO. 9: SU L3101VC1-PVD ITEM NO. 10: D L3201VC1-PVD ITEM NO. 11: B L3300V01-PVD ITEM NO. 12: F0 J60718 ITEM NO. 13: IN J61088 REPLACEMENT	CTION 1 ISCHA 1 LEED 1 DOT V 1 ISCHA 1 FUSE	ANY DIGIT RGE VALVE ANY DIGIT VALVE ANY DIGIT ALVE/STRAINER ANY DIGIT ION VALVE ANY DIGIT S E+ SERIES AND E SERIES PUMPS
ITEM NO. 9: SU L3101VC1-PVD ITEM NO. 10: D L3201VC1-PVD ITEM NO. 11: B L3300V01-PVD ITEM NO. 12: F0 J60718 ITEM NO. 13: IN J61088 REPLACEMENT L9707300-000	CTION 1 ISCHA 1 LEED 1 OOT V 1 IJECT 1 FUSE	ANY DIGIT RGE VALVE ANY DIGIT VALVE ANY DIGIT ALVE/STRAINER ANY DIGIT ION VALVE ANY DIGIT SE E+ SERIES AND E SERIES PUMPS WITH FUSE HOLDER A+, C, C+ AND E SERIES PUMPS

There is a KOPkit (rebuild kit) available for your pump that includes items 1, 2, 5, 7, 8, 9, 10 and a bleed valve o-ring

The part number for the KOPkit can be found on your pump data label or you can determine the KOPkit part number from your pump model number by using the fourth, seventh, eigth, ninth and tenth positions for the model string **EXAMPLE:**

Model	L	В	0	2	S	Α	-	K	٧	С	1	-	Χ	Χ	Χ	
KOPkit Number				2				K	٧	С	1					= K2KVC

KVCA WET END PARTS

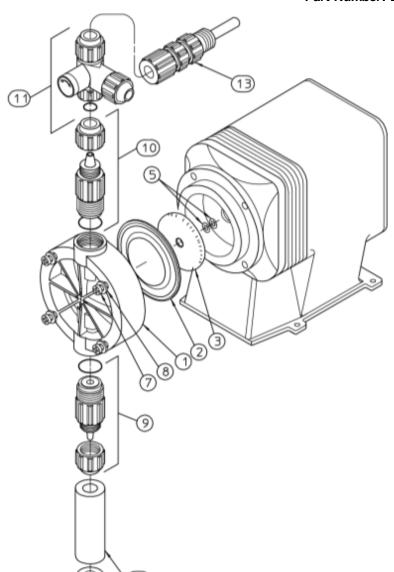
The following part numbers are the pump models with liquid end code KVCA in the model EXAMPLE: LPB4SA-KVCA-XXX

Use the fourth digit in the model number from your pump to identify the part numbers below

EXAMPLE MODEL:

Position	1	2	3	4	5	6	-	7	8	9	10	-	11	12	13
Model:	L	Р	В	4	S	Α	-	Κ	V	С	Α	-	Χ	Χ	Χ

For example the pump head (ITEM #1) for this pump would be: Part Number: L0200400-PVD



PART NUMBER	QTY	DIGIT IN POSITION NUMBER FOUR OF THE MODEL NUMBER
ITEM NO. 1: PU	MP H	EAD (PVD)
L0200900-PVD	1	2
L0200400-PVD	1	4
ITEM NO. 2: DIA	PHRA	AGM
L0300900-THY	1	2
L0301100-THY	1	4
ITEM NO. 3: DE	FLEC	TION PLATE
L2100200-FPP	1	2
L2100400-FPP	1	4
ITEM NO. 5: SH	M (0-2	2 REQUIRED)
L9901200-BRS	0-2	ANY DIGIT
ITEM NO. 7 & 8:	PUM	P HEAD SCREWS AND WASHERS
KIT (CONTAINS	BOLT	S AND WASHERS)
L3900200-000	1	2 OR 4
ITEM NO. 9: SU	CTION	N VALVE
L3101VCA-PVD	1	ANY DIGIT
ITEM NO. 10: DI	SCHA	RGE VALVE
L3201VCA-PVD	1	ANY DIGIT
ITEM NO. 11: BI	EED	VALVE
L3300V03-PVD	1	ANY DIGIT
ITEM NO. 12: FO	OT V	ALVE/STRAINER
J60730	1	ANY DIGIT
ITEM NO. 13: IN	JECT	ION VALVE
J61086	1	ANY DIGIT
REPLACEMENT	FUSE	S
L9707300-000	1	E+ SERIES AND E SERIES PUMPS WITH FUSE HOLDER
L9711200-000	1	A+, C, C+ AND E SERIES PUMPS WITH PC BOARD MOUNTED FUSE
L9704700-000	1	SERIES E-DC PUMPS
L9700700-250	1	SERIES MP PUMP-CIRCUIT

There is a KOPkit (rebuild kit) available for your pump that includes items 1, 2, 5, 7, 8, 9, 10 and a bleed valve o-ring

The part number for the KOPkit can be found on your pump data label or you can determine the KOPkit part number from your pump model number by using the fourth, seventh, eigth, ninth and tenth positions for the model string

Model	L	Р	В	4	S	Α	-	K	٧	С	Α	-	Χ	Χ	Χ	
KOPkit Number				4				K	٧	С	Α					= K4KVCA

KVT1 WET END PARTS

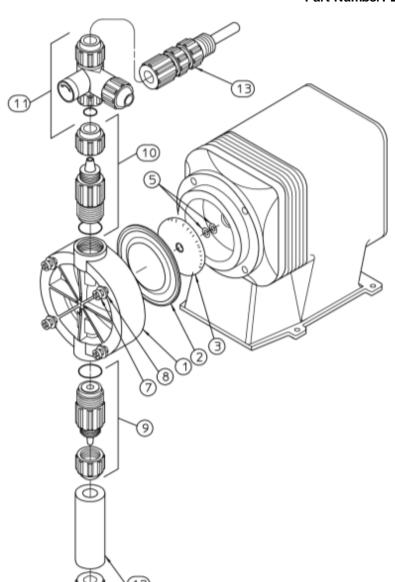
The following part numbers are the pump models with liquid end code KVT1 in the model EXAMPLE: LMA2TA-KVT1-XXX

Use the fourth digit in the model number from your pump to identify the part numbers below

EXAMPLE MODEL:

Position	1	2	3	4	5	6	-	7	8	9	10	-	11	12	13
Model:	L	М	Α	2	Т	Α	-	K	V	Т	1	-	Χ	Χ	Χ

For example the pump head (ITEM #1) for this pump would be: Part Number: L0200900-PVD



PART NUMBER														
TEM NO. 1: PUMP HEAD (PVD)	PART NUMBER	QTY												
L0200900-PVD	ITEM NO 1: PIII	MP HE												
L0200300-PVD	FOUR OF THE MODEL NUMBER ITEM NO. 1: PUMP HEAD (PVD)													
L0200400-PVD			_											
ITEM NO. 2: DIAPHRAGM		1	4											
L0301000-THY	ITEM NO. 2: DIA	PHRA	AGM											
L0301100-THY	L0300900-THY	1	2											
TEM NO. 3: DEFLECTION PLATE	L0301000-THY	1	3											
TEM NO. 3: DEFLECTION PLATE	L0301100-THY	1	4											
L2100200-FPP		FLEC	TION PLATE											
L2100400-FPP	L2100200-FPP	1	2											
ITEM NO. 5: SHIM (0-2 REQUIRED) L9901200-BRS	L2100300-FPP	1	3											
L9901200-BRS	L2100400-FPP	1	4											
ITEM NO. 7 & 8: PUMP HEAD SCREWS AND WASHER KIT (CONTAINS BOLTS AND WASHERS) L3900200-000	ITEM NO. 5: SHI	M (0-2	2 REQUIRED)											
RIT (CONTAINS BOLTS AND WASHERS) L3900200-000			, , , , , , , , , , , , , , , , , , ,											
L3900200-000	ITEM NO. 7 & 8:	PUMI	P HEAD SCREWS AND WASHERS											
ITEM NO. 9: SUCTION VALVE	KIT (CONTAINS	BOLT	S AND WASHERS)											
L3101VT1-PVD	L3900200-000	1	2, 3 OR 4											
ITEM NO. 10: DISCHARGE VALVE	ITEM NO. 9: SU	CTION	VALVE											
L3201VT1-PVD	L3101VT1-PVD	1	ANY DIGIT											
ITEM NO. 11: BLEED VALVE	ITEM NO. 10: DI	SCHA	RGE VALVE											
L3300V01-PVD 1 ANY DIGIT ITEM NO. 12: FOOT VALVE/STRAINER J60721 1 ANY DIGIT ITEM NO. 13: INJECTION VALVE J61085 1 ANY DIGIT REPLACEMENT FUSES L9707300-000 1 E+ SERIES AND E SERIES PUMPS WITH FUSE HOLDER L9711200-000 1 A+, C, C+ AND E SERIES PUMPS WITH PC BOARD MOUNTED FUSE L9704700-000 1 SERIES E-DC PUMPS	L3201VT1-PVD	1	ANY DIGIT											
TEM NO. 12: FOOT VALVE/STRAINER J60721	ITEM NO. 11: BL	EED	VALVE											
J60721 1 ANY DIGIT ITEM NO. 13: INJECTION VALVE J61085 1 ANY DIGIT REPLACEMENT FUSES L9707300-000 1 E+ SERIES AND E SERIES PUMPS WITH FUSE HOLDER L9711200-000 1 A+, C, C+ AND E SERIES PUMPS WITH PC BOARD MOUNTED FUSE L9704700-000 1 SERIES E-DC PUMPS	L3300V01-PVD	1	ANY DIGIT											
TEM NO. 13: INJECTION VALVE J61085	ITEM NO. 12: FC	OT V	ALVE/STRAINER											
J61085 1 ANY DIGIT REPLACEMENT FUSES E+ SERIES AND E SERIES PUMPS WITH FUSE HOLDER L9707300-000 1 E+ SERIES AND E SERIES PUMPS WITH FUSE HOLDER L9711200-000 1 A+, C, C+ AND E SERIES PUMPS WITH PC BOARD MOUNTED FUSE L9704700-000 1 SERIES E-DC PUMPS	J60721	1	ANY DIGIT											
REPLACEMENT FUSES L9707300-000 1 E+ SERIES AND E SERIES PUMPS WITH FUSE HOLDER L9711200-000 1 A+, C, C+ AND E SERIES PUMPS WITH PC BOARD MOUNTED FUSE L9704700-000 1 SERIES E-DC PUMPS	ITEM NO. 13: IN	JECT	ION VALVE											
L9707300-000 1 E+ SERIES AND E SERIES PUMPS WITH FUSE HOLDER L9711200-000 1 A+, C, C+ AND E SERIES PUMPS WITH PC BOARD MOUNTED FUSE L9704700-000 1 SERIES E-DC PUMPS	J61085	1	ANY DIGIT											
L9707300-000 1 WITH FUSE HOLDER L9711200-000 1 A+, C, C+ AND E SERIES PUMPS WITH PC BOARD MOUNTED FUSE L9704700-000 1 SERIES E-DC PUMPS	REPLACEMENT	FUSE	S											
L9701200-000 1 WITH PC BOARD MOUNTED FUSE L9704700-000 1 SERIES E-DC PUMPS	L9707300-000	1												
	L9711200-000	1	, -, -											
	L9704700-000	1	SERIES E-DC PUMPS											
L9700700-250 1 SERIES MP PUMP-CIRCUIT	L9700700-250	1	SERIES MP PUMP-CIRCUIT											

There is a KOPkit (rebuild kit) available for your pump that includes items 1, 2, 5, 7, 8, 9, 10 and a bleed valve o-ring

The part number for the KOPkit can be found on your pump data label or you can determine the KOPkit part number from your pump model number by using the fourth, seventh, eigth, ninth and tenth positions for the model string **EXAMPLE:**

Model	LMA	2	Τ	Α	-	K	٧	Т	1	-	Χ	Χ	Χ
KOPkit Number		2				K	٧	Т	1				

= K4KVT1

PHC1 WET END PARTS

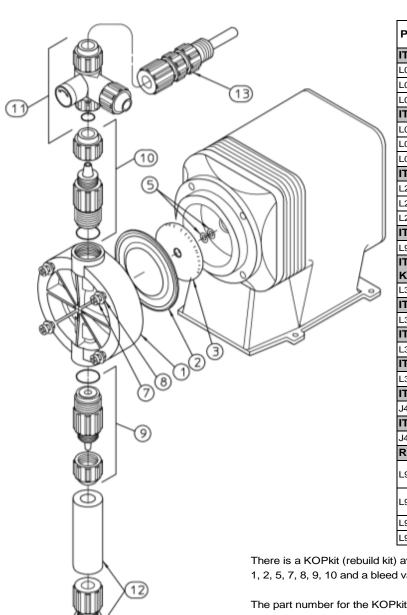
The following part numbers are the pump models with liquid end code PHC1 in the model EXAMPLE: LB64SA-PHC1-XXX

Use the fourth digit in the model number from your pump to identify the part numbers below

EXAMPLE MODEL:

Position	1	2	3	4	5	6	-	7	8	9	10	-	11	12	13
Model:	L	В	6	4	S	Α	-	Р	Н	С	1	-	Χ	Χ	Х

For example the pump head (ITEM #1) for this pump would be: Part Number: L0200400-FPP



PART NUMBER	QTY	DIGIT IN POSITION NUMBER FOUR OF THE MODEL NUMBER											
ITEM NO. 1: PU	MP H	EAD (FPP)											
PART NUMBER QTY FOUR OF THE MODEL NUMBER ITEM NO. 1: PUMP HEAD (FPP)													
L0200300-FPP	1	3											
L0200400-FPP	1	4											
ITEM NO. 2: DIA	PHRA	AGM											
L0300900-THY	1	2											
L0301000-THY	1	3											
L0301100-THY	1	4											
ITEM NO. 3: DE	FLEC	TION PLATE											
L2100200-FPP	1	2											
L2100300-FPP	1	3											
L2100400-FPP	1	4											
ITEM NO. 5: SH	IM (0-2	2 REQUIRED)											
L9901200-BRS	0-2	ANY DIGIT											
KIT (CONTAINS	BOLT	S AND WASHERS)											
KIT (CONTAINS L3900200-000	BOLT 1	S AND WASHERS) 2, 3 OR 4											
KIT (CONTAINS L3900200-000 ITEM NO. 9: SU	BOLT 1 CTION	2, 3 OR 4											
KIT (CONTAINS L3900200-000 ITEM NO. 9: SU L3101HC1-FPP	BOLT 1 CTION	2, 3 OR 4 VALVE ANY DIGIT											
KIT (CONTAINS L3900200-000 ITEM NO. 9: SU L3101HC1-FPP ITEM NO. 10: D	BOLT 1 CTION 1	2, 3 OR 4 VALVE ANY DIGIT RGE VALVE											
KIT (CONTAINS L3900200-000 ITEM NO. 9: SU L3101HC1-FPP ITEM NO. 10: DI L3201HC1-FPP	BOLT 1 CTION 1 ISCHA	2, 3 OR 4 VALVE ANY DIGIT RGE VALVE ANY DIGIT											
KIT (CONTAINS L3900200-000 ITEM NO. 9: SU L3101HC1-FPP ITEM NO. 10: DI L3201HC1-FPP ITEM NO. 11: B	BOLT 1 CTION 1 ISCHA 1 LEED	2, 3 OR 4 VALVE ANY DIGIT RGE VALVE ANY DIGIT VALVE											
KIT (CONTAINS L3900200-000 ITEM NO. 9: SU L3101HC1-FPP ITEM NO. 10: DI L3201HC1-FPP ITEM NO. 11: BI L3300H01-FPP	BOLT 1 CTION 1 SCHA 1 LEED	2, 3 OR 4 VALVE ANY DIGIT RGE VALVE ANY DIGIT VALVE ANY DIGIT VALVE ANY DIGIT											
KIT (CONTAINS L3900200-000 ITEM NO. 9: SU L3101HC1-FPP ITEM NO. 10: DI L3201HC1-FPP ITEM NO. 11: BI L3300H01-FPP ITEM NO. 12: F0	BOLT 1 CTION 1 SCHA 1 LEED 1 DOT V	2, 3 OR 4 N VALVE ANY DIGIT RGE VALVE ANY DIGIT VALVE ANY DIGIT VALVE ANY DIGIT (ALVE/STRAINER											
KIT (CONTAINS L3900200-000 ITEM NO. 9: SU L3101HC1-FPP ITEM NO. 10: DI L3201HC1-FPP ITEM NO. 11: BI L3300H01-FPP ITEM NO. 12: FO J40116	BOLT 1 CTION 1 SCHA 1 LEED 1 DOT V	2, 3 OR 4 N VALVE ANY DIGIT RGE VALVE ANY DIGIT VALVE ANY DIGIT VALVE ANY DIGIT VALVE/STRAINER ANY DIGIT											
KIT (CONTAINS L3900200-000 ITEM NO. 9: SU L3101HC1-FPP ITEM NO. 10: Di L3201HC1-FPP ITEM NO. 11: Bi L3300H01-FPP ITEM NO. 12: F0 J40116 ITEM NO. 13: IN	BOLT 1 CTION 1 SCHA 1 LEED 1 DOT V	2, 3 OR 4 VALVE ANY DIGIT RGE VALVE ANY DIGIT VALVE ANY DIGIT VALVE ANY DIGIT VALVE ANY DIGIT VALVE/STRAINER ANY DIGIT ION VALVE											
KIT (CONTAINS L3900200-000 ITEM NO. 9: SU L3101HC1-FPP ITEM NO. 10: Di L3201HC1-FPP ITEM NO. 11: Bi L3300H01-FPP ITEM NO. 12: FO J40116 ITEM NO. 13: IN J41766	BOLT 1 CTION 1 SCHA 1 LEED 1 DOT V 1 JECT	2, 3 OR 4 N VALVE ANY DIGIT RGE VALVE ANY DIGIT VALVE ANY DIGIT VALVE ANY DIGIT ALVE/STRAINER ANY DIGIT ION VALVE ANY DIGIT											
KIT (CONTAINS L3900200-000 ITEM NO. 9: SU L3101HC1-FPP ITEM NO. 10: Di L3201HC1-FPP ITEM NO. 11: Bi L3300H01-FPP ITEM NO. 12: FO J40116 ITEM NO. 13: IN J41766	BOLT 1 CTION 1 SCHA 1 LEED 1 DOT V 1 JECT	2, 3 OR 4 N VALVE ANY DIGIT RGE VALVE ANY DIGIT VALVE ANY DIGIT ALVE/STRAINER ANY DIGIT ION VALVE ANY DIGIT											
KIT (CONTAINS L3900200-000 ITEM NO. 9: SU L3101HC1-FPP ITEM NO. 10: DI L3201HC1-FPP ITEM NO. 11: BI L3300H01-FPP ITEM NO. 12: FO J40116 ITEM NO. 13: IN J41766 REPLACEMENT	BOLT 1 CTION 1 ISCHA 1 LEED 1 DOT V 1 JECT 1 FUSE	2, 3 OR 4 VALVE ANY DIGIT VALVE ANY DIGIT VALVE ANY DIGIT VALVE/STRAINER ANY DIGIT ION VALVE ANY DIGIT ES E+ SERIES AND E SERIES PUMPS											
KIT (CONTAINS L3900200-000 ITEM NO. 9: SU L3101HC1-FPP ITEM NO. 10: DI L3201HC1-FPP ITEM NO. 11: BI L3300H01-FPP ITEM NO. 12: FO J40116 ITEM NO. 13: IN J41766 REPLACEMENT	BOLT 1 CTION 1 ISCHA 1 LEED 1 DOT V 1 JECT 1 FUSE	ANY DIGIT ANY DIGIT ANY DIGIT ANY DIGIT ANY DIGIT ALVE/STRAINER ANY DIGIT ANY DIGIT ANY DIGIT ANY DIGIT ANY DIGIT S E+ SERIES AND E SERIES PUMPS WITH FUSE HOLDER											
KIT (CONTAINS L3900200-000 ITEM NO. 9: SU L3101HC1-FPP ITEM NO. 10: DI L3201HC1-FPP ITEM NO. 11: BI L3300H01-FPP ITEM NO. 12: FO J40116 ITEM NO. 13: IN J41766 REPLACEMENT L9707300-000	BOLT 1 CTION 1 SCHA 1 LEED 1 DOT V 1 JECT 1 FUSE	2, 3 OR 4 N VALVE ANY DIGIT RGE VALVE ANY DIGIT VALVE ANY DIGIT ALVE/STRAINER ANY DIGIT ION VALVE ANY DIGIT ES E+ SERIES AND E SERIES PUMPS WITH FUSE HOLDER A+, C, C+ AND E SERIES PUMPS											

There is a KOPkit (rebuild kit) available for your pump that includes items 1, 2, 5, 7, 8, 9, 10 and a bleed valve o-ring $\,$

The part number for the KOPkit can be found on your pump data label or you can determine the KOPkit part number from your pump model number by using the fourth, seventh, eigth, ninth and tenth positions for the model string **EXAMPLE**:

Model	L B 6	4	S A	-	РН	С	1	-	Χ	Χ	Χ
KOPkit Number		1			ВΠ	$\overline{}$	1				

= K4PHC1

PHC2 WET END PARTS

The following part numbers are the pump models with liquid end code PHC2 in the model EXAMPLE: LB64SA-PHC2-XXX

Use the fourth digit in the model number from your pump to identify the part numbers below

EXAMPLE MODEL:

Position	1	2	3	4	5	6	-	7	8	9	10	-	11	12	13
Model:	L	В	6	4	ഗ	Α	-	Р	Н	С	2	-	Χ	Χ	Χ

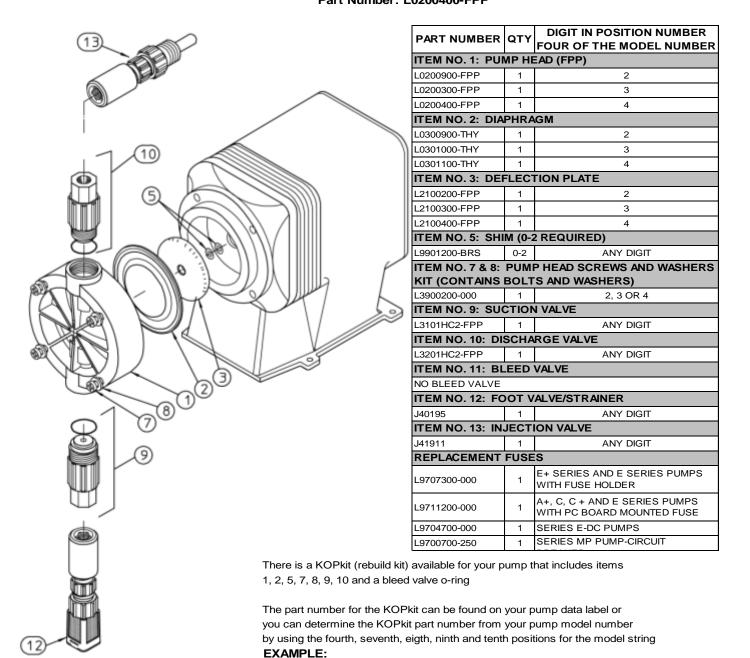
For example the pump head (ITEM #1) for this pump would be: Part Number: L0200400-FPP

L B 6 4 S A - P H C 2

PHC

= K4PHC2

4



Model

KOPkit Number

PHC3 WET END PARTS

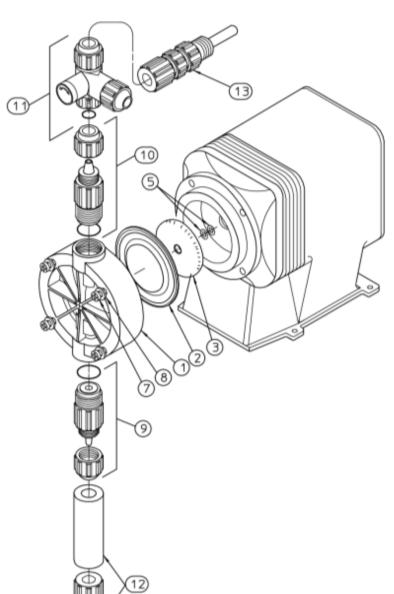
The following part numbers are the pump models with liquid end code PHC3 in the model EXAMPLE: LPH7SA-PHC3-XXX

Use the fourth digit in the model number from your pump to identify the part numbers below

EXAMPLE MODEL:

Position	1 2 3	4	5 6	-	7	8	9	10	-	11	12	13
Model:	LPH	7	S A	-	Р	Н	С	3	-	Х	Χ	Χ

For example the pump head (ITEM #1) for this pump would be: Part Number: L0200700-FFP



PART NUMBER	OTY	DIGIT IN POSITION NUMBER
		FOUR OF THE MODEL NUMBER
ITEM NO. 1: PU	JMP HI	EAD (FPP)
L0200400-FPP	1	4
L0200500-FPP	1	5
L0200600-FPP	1	6
L0200700-FPP	1	7
ITEM NO. 2: DI	APHR A	AGM
L0301100-THY	1	4
L0301200-THY	1	5
L0301300-THY	1	6
L0301400-THY	1	7
ITEM NO. 3: DI	EFLEC	TION PLATE
L2100400-FPP	1	4
L2100500-FPP	1	5
L2100600-FPP	1	6
L2100700-FPP	1	7
ITEM NO. 5: SI	HIM (0-2	REQUIRED)
L9901200-BRS	0-2	ANY DIGIT
ITEM NO. 7 & 8	: PUM	P HEAD SCREWS AND WASHERS
KIT (CONTAINS	BOLT	S AND WASHERS)
L3900200-000	1	2, 3 OR 4
L3900300-000	1	5, 6 OR 7
ITEM NO. 9: SI	JCTIO	N VALVE
L3101HC3-FPP	1	ANY DIGIT
ITEM NO. 10: [DISCHA	RGE VALVE
L3201HC3-FPP	1	ANY DIGIT
ITEM NO. 11: E	BLEED	VALVE
L3300H03-FPP	1	ANY DIGIT
ITEM NO. 12: F	OOT V	ALVE/STRAINER
J40117	1	ANY DIGIT
ITEM NO. 13: II	NJECT	ION VALVE
J41767	1	ANY DIGIT
REPLACEMEN	T FUSE	S
L9707300-000	1	E+ SERIES AND E SERIES PUMPS
Lar 07 300-000		WITH FUSE HOLDER
L9711200-000	1	A+, C, C+ AND E SERIES PUMPS
		WITH PC BOARD MOUNTED FUSE
L9704700-000 L9700700-250	1	SERIES E-DC PUMPS SERIES MP PUMP-CIRCUIT

There is a KOPkit (rebuild kit) available for your pump that includes items $1,\,2,\,5,\,7,\,8,\,9,\,10$ and a bleed valve o-ring

The part number for the KOPkit can be found on your pump data label or you can determine the KOPkit part number from your pump model number by using the fourth, seventh, eigth, ninth and tenth positions for the model string

EXAMPLE:

LACIVII LL.																
Model	L	Р	Н	7	S	Α	-	Р	Н	С	3	-	Χ	Х	Χ	
KOPkit Number				7				Р	Н	С	3					ŀ

= K7PHC3

PHC4 WET END PARTS

The following part numbers are the pump models with liquid end code PHC4 in the model EXAMPLE: LPH7SA-PHC4-XXX

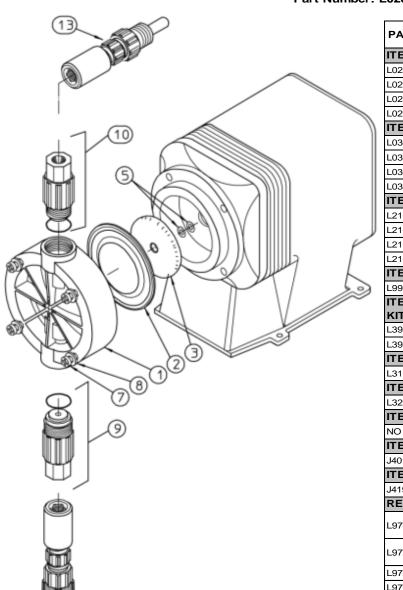
Use the fourth digit in the model number from your pump to identify the part numbers below

EXAMPLE MODEL:

Position	1	2	3	4	5	6	-	7	8	9	10	-	11	12	13
Model:	L	Р	I	7	S	Α	-	Р	Н	С	4	-	Х	Χ	Χ

For example the pump head (ITEM #1) for this pump would be:

Part Number: L0200700-FFP



PART NUMBER	QTY	DIGIT IN POSITION NUMBER FOUR OF THE MODEL NUMBER
ITEM NO. 1: PU	JMP H	EAD (FPP)
L0200400-FPP	1	4
L0200500-FPP	1	5
L0200600-FPP	1	6
L0200700-FPP	1	7
ITEM NO. 2: DI	APHR A	AGM
L0301100-THY	1	4
L0301200-THY	1	5
L0301300-THY	1	6
L0301400-THY	1	7
ITEM NO. 3: DE	FLEC	TION PLATE
L2100400-FPP	1	4
L2100500-FPP	1	5
L2100600-FPP	1	6
L2100700-FPP	1	7
ITEM NO. 5: SH	HIM (0-2	2 REQUIRED)
L9901200-BRS	0-2	ANY DIGIT
ITEM NO. 7 & 8	: PUMI	P HEAD SCREWS AND WASHERS
KIT (CONTAINS	BOLT	'S AND WASHERS)
L3900200-000	1	4
L3900300-000	1	5, 6 OR 7
	1	5, 6 OR 7
L3900300-000 ITEM NO. 9: SU L3101HC4-FPP	JCTION	5, 6 OR 7 VALVE ANY DIGIT
L3900300-000 ITEM NO. 9: SU	JCTION	5, 6 OR 7 VALVE ANY DIGIT
L3900300-000 ITEM NO. 9: SU L3101HC4-FPP ITEM NO. 10: E L3201HC4-FPP	1 JCTION 1 DISCHA	5, 6 OR 7 N VALVE ANY DIGIT RGE VALVE ANY DIGIT
L3900300-000 ITEM NO. 9: SU L3101HC4-FPP ITEM NO. 10: E L3201HC4-FPP ITEM NO. 11: E	1 DISCHA 1 BLEED	5, 6 OR 7 N VALVE ANY DIGIT RGE VALVE ANY DIGIT
L3900300-000 ITEM NO. 9: SU L3101HC4-FPP ITEM NO. 10: E L3201HC4-FPP ITEM NO. 11: E NO BLEED VLAVE	1 JCTION 1 DISCHA	5, 6 OR 7 N VALVE ANY DIGIT RGE VALVE ANY DIGIT VALVE
L3900300-000 ITEM NO. 9: SU L3101HC4-FPP ITEM NO. 10: E L3201HC4-FPP ITEM NO. 11: E NO BLEED VLAVE	1 JCTION 1 DISCHA	5, 6 OR 7 N VALVE ANY DIGIT RGE VALVE ANY DIGIT
L3900300-000 ITEM NO. 9: SU L3101HC4-FPP ITEM NO. 10: E L3201HC4-FPP ITEM NO. 11: E NO BLEED VLAVE ITEM NO. 12: F J40195	1 DISCHAR BLEED TOOT V	5, 6 OR 7 N VALVE ANY DIGIT RGE VALVE ANY DIGIT VALVE ANY DIGIT VALVE/STRAINER ANY DIGIT
L3900300-000 ITEM NO. 9: SU L3101HC4-FPP ITEM NO. 10: E L3201HC4-FPP ITEM NO. 11: E NO BLEED VLAVE ITEM NO. 12: F	1 DISCHAR BLEED TOOT V	5, 6 OR 7 N VALVE ANY DIGIT RGE VALVE ANY DIGIT VALVE ANY DIGIT VALVE/STRAINER ANY DIGIT
L3900300-000 ITEM NO. 9: SU L3101HC4-FPP ITEM NO. 10: E L3201HC4-FPP ITEM NO. 11: E NO BLEED VLAVE ITEM NO. 12: F J40195 ITEM NO. 13: II J41911	JUSCHA 1 SLEED SOOT V 1 NJECT 1	5, 6 OR 7 N VALVE ANY DIGIT RGE VALVE ANY DIGIT VALVE ANY DIGIT VALVE ANY DIGIT ION VALVE ANY DIGIT ANY DIGIT
L3900300-000 ITEM NO. 9: SU L3101HC4-FPP ITEM NO. 10: E L3201HC4-FPP ITEM NO. 11: E NO BLEED VLAVE ITEM NO. 12: F J40195 ITEM NO. 13: II	JUSCHA 1 SLEED SOOT V 1 NJECT 1	5, 6 OR 7 N VALVE ANY DIGIT RGE VALVE ANY DIGIT VALVE ANY DIGIT VALVE ANY DIGIT ION VALVE ANY DIGIT ANY DIGIT
L3900300-000 ITEM NO. 9: SU L3101HC4-FPP ITEM NO. 10: E L3201HC4-FPP ITEM NO. 11: E NO BLEED VLAVE ITEM NO. 12: F J40195 ITEM NO. 13: II J41911	JUSCHA 1 SLEED SOOT V 1 NJECT 1	5, 6 OR 7 N VALVE ANY DIGIT RGE VALVE ANY DIGIT VALVE ALVE/STRAINER ANY DIGIT ION VALVE ANY DIGIT
L3900300-000 ITEM NO. 9: SU L3101HC4-FPP ITEM NO. 10: D L3201HC4-FPP ITEM NO. 11: E NO BLEED VLAVE ITEM NO. 12: F J40195 ITEM NO. 13: II J41911 REPLACEMEN	1 DISCHA 1 BLEED 1 NJECTIVITY 1 T FUSE	5, 6 OR 7 N VALVE ANY DIGIT RGE VALVE ANY DIGIT VALVE ANY DIGIT ION VALVE ANY DIGIT ANY DIGIT S E+ SERIES AND E SERIES PUMPS
L3900300-000 ITEM NO. 9: St L3101HC4-FPP ITEM NO. 10: D L3201HC4-FPP ITEM NO. 11: E NO BLEED VLAVE ITEM NO. 12: F J40195 ITEM NO. 13: II J41911 REPLACEMENT	1 DISCHA 1 BLEED 1 NJECT 1 T FUSE	5, 6 OR 7 N VALVE ANY DIGIT RGE VALVE ANY DIGIT VALVE ALVE/STRAINER ANY DIGIT ION VALVE ANY DIGIT ES E+ SERIES AND E SERIES PUMPS WITH FUSE HOLDER A+, C, C+ AND E SERIES PUMPS

There is a KOPkit (rebuild kit) available for your pump that includes items 1, 2, 5, 7, 8, 9, 10 and a bleed valve o-ring

The part number for the KOPkit can be found on your pump data label or you can determine the KOPkit part number from your pump model number by using the fourth, seventh, eigth, ninth and tenth positions for the model string **EXAMPLE**:

LAAMI LL.																
Model	L	Р	Н	7	S	Α	-	Р	Н	С	4	-	Χ	Χ	Χ	İ
KOPkit Number				7				Р	Н	С	4					-

= K7PHC4

PHCA WET END PARTS

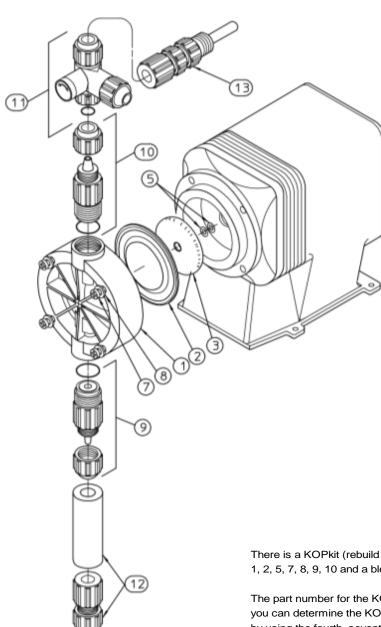
The following part numbers are the pump models with liquid end code PHCA in the model EXAMPLE: LPA2SA-PHCA-XXX

Use the fourth digit in the model number from your pump to identify the part numbers below

EXAMPLE MODEL:

Position	1	2	3	4	5	6	-	7	8	9	10	-	11	12	13
Model:	L	Р	Α	2	S	Α	-	Р	Н	С	Α	-	Χ	Χ	Χ

For example the pump head (ITEM #1) for this pump would be: Part Number: L0200400-FPP



PART NUMBER	QTY	DIGIT IN POSITION NUMBER FOUR OF THE MODEL NUMBER
ITEM NO. 1: PU	MP H	EAD (FPP)
L0200900-FPP	1	2
L0200300-FPP	1	3
L0200400-FPP	1	4
ITEM NO. 2: DIA	PHRA	GM
L0300900-THY	1	2
L0301000-THY	1	3
L0301100-THY	1	4
ITEM NO. 3: DE	FLEC	TION PLATE
L2100200-FPP	1	2
L2100300-FPP	1	3
L2100400-FPP	1	4
ITEM NO. 5: SH	M (0-2	REQUIRED)
L9901200-BRS	0-2	ANY DIGIT
ITEM NO. 7 & 8:	PUM	P HEAD SCREWS AND WASHERS
KIT (CONTAINS	BOLT	S AND WASHERS)
L3900200-000	1	2, 3 OR 4
ITEM NO. 9: SU	CTION	N VALVE
L3101HCA-FPP	1	ANY DIGIT
ITEM NO. 10: DI	SCHA	RGE VALVE
L3201HCA-FPP	1	ANY DIGIT
ITEM NO. 11: BI	FFD	\/AL\/E
		VALVE
L3300H03-FPP	1	ANY DIGIT
L3300H03-FPP	1	
L3300H03-FPP	1	ANY DIGIT
L3300H03-FPP ITEM NO. 12: F(1 DOT V	ANY DIGIT ALVE/STRAINER ANY DIGIT
L3300H03-FPP ITEM NO. 12: F0 J40117	1 DOT V	ANY DIGIT ALVE/STRAINER ANY DIGIT
L3300H03-FPP ITEM NO. 12: FO J40117 ITEM NO. 13: IN	1 DOT V 1 JECT	ANY DIGIT ALVE/STRAINER ANY DIGIT ION VALVE ANY DIGIT
L3300H03-FPP ITEM NO. 12: FC J40117 ITEM NO. 13: IN J41767	1 DOT V 1 JECT	ANY DIGIT ALVE/STRAINER ANY DIGIT ION VALVE ANY DIGIT
L3300H03-FPP ITEM NO. 12: F0 J40117 ITEM NO. 13: IN J41767 REPLACEMENT	1 DOT V 1 JECT	ANY DIGIT ALVE/STRAINER ANY DIGIT ION VALVE ANY DIGIT S E+ SERIES AND E SERIES PUMPS
L3300H03-FPP ITEM NO. 12: F0 J40117 ITEM NO. 13: IN J41767 REPLACEMENT L9707300-000	1 DOT W 1 JECTI 1 FUSE	ANY DIGIT ALVE/STRAINER ANY DIGIT ON VALVE ANY DIGIT S E+ SERIES AND E SERIES PUMPS WITH FUSE HOLDER A+, C, C+ AND E SERIES PUMPS

There is a KOPkit (rebuild kit) available for your pump that includes items 1, 2, 5, 7, 8, 9, 10 and a bleed valve o-ring

The part number for the KOPkit can be found on your pump data label or you can determine the KOPkit part number from your pump model number by using the fourth, seventh, eigth, ninth and tenth positions for the model string **EXAMPLE**:

Model	L	Р	Α	2	S	Α	-	Р	Н	С	Α	-	Χ	Χ	Χ
KOPkit Number				2				Р	Н	С	Α				

= K4PHCA

PHCB WET END PARTS

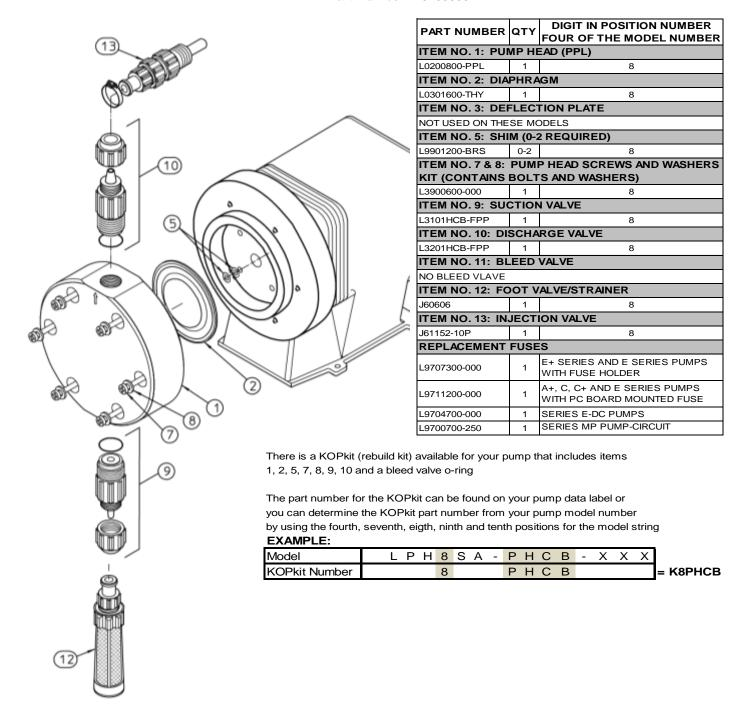
The following part numbers are the pump models with liquid end code PHCB in the model EXAMPLE: LPH8SA-PHCB-XXX

Use the fourth digit in the model number from your pump to identify the part numbers below

EXAMPLE MODEL:

Position	1	2	3	4	5	6	-	7	8	9	10	-	11	12	13
Model:	L	Р	Н	8	ഗ	Α	-	Р	Н	С	В	-	Χ	Χ	Х

For example the pump head (ITEM #1) for this pump would be: Part Number: L0200800-PPL



PHCC WET END PARTS

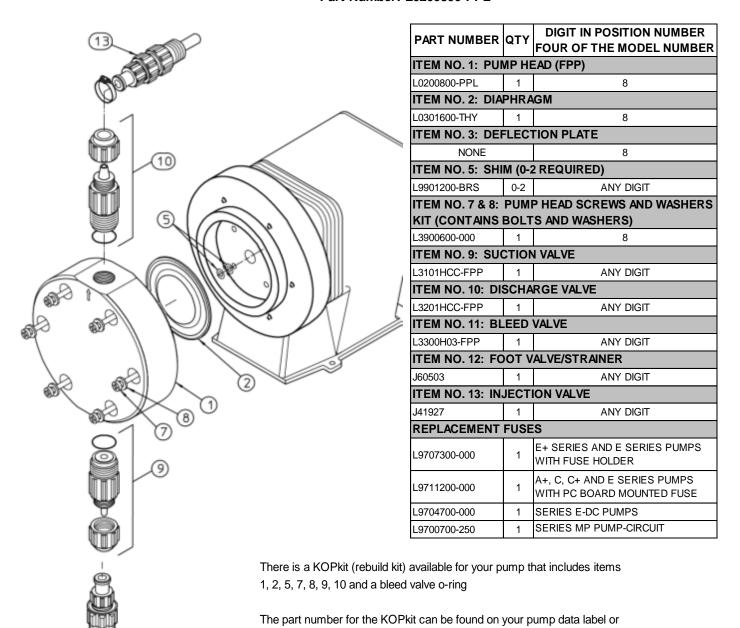
The following part numbers are the pump models with liquid end code PHCC in the model EXAMPLE: LPH8SA-PHCC-XXX

Use the fourth digit in the model number from your pump to identify the part numbers below

EXAMPLE MODEL:

Position	1	2	3	4	5	6	-	7	8	9	10	-	11	12	13
Model:	L	Р	Н	8	S	Α	-	Р	Н	С	С	-	Χ	Χ	Χ

For example the pump head (ITEM #1) for this pump would be: Part Number: L0200800-PPL



EXAMPLE: Model

KOPkit Number

you can determine the KOPkit part number from your pump model number by using the fourth, seventh, eigth, ninth and tenth positions for the model string

- P H C C -

PHCC

= K8PHCC

LPH8SA

8

PTC1 WET END PARTS

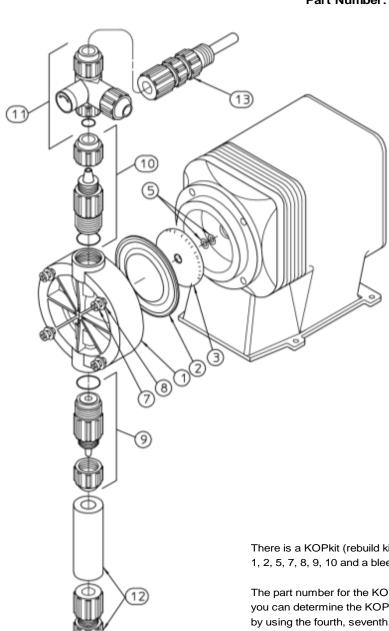
The following part numbers are the pump models with liquid end code PTC1 in the model EXAMPLE: LB64SA-PTC1-XXX

Use the fourth digit in the model number from your pump to identify the part numbers below

EXAMPLE MODEL:

Position	1	2	3	4	5	6	-	7	8	9	10	-	11	12	13
Model:	L	В	6	4	S	Α	-	Р	Т	С	1	-	Χ	Χ	Χ

For example the pump head (ITEM #1) for this pump would be: Part Number: L0200400-FPP



PART NUMBER	OTY	DIGIT IN POSITION NUMBER
PARI NUMBER	QII	FOUR OF THE MODEL NUMBER
ITEM NO. 1: PUI	MP HE	EAD (FPP)
L0200900-FPP	1	2
L0200300-FPP	1	3
L0200400-FPP	1	4
ITEM NO. 2: DIA	PHRA	AGM
L0300900-THY	1	2
L0301000-THY	1	3
L0301100-THY	1	4
ITEM NO. 3: DE	FLEC	TION PLATE
L2100200-FPP	1	2
L2100300-FPP	1	3
L2100400-FPP	1	4
ITEM NO. 5: SHI	IM (0-2	REQUIRED)
L9901200-BRS	0-2	ANY DIGIT
		F HEAD SCREWS AND WASHERS S AND WASHERS) 2, 3 OR 4
KIT (CONTAINS	BOLT 1	2, 3 OR 4
KIT (CONTAINS L3900200-000	BOLT 1	2, 3 OR 4
KIT (CONTAINS L3900200-000 ITEM NO. 9: SU	BOLT 1 CTION	2, 3 OR 4 VALVE ANY DIGIT
KIT (CONTAINS L3900200-000 ITEM NO. 9: SU L3101TC1-FPP	BOLT 1 CTION	2, 3 OR 4 VALVE ANY DIGIT
KIT (CONTAINS L3900200-000 ITEM NO. 9: SU L3101TC1-FPP ITEM NO. 10: DI	BOLT 1 CTION 1 SCHA	2, 3 OR 4 VALVE ANY DIGIT RGE VALVE ANY DIGIT
KIT (CONTAINS L3900200-000 ITEM NO. 9: SUG L3101TC1-FPP ITEM NO. 10: DI L3201TC1-FPP	BOLT 1 CTION 1 SCHA	2, 3 OR 4 VALVE ANY DIGIT RGE VALVE ANY DIGIT
KIT (CONTAINS L3900200-000 ITEM NO. 9: SUI L3101TC1-FPP ITEM NO. 10: DI L3201TC1-FPP ITEM NO. 11: BI L3300T01-FPP	1 1 SCHA 1 -EED 1	2, 3 OR 4 N VALVE ANY DIGIT RGE VALVE ANY DIGIT VALVE
KIT (CONTAINS L3900200-000 ITEM NO. 9: SUI L3101TC1-FPP ITEM NO. 10: DI L3201TC1-FPP ITEM NO. 11: BI L3300T01-FPP	1 1 SCHA 1 -EED 1	2, 3 OR 4 N VALVE ANY DIGIT RGE VALVE ANY DIGIT VALVE ANY DIGIT VALVE ANY DIGIT
KIT (CONTAINS L3900200-000 ITEM NO. 9: SUI L3101TC1-FPP ITEM NO. 10: DI L3201TC1-FPP ITEM NO. 11: BL L3300T01-FPP ITEM NO. 12: FO	1 1 SCHA 1 1	2, 3 OR 4 N VALVE ANY DIGIT RGE VALVE ANY DIGIT VALVE ANY DIGIT ALVE/STRAINER ANY DIGIT
KIT (CONTAINS L3900200-000 ITEM NO. 9: SUC L3101TC1-FPP ITEM NO. 10: DI L3201TC1-FPP ITEM NO. 11: BL L3300T01-FPP ITEM NO. 12: FC J40211	1 1 SCHA 1 1	2, 3 OR 4 N VALVE ANY DIGIT RGE VALVE ANY DIGIT VALVE ANY DIGIT ALVE/STRAINER ANY DIGIT
KIT (CONTAINS L3900200-000 ITEM NO. 9: SUI L3101TC1-FPP ITEM NO. 10: DI L3201TC1-FPP ITEM NO. 11: BL L3300T01-FPP ITEM NO. 12: FC J40211 ITEM NO. 13: IN	BOLT 1 CTION 1 SCHA 1 -EED 1 OOT V 1 JECT	2, 3 OR 4 N VALVE ANY DIGIT RGE VALVE ANY DIGIT VALVE ANY DIGIT VALVE ANY DIGIT ALVE/STRAINER ANY DIGIT ION VALVE ANY DIGIT
KIT (CONTAINS L3900200-000 ITEM NO. 9: SUI L3101TC1-FPP ITEM NO. 10: DI L3201TC1-FPP ITEM NO. 11: BL L3300T01-FPP ITEM NO. 12: FC J40211 ITEM NO. 13: IN J61098	BOLT 1 CTION 1 SCHA 1 -EED 1 OOT V 1 JECT	2, 3 OR 4 N VALVE ANY DIGIT RGE VALVE ANY DIGIT VALVE ANY DIGIT VALVE ANY DIGIT ALVE/STRAINER ANY DIGIT ION VALVE ANY DIGIT
KIT (CONTAINS L3900200-000 ITEM NO. 9: SUI L3101TC1-FPP ITEM NO. 10: DI L3201TC1-FPP ITEM NO. 11: BI L3300T01-FPP ITEM NO. 12: FO J40211 ITEM NO. 13: IN J61098 REPLACEMENT	BOLT 1 CTION 1 SCHA 1 -EED 1 DOT V 1 JECT 1 FUSE	2, 3 OR 4 N VALVE ANY DIGIT RGE VALVE ANY DIGIT VALVE ANY DIGIT ALVE/STRAINER ANY DIGIT ION VALVE ANY DIGIT ES E+ SERIES AND E SERIES PUMPS
KIT (CONTAINS L3900200-000 ITEM NO. 9: SUI L3101TC1-FPP ITEM NO. 10: DI L3201TC1-FPP ITEM NO. 11: BI L3300T01-FPP ITEM NO. 12: FO J40211 ITEM NO. 13: IN J61098 REPLACEMENT L9707300-000	BOLT 1 CTION 1 SCHA 1 -EED 1 DOT V 1 JECT 1 FUSE	2, 3 OR 4 N VALVE ANY DIGIT RGE VALVE ANY DIGIT VALVE ANY DIGIT ALVE/STRAINER ANY DIGIT ION VALVE ANY DIGIT SE E+ SERIES AND E SERIES PUMPS WITH FUSE HOLDER A+, C, C+ AND E SERIES PUMPS

There is a KOPkit (rebuild kit) available for your pump that includes items 1, 2, 5, 7, 8, 9, 10 and a bleed valve o-ring

The part number for the KOPkit can be found on your pump data label or you can determine the KOPkit part number from your pump model number by using the fourth, seventh, eigth, ninth and tenth positions for the model string

EXAMPLE:

Model	L B 6	4 S	Α	-	Р	Т	С	1	-	Χ	Χ	Χ
KOPkit Number		4			Р	Т	С	1				

= K4PTC1

PTC2 WET END PARTS

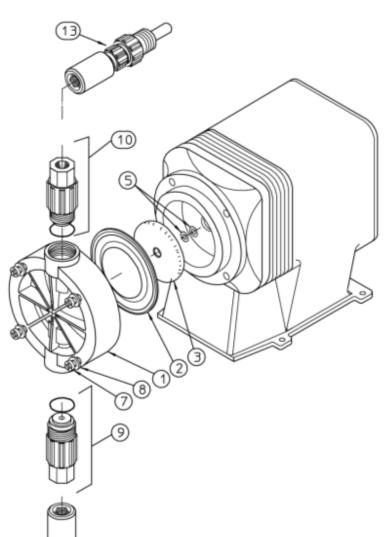
The following part numbers are the pump models with liquid end code PTC2 in the model EXAMPLE: LB64SA-PTC2-XXX

Use the fourth digit in the model number from your pump to identify the part numbers below

EXAMPLE MODEL:

Position	1	2	3	4	5	6	-	7	8	9	10	-	11	12	13
Model:	L	В	6	4	S	Α	-	Р	Т	С	2	-	Х	Х	Χ

For example the pump head (ITEM #1) for this pump would be: Part Number: L0200400-FPP



PART NUMBER	ОТУ	DIGIT IN POSITION NUMBER
	<u> </u>	FOUR OF THE MODEL NUMBER
ITEM NO. 1: PU	MP HE	EAD (FPP)
L0200900-FPP	1	2
L0200300-FPP	1	3
L0200400-FPP	1	4
ITEM NO. 2: DIA	PHRA	MGM
L0300900-THY	1	2
L0301000-THY	1	3
L0301100-THY	1	4
ITEM NO. 3: DE	FLEC	TION PLATE
L2100200-FPP	1	2
L2100300-FPP	1	3
L2100400-FPP	1	4
ITEM NO. 5: SH	IM (0-2	2 REQUIRED)
L9901200-BRS	0-2	ANY DIGIT
		P HEAD SCREWS AND WASHERS
L3900200-000	BOLI 1	S AND WASHERS)
ITEM NO. 9: SU		2, 3 OR 4
L3101TC2-FPP	1	
ITEM NO. 10: DI		ANY DIGIT
L3201TC2-FPP	3CHA	
		ANY DIGIT
ITEM NO. 11: BI	LEED	VALVE
NO BLEED VALVE	OT 1	ALVE OTRAINER
	1	ALVE/STRAINER
J40179	1	ANY DIGIT
ITEM NO. 13: IN	1	
J41944	1	ANY DIGIT
REPLACEMENT	FUSE	S
L9707300-000	1	E+ SERIES AND E SERIES PUMPS WITH FUSE HOLDER
L9711200-000	1	A+, C, C+ AND E SERIES PUMPS WITH PC BOARD MOUNTED FUSE
L9711200-000 L9704700-000	1	1 ' '

There is a KOPkit (rebuild kit) available for your pump that includes items 1, 2, 5, 7, 8, 9, 10 and a bleed valve o-ring

The part number for the KOPkit can be found on your pump data label or you can determine the KOPkit part number from your pump model number by using the fourth, seventh, eigth, ninth and tenth positions for the model string

LAAMI LL.															
Model	L	В	6	4	S	Α	-	Р	Т	С	2	-	Χ	Χ	Χ
KOPkit Number				4				Р	Т	С	2				

= K4PTC2

PTC3 WET END PARTS

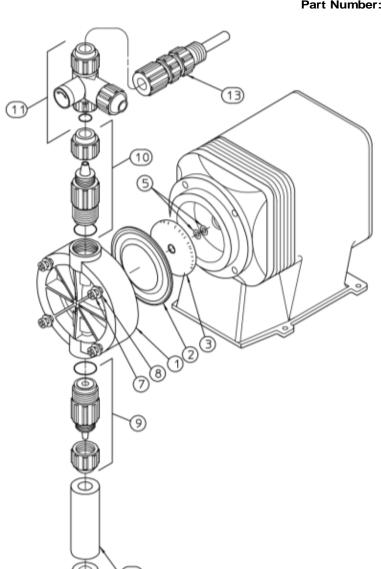
The following part numbers are the pump models with liquid end code PTC3 in the model EXAMPLE: LPH7SA-PTC3-XXX

Use the fourth digit in the model number from your pump to identify the part numbers below

EXAMPLE MODEL:

Position	1	2	3	4	5	6	-	7	8	9	10	-	11	12	13
Model:	L	Р	Н	7	ഗ	Α	-	Р	Т	С	3	-	Χ	Χ	Χ

For example the pump head (ITEM #1) for this pump would be: Part Number: L0200700-FPP



PART NUMBER	QTY	DIGIT IN POSITION NUMBER FOUR OF THE MODEL NUMBER
ITEM NO. 1: PU	ЈМР Н	EAD (FPP)
L0200400-FPP	1	4
L0200500-FPP	1	5
L0200600-FPP	1	6
L0200700-FPP	1	7
ITEM NO. 2: DI	APHR A	AGM
L0301100-THY	1	4
L0301200-THY	1	5
L0301300-THY	1	6
L0301400-THY	1	7
ITEM NO. 3: DE	FLEC	TION PLATE
L2100400-FPP	1	4
L2100500-FPP	1	5
L2100600-FPP	1	6
L2100700-FPP	1	7
ITEM NO. 5: SH	IIM (0-2	2 REQUIRED)
L9901200-BRS	0-2	ANY DIGIT
KIT (CONTAINS	BOLT	P HEAD SCREWS AND WASHERS S AND WASHERS)
KIT (CONTAINS L3900200-000	BOLT 1	S AND WASHERS)
KIT (CONTAINS L3900200-000 L3900300-000	1 1	4 5, 6 OR 7
KIT (CONTAINS L3900200-000	1 1	5, 6 OR 7
KIT (CONTAINS L3900200-000 L3900300-000 ITEM NO. 9: SU L3101TC3-FPP	1 1 JCTION	5, 6 OR 7 ANY DIGIT
KIT (CONTAINS L3900200-000 L3900300-000 ITEM NO. 9: SL L3101TC3-FPP ITEM NO. 10: D	1 1 JCTION	5 AND WASHERS) 4 5, 6 OR 7 VALVE ANY DIGIT RGE VALVE
KIT (CONTAINS L3900200-000 L3900300-000 ITEM NO. 9: SU L3101TC3-FPP ITEM NO. 10: D L3201TC3-FPP	BOLT 1 1 JCTION 1 DISCHA	5 AND WASHERS) 4 5, 6 OR 7 VALVE ANY DIGIT RGE VALVE ANY DIGIT
KIT (CONTAINS L3900200-000 L3900300-000 ITEM NO. 9: SU L3101TC3-FPP ITEM NO. 10: D L3201TC3-FPP ITEM NO. 11: E	BOLT 1 1 JCTION 1 DISCHA	S AND WASHERS) 4 5, 6 OR 7 N VALVE ANY DIGIT RGE VALVE ANY DIGIT VALVE
KIT (CONTAINS L3900200-000 L3900300-000 ITEM NO. 9: SU L3101TC3-FPP ITEM NO. 10: D L3201TC3-FPP ITEM NO. 11: E L3300T03-FPP	BOLT 1 1 JCTION 1 DISCHA	AND WASHERS) 4 5, 6 OR 7 N VALVE ANY DIGIT RGE VALVE ANY DIGIT VALVE ANY DIGIT
KIT (CONTAINS L3900200-000 L3900300-000 ITEM NO. 9: SU L3101TC3-FPP ITEM NO. 10: D L3201TC3-FPP ITEM NO. 11: E L3300T03-FPP	BOLT 1 1 JCTION 1 DISCHA	AND WASHERS) 4 5, 6 OR 7 N VALVE ANY DIGIT ARGE VALVE ANY DIGIT VALVE ANY DIGIT VALVE ANY DIGIT VALVE/STRAINER
KIT (CONTAINS L3900200-000 L3900300-000 ITEM NO. 9: SU L3101TC3-FPP ITEM NO. 10: D L3201TC3-FPP ITEM NO. 11: B L3300T03-FPP ITEM NO. 12: F	BOLT 1 1 1 DISCHA BLEED 1 COOT V	AND WASHERS) 4 5, 6 OR 7 N VALVE ANY DIGIT ANY DIGIT VALVE ANY DIGIT VALVE ANY DIGIT ANY DIGIT ANY DIGIT ANY DIGIT ANY DIGIT
KIT (CONTAINS L3900200-000 L3900300-000 ITEM NO. 9: SU L3101TC3-FPP ITEM NO. 10: D L3201TC3-FPP ITEM NO. 11: B L3300T03-FPP ITEM NO. 12: F J40212	BOLT 1 1 1 DISCHA BLEED 1 COOT V	AND WASHERS) 4 5, 6 OR 7 N VALVE ANY DIGIT ANY DIGIT VALVE ANY DIGIT VALVE ANY DIGIT ANY DIGIT ANY DIGIT ANY DIGIT ANY DIGIT
KIT (CONTAINS L3900200-000 L3900300-000 ITEM NO. 9: SU L3101TC3-FPP ITEM NO. 10: D L3201TC3-FPP ITEM NO. 11: E L3300T03-FPP ITEM NO. 12: F J40212 ITEM NO. 13: II	B BOLT 1 1 JCTION 1 1 DISCHA 1 SLEED 1 OOT V 1 NJECT	AND WASHERS) 4 5, 6 OR 7 N VALVE ANY DIGIT RGE VALVE ANY DIGIT VALVE ANY DIGIT VALVE/STRAINER ANY DIGIT ION VALVE ANY DIGIT
KIT (CONTAINS L3900200-000 L3900300-000 ITEM NO. 9: SU L3101TC3-FPP ITEM NO. 10: D L3201TC3-FPP ITEM NO. 11: E L3300T03-FPP ITEM NO. 12: F J40212 ITEM NO. 13: II J41872	B BOLT 1 1 JCTION 1 1 DISCHA 1 SLEED 1 OOT V 1 NJECT	ANY DIGIT ES E+ SERIES AND E SERIES PUMPS
KIT (CONTAINS L3900200-000 L3900300-000 ITEM NO. 9: SU L3101TC3-FPP ITEM NO. 10: D L3201TC3-FPP ITEM NO. 11: E L3300T03-FPP ITEM NO. 12: F J40212 ITEM NO. 13: II J41872 REPLACEMENT	BLEED 1 SLEED	ANY DIGIT S E+ SERIES AND E SERIES PUMPS WITH FUSE HOLDER A+, C, C+ AND E SERIES PUMPS
KIT (CONTAINS L3900200-000 L3900300-000 ITEM NO. 9: SU L3101TC3-FPP ITEM NO. 10: D L3201TC3-FPP ITEM NO. 11: E L3300T03-FPP ITEM NO. 12: F J40212 ITEM NO. 13: II J41872 REPLACEMENT	BLEED 1 SLEED	ANY DIGIT S E+ SERIES AND E SERIES PUMPS WITH FUSE HOLDER

There is a KOPkit (rebuild kit) available for your pump that includes items 1, 2, 5, 7, 8, 9, 10 and a bleed valve o-ring

The part number for the KOPkit can be found on your pump data label or you can determine the KOPkit part number from your pump model number by using the fourth, seventh, eigth, ninth and tenth positions for the model string

Model	L	Р	Н	7	S	Α	-	Р	Т	С	3	-	Χ	Χ	Χ	
KOPkit Number				7				Р	Т	С	3					= K7PTC3

PTC4 WET END PARTS

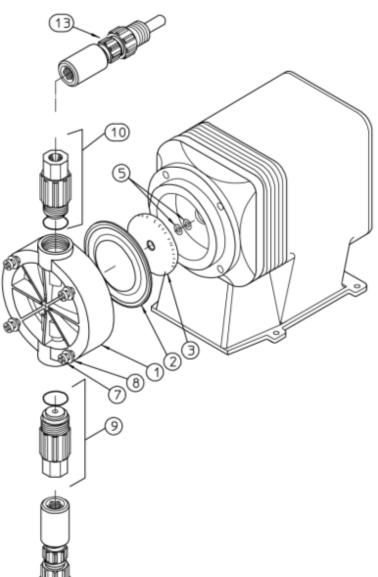
The following part numbers are the pump models with liquid end code PTC4 in the model EXAMPLE: LPH7SA-PTC4-XXX

Use the fourth digit in the model number from your pump to identify the part numbers below

EXAMPLE MODEL:

Position	1	2	3	4	5	6	-	7	8	9	10	-	11	12	13
Model:	L	Р	I	7	S	Α	-	Р	Т	С	4	-	Χ	Х	Х

For example the pump head (ITEM #1) for this pump would be: Part Number: L0200700-FPP



		DIGIT IN POSITION NUMBER
PART NUMBER	QTY	FOUR OF THE MODEL NUMBER
ITEM NO. 1: PU	JMP HE	EAD (FPP)
L0200400-FPP	1	4
L0200500-FPP	1	5
L0200600-FPP	1	6
L0200700-FPP	1	7
ITEM NO. 2: DI	APHR A	AGM
L0301100-THY	1	4
L0301200-THY	1	5
L0301300-THY	1	6
L0301400-THY	1	7
ITEM NO. 3: DE	FLEC	TION PLATE
L2100400-FPP	1	4
L2100500-FPP	1	5
L2100600-FPP	1	6
L2100700-FPP	1	7
ITEM NO. 5: SH	IIM (0-2	REQUIRED)
L9901200-BRS	0-2	ANY DIGIT
ITEM NO. 7 & 8	: PUMI	P HEAD SCREWS AND WASHERS
KIT (CONTAINS	BOLT	S AND WASHERS)
L3900200-000	1	2. 3 OR 4
20000200 000		2, 3 01(4
L3900300-000	1	5, 6 OR 7
	1	5, 6 OR 7
L3900300-000	1	5, 6 OR 7
L3900300-000 ITEM NO. 9: SU	1 JCTION	5, 6 OR 7 VALVE ANY DIGIT
L3900300-000 ITEM NO. 9: SU L3101TC4-FPP	1 JCTION	5, 6 OR 7 N VALVE ANY DIGIT
L3900300-000 ITEM NO. 9: SL L3101TC4-FPP ITEM NO. 10: D	1 JCTION 1 DISCHA	5, 6 OR 7 N VALVE ANY DIGIT RGE VALVE ANY DIGIT
L3900300-000 ITEM NO. 9: SU L3101TC4-FPP ITEM NO. 10: D L3201TC4-FPP	1 JICTION 1 JISCHA	5, 6 OR 7 N VALVE ANY DIGIT RGE VALVE ANY DIGIT
L3900300-000 ITEM NO. 9: SU L3101TC4-FPP ITEM NO. 10: D L3201TC4-FPP ITEM NO. 11: B NO BLEED VALVE	1 JCTION 1 DISCHA	5, 6 OR 7 N VALVE ANY DIGIT RGE VALVE ANY DIGIT
L3900300-000 ITEM NO. 9: SU L3101TC4-FPP ITEM NO. 10: D L3201TC4-FPP ITEM NO. 11: B NO BLEED VALVE	1 JCTION 1 DISCHA	5, 6 OR 7 N VALVE ANY DIGIT RGE VALVE ANY DIGIT VALVE
L3900300-000 ITEM NO. 9: SU L3101TC4-FPP ITEM NO. 10: D L3201TC4-FPP ITEM NO. 11: B NO BLEED VALVE ITEM NO. 12: F	1 DICTION 1 DISCHA 1 BLEED 5 OOT V	5, 6 OR 7 N VALVE ANY DIGIT RGE VALVE ANY DIGIT VALVE ALVE/STRAINER ANY DIGIT
L3900300-000 ITEM NO. 9: SU L3101TC4-FPP ITEM NO. 10: D L3201TC4-FPP ITEM NO. 11: B NO BLEED VALVE ITEM NO. 12: F J40179	1 DICTION 1 DISCHA 1 BLEED 5 OOT V	5, 6 OR 7 N VALVE ANY DIGIT RGE VALVE ANY DIGIT VALVE ALVE/STRAINER ANY DIGIT
L3900300-000 ITEM NO. 9: SU L3101TC4-FPP ITEM NO. 10: D L3201TC4-FPP ITEM NO. 11: B NO BLEED VALVE ITEM NO. 12: F J40179 ITEM NO. 13: IN	1 JICTION 1 SISCHA 1 SLEED 5 OOT V 1 NJECT	5, 6 OR 7 N VALVE ANY DIGIT RGE VALVE ANY DIGIT VALVE ALVE/STRAINER ANY DIGIT ION VALVE ANY DIGIT
L3900300-000 ITEM NO. 9: SU L3101TC4-FPP ITEM NO. 10: D L3201TC4-FPP ITEM NO. 11: B NO BLEED VALVE ITEM NO. 12: F J40179 ITEM NO. 13: IN J41944	1 JICTION 1 SISCHA 1 SLEED 5 OOT V 1 NJECT	5, 6 OR 7 N VALVE ANY DIGIT RGE VALVE ANY DIGIT VALVE ALVE/STRAINER ANY DIGIT ION VALVE ANY DIGIT
L3900300-000 ITEM NO. 9: SU L3101TC4-FPP ITEM NO. 10: D L3201TC4-FPP ITEM NO. 11: B NO BLEED VALVE ITEM NO. 12: F J40179 ITEM NO. 13: IN J41944 REPLACEMENT	1 DISCHA 1 SLEED 1 SLE	5, 6 OR 7 N VALVE ANY DIGIT RGE VALVE ANY DIGIT VALVE ALVE/STRAINER ANY DIGIT ION VALVE ANY DIGIT ES E+ SERIES AND E SERIES PUMPS
L3900300-000 ITEM NO. 9: SU L3101TC4-FPP ITEM NO. 10: D L3201TC4-FPP ITEM NO. 11: B NO BLEED VALVE ITEM NO. 12: F J40179 ITEM NO. 13: IN J41944 REPLACEMENT	1 DISCHA 1 BLEED 1 NJECT 1 T FUSE	5, 6 OR 7 N VALVE ANY DIGIT RGE VALVE ANY DIGIT VALVE ANY DIGIT ION VALVE ANY DIGIT S E+ SERIES AND E SERIES PUMPS WITH FUSE HOLDER A+, C, C + AND E SERIES PUMPS

There is a KOPkit (rebuild kit) available for your pump that includes items 1, 2, 5, 7, 8, 9, 10 and a bleed valve o-ring

The part number for the KOPkit can be found on your pump data label or you can determine the KOPkit part number from your pump model number by using the fourth, seventh, eigth, ninth and tenth positions for the model string **EXAMPLE:**

Model	L	Р	Н	7	S	Α	-	Р	Т	С	4	-	Χ	Χ	Χ	
KOPkit Number				7				Р	Т	С	4					= K7PTC4

PTC5 WET END PARTS

The following part numbers are the pump models with liquid end code PTC5 in the model EXAMPLE: LPH7SA-PTC5-XXX

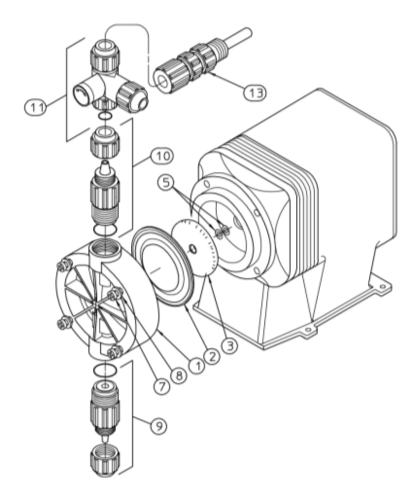
Use the fourth digit in the model number from your pump to identify the part numbers below

EXAMPLE MODEL:

Position	1	2	3	4	5	6	-	7	8	9	10	-	11	12	13
Model:	L	Р	Н	7	S	Α	-	Р	Т	С	5	-	Χ	Х	Х

For example the pump head (ITEM #1) for this pump would be:

Part Number: L0200700-FPP



There is a KOPkit (rebuild kit) available for your pump that includes items 1, 2, 5, 7, 8, 9, 10 and a bleed valve o-ring

The part number for the KOPkit can be found on your pump data label or you can determine the KOPkit part number from your pump model number by using the fourth, seventh, eigth, ninth and tenth positions for the model string **EXAMPLE**:

Model	L	Р	Н	7	S	Α	-	Р	Т	С	5	-	Χ	Χ	Χ	
KOPkit Number				7				Р	Т	С	5					= K7PTC5

PART NUMBER	QTY	DIGIT IN POSITION NUMBER FOUR OF THE MODEL NUMBER
ITEM NO. 1: PUI	MP HE	AD (FPP)
L0200200-FPP	1	2
L0200300-FPP	1	3
L0200400-FPP	1	4
L0200500-FPP	1	5
L0200600-FPP	1	6
L0200700-FPP	1	7
ITEM NO. 2: DIA	PHRA	GM
L0300900-THY	1	2
L0301000-THY	1	3
L0301100-THY	1	4
L0301200-THY	1	5
L0301300-THY	1	6
L0301400-THY	1	7
ITEM NO. 3: DEF	LEC	TION PLATE
L2100200-FPP	1	2
L2100300-FPP	1	3
L2100400-FPP	1	4
L2100500-FPP	1	5
L2100600-FPP	1	6
L2100700-FPP	1	7
ITEM NO. 5: SHI	M (0-2	REQUIRED)
L9901200-BRS	0-2	ANY DIGIT
		P HEAD SCREWS AND WASHERS 'S AND WASHERS)
L3900200-000	1	2, 3 OR 4
L3900300-000	1	5, 6 OR 7
ITEM NO. 9: SUC	CTION	VALVE
L3101TC7-FPP	1	ANY DIGIT
ITEM NO. 10: DI	SCHA	RGE VALVE
L3201TC5-FPP	1	ANY DIGIT
ITEM NO. 11: BL	EED	VALVE
L3300T03-FPP	1	ANY DIGIT
ITEM NO. 12: FC	OT V	ALVE/STRAINER
NO FOOT VALVE		
ITEM NO. 13: IN	JECT	ION VALVE
J41872	1	ANY DIGIT
REPLACEMENT	FUSE	S
L9707300-000	1	E+ SERIES AND E SERIES PUMPS WITH FUSE HOLDER
L9711200-000	1	A +, C, C+ AND E SERIES PUMPS WITH PC BOARD MOUNTED FUSE
L9704700-000	1	SERIES E-DC PUMPS
L9700700-250	1	SERIES MP PUMP-CIRCUIT

PTC7 WET END PARTS

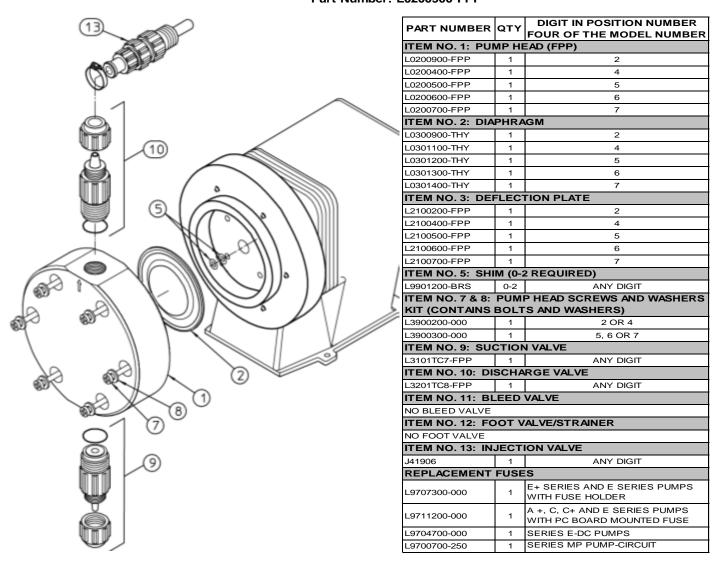
The following part numbers are the pump models with liquid end code PTC7 in the model EXAMPLE: LPA2MA-PTC7-XXX

Use the fourth digit in the model number from your pump to identify the part numbers below

EXAMPLE MODEL:

Position	1	2	3	4	5	6	-	7	8	9	10	-	11	12	13
Model:	L	Р	Α	2	М	Α	-	Р	Т	С	7	-	Χ	Χ	Χ

For example the pump head (ITEM #1) for this pump would be: Part Number: L0200900-FPP



There is a KOPkit (rebuild kit) available for your pump that includes items 1, 2, 5, 7, 8, 9, 10 and a bleed valve o-ring

The part number for the KOPkit can be found on your pump data label or you can determine the KOPkit part number from your pump model number by using the fourth, seventh, eigth, ninth and tenth positions for the model string

Model	LPA2	M A -	P T C 7	- X X X
KOPkit Number	2		P T C 7	

PTC8 WET END PARTS

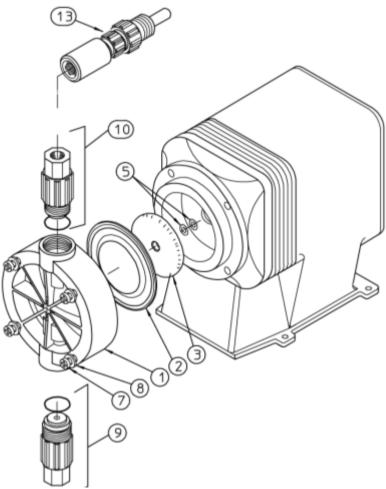
The following part numbers are the pump models with liquid end code PTC8 in the model EXAMPLE: LPH8SA-PTC8-XXX

Use the fourth digit in the model number from your pump to identify the part numbers below $% \left(1\right) =\left(1\right) \left(1$

EXAMPLE MODEL:

Position	1	2	3	4	5	6	-	7	8	9	10	-	11	12	13
Model:	L	Р	Н	8	S	Α	-	Р	Т	С	8	-	Χ	Χ	Χ

For example the pump head (ITEM #1) for this pump would be: Part Number: L0200800-PPL



	1	
PART NUMBER	QTY	DIGIT IN POSITION NUMBER FOUR OF THE MODEL NUMBER
ITEM NO. 1: PUI	ир не	
L0200300-FPP	1	3
L0200400-FPP	1	4
L0200400-FPP	1	5
L0200600-FPP	1	6
L0200000-FFF	1	7
L0200700-111	1	8
ITEM NO. 2: DIA		_
L0301000-THY	1	3
L0301100-THY	1	4
L0301100-THY	1	5
L0301200-THY	1	6
L0301300-THY	1	7
L0301400-THY	1	8
ITEM NO. 3: DEI		_
L2100300-FPP	1	3
L2100300-FFF	1	4
L2100500-FPP	1	5
L2100500-FPP	1	6
		-
L2100700-FPP	1	7
NOT USED ITEM NO. 5: SHI	1	8 BEOLUBED)
		•
L9901200-BRS	0-2	ANY DIGIT P HEAD SCREWS AND WASHERS
		S AND WASHERS)
L3900200-000	1	3 OR 4
L3900300-000	1	5, 6 OR 7
L3900600-000	1	8
ITEM NO. 9: SU		ŭ
L3101TC87-FPP	1	ANY DIGIT
ITEM NO. 10: DI		
L3201TC8-FPP	1	ANY DIGIT
ITEM NO. 11: BL	FED	
NO BLEED VALVE	LLD	VALVE
	OT V	ALVE/STRAINER
NO FOOT VALVE	<i>/</i> 01 v	ALVE/31 KAINEK
ITEM NO. 13: IN	IECT	ION VALVE
J41906	1	ANY DIGIT
REPLACEMENT		
KEFLACEWIENT	. 036	E+ SERIES AND E SERIES PUMPS
L9707300-000	1	WITH FUSE HOLDER
L9711200-000	1	A+, C, C+ AND E SERIES PUMPS WITH PC BOARD MOUNTED FUSE
L9704700-000	1	SERIES E-DC PUMPS
L9700700-250	1	SERIES MP PUMP-CIRCUIT

There is a KOPkit (rebuild kit) available for your pump that includes items 1, 2, 5, 7, 8, 9, 10 and a bleed valve o-ring

The part number for the KOPkit can be found on your pump data label or you can determine the KOPkit part number from your pump model number by using the fourth, seventh, eigth, ninth and tenth positions for the model string

Model	LPH8	SA-	PTC	8	-	Χ	Χ	Χ
KOPkit Number	8		РТС	8				

PTCA WET END PARTS

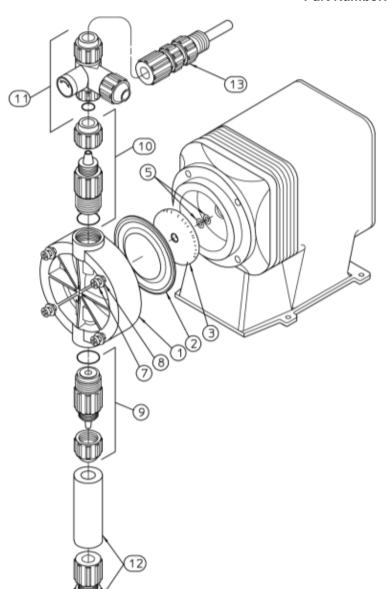
The following part numbers are the pump models with liquid end code PTCA in the model EXAMPLE: LB02SA-PTCA-XXX

Use the fourth digit in the model number from your pump to identify the part numbers below

EXAMPLE MODEL:

Position	1	2	3	4	5	6	-	7	8	9	10	-	11	12	13
Model:	L	В	0	2	S	Α	-	Р	Т	С	Α	-	Χ	Χ	Χ

For example the pump head (ITEM #1) for this pump would be: Part Number: L0200900-FPP



		DIGIT IN POSITION NUMBER
PART NUMBER	QTY	FOUR OF THE MODEL NUMBER
ITEM NO. 1: PUN	NP HE	
L0200900-FPP	1	2
L0200300-FPP	1	3
L0200400-FPP	1	4
ITEM NO. 2: DIA	PHRA	GM
L0300900-THY	1	2
L0301000-THY	1	3
L0301100-THY	1	4
ITEM NO. 3: DEF	LECT	ION PLATE
L2100200-FPP	1	2
L2100300-FPP	1	3
L2100400-FPP	1	4
ITEM NO. 5: SHI	M (0-2	REQUIRED)
L9901200-BRS	0-2	ANY DIGIT
ITEM NO. 7 & 8:	PUMI	P HEAD SCREWS AND
WASHERS KIT (CONT	AINS BOLTS AND WASHERS)
L3900200-000	1	2, 3 OR 4
ITEM NO. 9: SUC	CTION	VALVE
L3101TCE-FPP	1	ANY DIGIT
ITEM NO. 10: DI	SCHA	RGE VALVE
L3201TCE-FPP	1	ANY DIGIT
ITEM NO. 11: BL	EED \	/ALVE
L3300T03-FPP	1	ANY DIGIT
ITEM NO. 12: FO	OT V	ALVE/STRAINER
J40212	1	ANY DIGIT
ITEMANIO 40 INI		
ITEM NO. 13: IN	JECTI	ON VALVE
J41872	1	ANY DIGIT
	1	ANY DIGIT
J41872	1	ANY DIGIT S E+ SERIES AND E SERIES PUMPS
J41872 REPLACEMENT	1 FUSES	ANY DIGIT S E+ SERIES AND E SERIES PUMPS WITH FUSE HOLDER
J41872 REPLACEMENT	1 FUSES	ANY DIGIT S E+ SERIES AND E SERIES PUMPS
J41872 REPLACEMENT L9707300-000	1 FUSES	ANY DIGIT S E+ SERIES AND E SERIES PUMPS WITH FUSE HOLDER A+, C, C+ AND E SERIES PUMPS

There is a KOPkit (rebuild kit) available for your pump that includes items 1, 2, 5, 7, 8, 9, 10 and a bleed valve o-ring

The part number for the KOPkit can be found on your pump data label or you can determine the KOPkit part number from your pump model number by using the fourth, seventh, eigth, ninth and tenth positions for the model string

Model	L	В	0	2	S	Α	-	Р	Т	С	Α	-	Χ	Χ	Χ	
KOPkit Number				2				Р	Т	С	Α					= K2PTCA

PTCB WET END PARTS

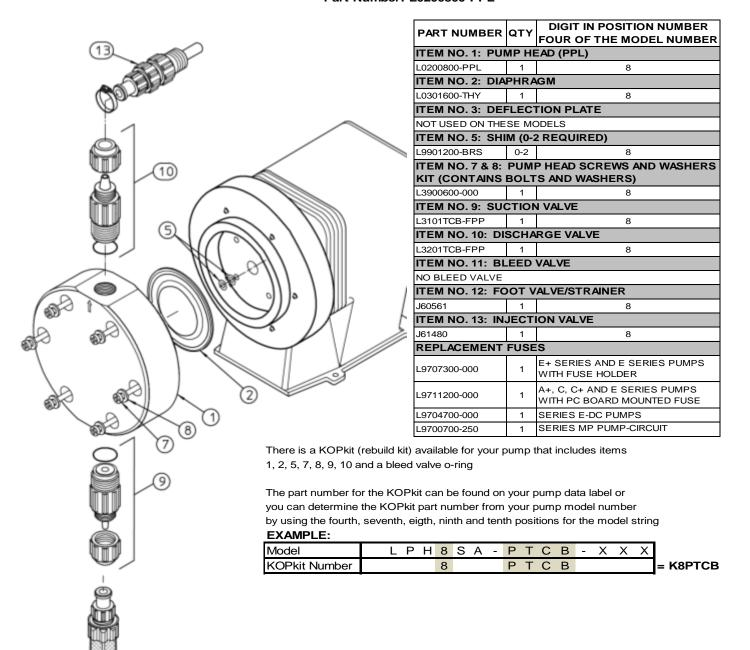
The following part numbers are the pump models with liquid end code PTCB in the model EXAMPLE: LPH8SA-PTCB-XXX

Use the fourth digit in the model number from your pump to identify the part numbers below

EXAMPLE MODEL:

Position	1	2	3	4	5	6	-	7	8	9	10	-	11	12	13
Model:	L	Р	Н	8	S	Α	-	Р	Т	С	В	-	Χ	Χ	Χ

For example the pump head (ITEM #1) for this pump would be: Part Number: L0200800-PPL



PTCC WET END PARTS

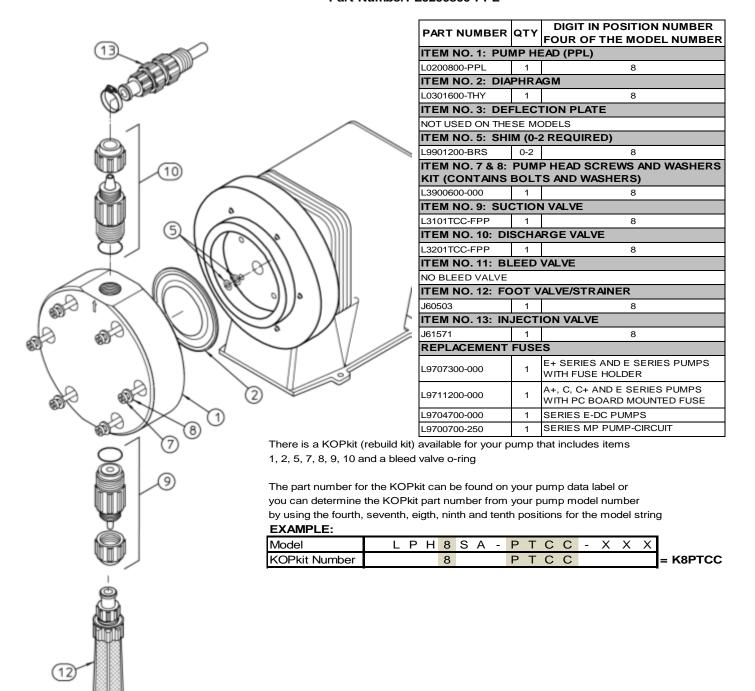
The following part numbers are the pump models with liquid end code PTCC in the model EXAMPLE: LPH8SA-PTCC-XXX

Use the fourth digit in the model number from your pump to identify the part numbers below

EXAMPLE MODEL:

Position	1	2	3	4	5	6	-	7	8	9	10	-	11	12	13
Model:	L	Р	Н	8	S	Α	-	Р	Т	С	С	-	Χ	Χ	Х

For example the pump head (ITEM #1) for this pump would be: Part Number: L0200800-PPL



PTCE WET END PARTS

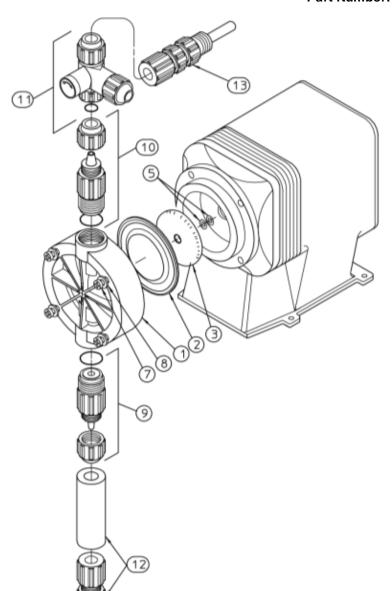
The following part numbers are the pump models with liquid end code PTCE in the model EXAMPLE: LB02SA-PTCE-XXX

Use the fourth digit in the model number from your pump to identify the part numbers below

EXAMPLE MODEL:

Position	1	2	3	4	5	6	-	7	8	9	10	-	11	12	13
Model:	L	В	0	2	S	Α	-	Р	Т	С	Е	-	Χ	Χ	Χ

For example the pump head (ITEM #1) for this pump would be: Part Number: L0200900-FPP



PART NUMBER	QTY	DIGIT IN POSITION NUMBER FOUR OF THE MODEL NUMBER
ITEM NO. 1: PUN	/IP HE	AD (FPP)
L0200900-FPP	1	2
L0200300-FPP	1	3
L0200400-FPP	1	4
ITEM NO. 2: DIAI	PHRA	GM
L0300900-THY	1	2
L0301000-THY	1	3
L0301100-THY	1	4
ITEM NO. 3: DEF	LECT	ION PLATE
L2100200-FPP	1	2
L2100300-FPP	1	3
L2100400-FPP	1	4
ITEM NO. 5: SHII	M (0-2	2 REQUIRED)
L9901200-BRS	0-2	ANY DIGIT
		P HEAD SCREWS AND AINS BOLTS AND WASHERS)
L3900200-000	1	2, 3 OR 4
ITEM NO. 9: SUC	TION	VALVE
L3101TCE-FPP	1	ANY DIGIT
ITEM NO. 10: DIS	SCHA	RGE VALVE
L3201TCE-FPP	1	ANY DIGIT
ITEM NO. 11: BL	EED \	/ALVE
L3300T03-FPP	1	ANY DIGIT
ITEM NO. 12: FO	OT V	ALVE/STRAINER
J40212	1	ANY DIGIT
ITEM NO. 13: IN.	JECTI	ON VALVE
J41872	1	ANY DIGIT
REPLACEMENT I	FUSE	S
L9707300-000	1	E+ SERIES AND E SERIES PUMPS WITH FUSE HOLDER
L9711200-000	1	A+, C, C+ AND E SERIES PUMPS WITH PC BOARD MOUNTED FUSE
L9704700-000	1	SERIES E-DC PUMPS
L9700700-250	1	SERIES MP PUMP-CIRCUIT BREAKER

There is a KOPkit (rebuild kit) available for your pump that includes items 1, 2, 5, 7, 8, 9, 10 and a bleed valve o-ring

The part number for the KOPkit can be found on your pump data label or you can determine the KOPkit part number from your pump model number by using the fourth, seventh, eigth, ninth and tenth positions for the model string **EXAMPLE**:

																_
Model	L	В	0	2	S	Α	-	Р	Т	С	Ε	-	Χ	Χ	Χ	
KOPkit Number				2				Р	Т	С	Е					= K

PTCG WET END PARTS

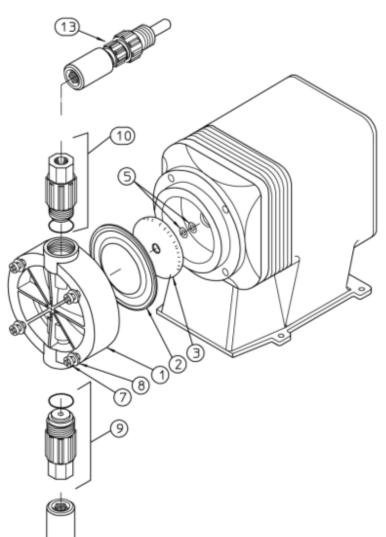
The following part numbers are the pump models with liquid end code PTCG in the model EXAMPLE: LPB2SA-PTCG-XXX

Use the fourth digit in the model number from your pump to identify the part numbers below

EXAMPLE MODEL:

Position	1	2	3	4	5	6	-	7	8	9	10	-	11	12	13
Model:	L	Р	В	2	S	Α	-	Р	Т	С	G	-	Χ	Χ	Χ

For example the pump head (ITEM #1) for this pump would be: Part Number: L0200900-FPP



PART NUMBER QTY FOUR OF THE	SITION NUMBER MODEL NUMBER 2 3 4 2 3 4 2 3 4
FOUR OF THE ITEM NO. 1: PUMP HEAD (FPP) L0200900-FPP	2 3 4 2 3 4 2 3
L0200900-FPP 1 L0200300-FPP 1 L0200400-FPP 1 ITEM NO. 2: DIAPHRAGM L0300900-THY 1 L0301100-THY 1 L0301100-THY 1 ITEM NO. 3: DEFLECTION PLATE L2100200-FPP 1 L2100300-FPP 1 L2100400-FPP 1 ITEM NO. 5: SHIM (0-2 REQUIRED) L9901200-BRS 0-2 AN ITEM NO. 7 & 8: PUMP HEAD SCREV KIT (CONTAINS BOLTS AND WASHE L3900200-000 1 2, ITEM NO. 9: SUCTION VALVE L3101TCG-FPP 1 AN	3 4 2 3 4 2 2 3
L0200300-FPP 1 L0200400-FPP 1 ITEM NO. 2: DIAPHRAGM L0300900-THY 1 L0301000-THY 1 L0301100-THY 1 ITEM NO. 3: DEFLECTION PLATE L2100200-FPP 1 L2100300-FPP 1 L2100400-FPP 1 ITEM NO. 5: SHIM (0-2 REQUIRED) L9901200-BRS 0-2 AN ITEM NO. 7 & 8: PUMP HEAD SCREV KIT (CONTAINS BOLTS AND WASHE L3900200-000 1 2, ITEM NO. 9: SUCTION VALVE L3101TCG-FPP 1 AN	3 4 2 3 4 2 2 3
L0200400-FPP 1 ITEM NO. 2: DIAPHRAGM L0300900-THY 1 L0301100-THY 1 ITEM NO. 3: DEFLECTION PLATE L2100200-FPP 1 L2100300-FPP 1 L2100400-FPP 1 ITEM NO. 5: SHIM (0-2 REQUIRED) L9901200-BRS 0-2 AN ITEM NO. 7 & 8: PUMP HEAD SCREV KIT (CONTAINS BOLTS AND WASHE L3900200-000 1 2, ITEM NO. 9: SUCTION VALVE L3101TCG-FPP 1 AN	2 3 4
ITEM NO. 2: DIAPHRAGM	2 3 4
L0300900-THY 1 L0301000-THY 1 L0301100-THY 1 ITEM NO. 3: DEFLECTION PLATE L2100200-FPP 1 L2100300-FPP 1 L2100400-FPP 1 ITEM NO. 5: SHIM (0-2 REQUIRED) L9901200-BRS 0-2 AN ITEM NO. 7 & 8: PUMP HEAD SCREV KIT (CONTAINS BOLTS AND WASHE L3900200-000 1 2, ITEM NO. 9: SUCTION VALVE L3101TCG-FPP 1 AN	2 3
L0301000-THY 1 L0301100-THY 1 ITEM NO. 3: DEFLECTION PLATE L2100200-FPP 1 L2100400-FPP 1 L2100400-FPP 1 ITEM NO. 5: SHIM (0-2 REQUIRED) L9901200-BRS 0-2 AN ITEM NO. 7 & 8: PUMP HEAD SCREV KIT (CONTAINS BOLTS AND WASHE L3900200-000 1 2, ITEM NO. 9: SUCTION VALVE L3101TCG-FPP 1 AN	2 3
1	2 3
ITEM NO. 3: DEFLECTION PLATE	2 3
L2100200-FPP 1 1 L2100300-FPP 1 1 L2100400-FPP 1 1 L2100400-FPP 1 1 ITEM NO. 5: SHIM (0-2 REQUIRED) L9901200-BRS 0-2 AN ITEM NO. 7 & 8: PUMP HEAD SCREV KIT (CONT AINS BOLTS AND WASHE L3900200-000 1 2, ITEM NO. 9: SUCTION VALVE L3101TCG-FPP 1 AN	3
L2100300-FPP 1 L2100400-FPP 1 ITEM NO. 5: SHIM (0-2 REQUIRED) L9901200-BRS 0-2 AN ITEM NO. 7 & 8: PUMP HEAD SCREV KIT (CONTAINS BOLTS AND WASHE L3900200-000 1 2, ITEM NO. 9: SUCTION VALVE L3101TCG-FPP 1 AN	3
L2100400-FPP 1 ITEM NO. 5: SHIM (0-2 REQUIRED) L9901200-BRS 0-2 AN ITEM NO. 7 & 8: PUMP HEAD SCREV KIT (CONTAINS BOLTS AND WASHE L3900200-000 1 2, ITEM NO. 9: SUCTION VALVE L3101TCG-FPP 1 AN	
ITEM NO. 5: SHIM (0-2 REQUIRED)	4
L9901200-BRS	
ITEM NO. 7 & 8: PUMP HEAD SCREW KIT (CONTAINS BOLTS AND WASHE L3900200-000	
KIT (CONTAINS BOLTS AND WASHE L3900200-000 1 2, ITEM NO. 9: SUCTION VALVE L3101TCG-FPP 1 AN	Y DIGIT
L3900200-000 1 2, ITEM NO. 9: SUCTION VALVE L3101TCG-FPP 1 AN	S AND WASHERS
ITEM NO. 9: SUCTION VALVE L3101TCG-FPP 1 AN	RS)
L3101TCG-FPP 1 AN	3 OR 4
ITEM NO. 10: DISCHARGE VALVE	Y DIGIT
L3201TCG-FPP 1 AN	Y DIGIT
ITEM NO. 11: BLEED VALVE	
NO BLEED VALVE	
ITEM NO. 12: FOOT VALVE/STRAINE	R
J40179 1 AN	Y DIGIT
ITEM NO. 13: INJECTION VALVE	
J41944 1 AN	Y DIGIT
REPLACEMENT FUSES	
L9707300-000 1 E+ SERIES AND WITH FUSE HOL	E SERIES PUMPS
L9711200-000 1 A+, C, C+ AND E WITH PC BOARD	DER
L9704700-000 1 SERIES E-DC PL	
L9700700-250 1 SERIES MP PUN	SERIES PUMPS MOUNTED FUSE

There is a KOPkit (rebuild kit) available for your pump that includes items 1, 2, 5, 7, 8, 9, 10 and a bleed valve o-ring

The part number for the KOPkit can be found on your pump data label or you can determine the KOPkit part number from your pump model number by using the fourth, seventh, eigth, ninth and tenth positions for the model string

 EXAMPLE:

 Model
 L P B 2 S A - P T C G - X X X

 KOPkit Number
 2 P T C G

= K2PTCG

PTCH WET END PARTS

The following part numbers are the pump models with liquid end code PTCH in the model EXAMPLE: LPH7SA-PTCH-XXX

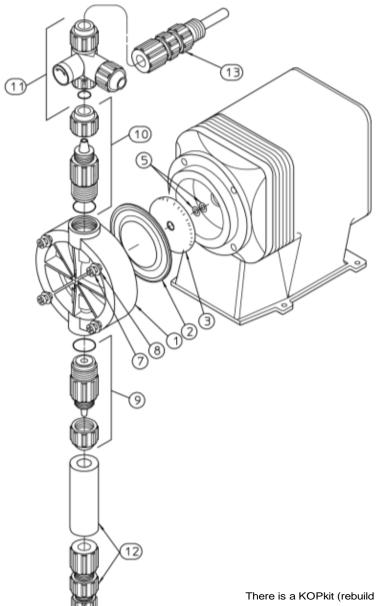
Use the fourth digit in the model number from your pump to identify the part numbers below

EXAMPLE MODEL:

Position	1	2	3	4	5	6	-	7	8	9	10	-	11	12	13
Model:	L	Р	Н	7	S	Α	-	Р	Т	С	Н	-	Х	Χ	Χ

For example the pump head (ITEM #1) for this pump would be:

Part Number: L0200700-FPP



PART NUMBER	QTY	DIGIT IN POSITION NUMBER FOUR OF THE MODEL NUMBER
ITEM NO. 1: PU	MP HE	
L0200400-FPP	1	4
L0200500-FPP	1	5
L0200600-FPP	1	6
L0200700-FPP	1	7
ITEM NO. 2: DIA	PHRA	AGM
L0301100-THY	1	4
L0301200-THY	1	5
L0301300-THY	1	6
L0301400-THY	1	7
ITEM NO. 3: DE	FLEC	TION PLATE
L2100400-FPP	1	4
L2100500-FPP	1	5
L2100600-FPP	1	6
L2100700-FPP	1	7
ITEM NO. 5: SH	IM (0-2	2 REQUIRED)
L9901200-BRS	0-2	
		P HEAD SCREWS AND WASHERS S AND WASHERS)
L3900200-000	1	4
L3900300-000	1	5, 6 OR 7
ITEM NO. 9: SU	CTION	VALVE
L3101TCH-FPP	1	ANY DIGIT
ITEM NO. 10: D	ISCHA	RGE VALVE
L3201TCH-FPP	1	ANY DIGIT
ITEM NO. 11: B	LEED	VALVE
L3300T01-FPP	1	ANY DIGIT
ITEM NO. 12: F	OOT V	ALVE/STRAINER
J40211	1	ANY DIGIT
ITEM NO. 13: IN	IJECT	ION VALVE
J61098	1	ANY DIGIT
REPLACEMENT	FUSE	S
L9707300-000	1	E+ SERIES AND E SERIES PUMPS WITH FUSE HOLDER
L9711200-000	1	A+, C, C+ AND E SERIES PUMPS WITH PC BOARD MOUNTED FUSE
	1 .	05050 5 00 01 1400
L9704700-000	1	SERIES E-DC PUMPS

There is a KOPkit (rebuild kit) available for your pump that includes items 1, 2, 5, 7, 8, 9, 10 and a bleed valve o-ring

The part number for the KOPkit can be found on your pump data label or you can determine the KOPkit part number from your pump model number by using the fourth, seventh, eigth, ninth and tenth positions for the model string

Model	LPH	7	S A	-	Р	Т	С	Н	-	Χ	Χ	Χ	
KOPkit Number		7			Р	Т	С	Н					= K7PTCH

PTCJ WET END PARTS

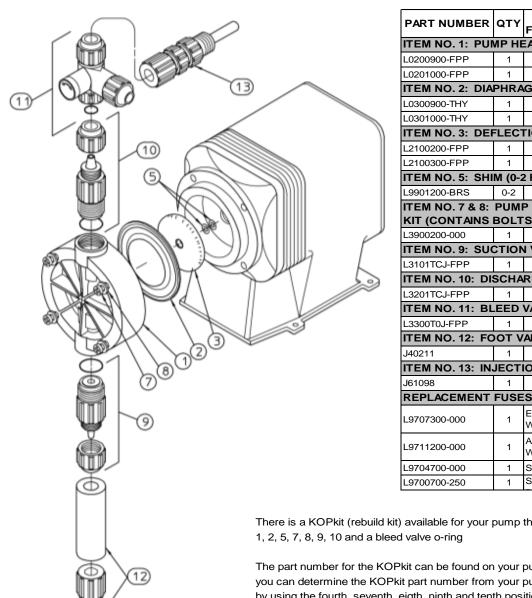
The following part numbers are the pump models with liquid end code PTCJ in the model EXAMPLE: LB02SA-PTCJ-XXX

> Use the fourth digit in the model number from your pump to identify the part numbers below

EXAMPLE MODEL:

Position	1	2	3	4	5	6	-	7	8	9	10	-	11	12	13
Model:	L	В	0	2	S	Α	-	Р	Т	С	J	-	Χ	Χ	Χ

For example the pump head (ITEM #1) for this pump would be: Part Number: L0200900-FPP



PART NUMBER	QTY	DIGIT IN POSITION NUMBER FOUR OF THE MODEL NUMBE
ITEM NO. 1: PUI	МР Н	EAD (PVD)
L0200900-FPP	1	2
L0201000-FPP	1	3
ITEM NO. 2: DIA	PHRA	AGM
L0300900-THY	1	2
L0301000-THY	1	3
ITEM NO. 3: DEI	FLEC	TION PLATE
L2100200-FPP	1	2
L2100300-FPP	1	3
ITEM NO. 5: SHI	M (0-2	2 REQUIRED)
L9901200-BRS	0-2	ANY DIGIT
		P HEAD SCREWS AND WASHER 'S AND WASHERS)
L3900200-000	1	2 OR 3
ITEM NO. 9: SU	CTION	N VALVE
L3101TCJ-FPP	1	ANY DIGIT
ITEM NO. 10: DI	SCHA	RGE VALVE
L3201TCJ-FPP	1	ANY DIGIT
ITEM NO. 11: BL	EED	VALVE
L3300T0J-FPP	1	ANY DIGIT
ITEM NO. 12: FO	OT V	ALVE/STRAINER
J40211	1	ANY DIGIT
ITEM NO. 13: IN	JECT	ION VALVE
J61098	1	ANY DIGIT
REPLACEMENT	FUSE	S
L9707300-000	1	E+ SERIES AND E SERIES PUMPS WITH FUSE HOLDER
L9711200-000	1	A+, C, C+ AND E SERIES PUMPS WITH PC BOARD MOUNTED FUSE
L9704700-000	1	SERIES E-DC PUMPS
L9700700-250	1	SERIES MP PUMP-CIRCUIT

There is a KOPkit (rebuild kit) available for your pump that includes items

The part number for the KOPkit can be found on your pump data label or you can determine the KOPkit part number from your pump model number by using the fourth, seventh, eigth, ninth and tenth positions for the model string

EXAMPLE:

Model	L	В	0	2	S	Α	-	Р	Т	С	J	-	Χ	Χ	Χ
KOPkit Number				2				Р	Т	С	J				

= K2PTCJ

PTCZ WET END PARTS

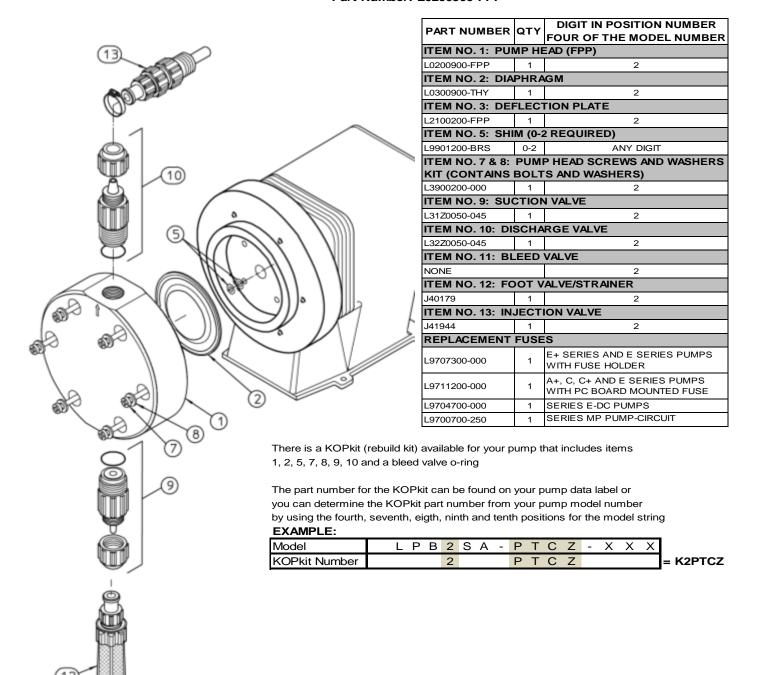
The following part numbers are the pump models with liquid end code PTCZ in the model EXAMPLE: LPB2SA-PTCZ-XXX

Use the fourth digit in the model number from your pump to identify the part numbers below

EXAMPLE MODEL:

Position	1	2	3	4	5	6	-	7	8	9	10	-	11	12	13
Model:	L	Р	В	2	S	Α	-	Р	Т	С	Z	-	Х	Х	Χ

For example the pump head (ITEM #1) for this pump would be: Part Number: L0200900-FPP



PTH1 WET END PARTS

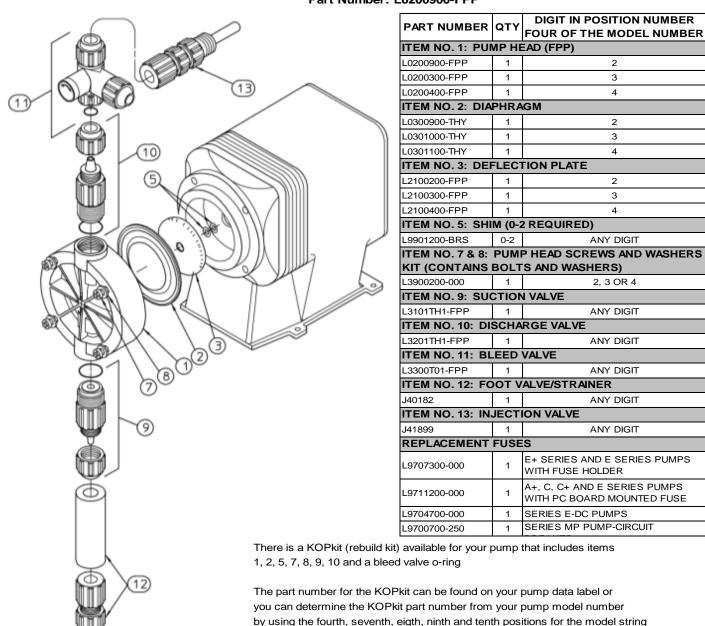
The following part numbers are the pump models with liquid end code PTH1 in the model EXAMPLE: LPB2SA-PTH1-XXX

Use the fourth digit in the model number from your pump to identify the part numbers below

EXAMPLE MODEL:

Position	1	2	3	4	5	6	-	7	8	9	10	-	11	12	13
Model:	L	Р	В	2	ഗ	Α	-	Р	Т	Н	1	-	Χ	Χ	Χ

For example the pump head (ITEM #1) for this pump would be: Part Number: L0200900-FPP



EXAMPLE: Model

KOPkit Number

P B 2 S A

ТН

K2PTH1

PTHD WET END PARTS

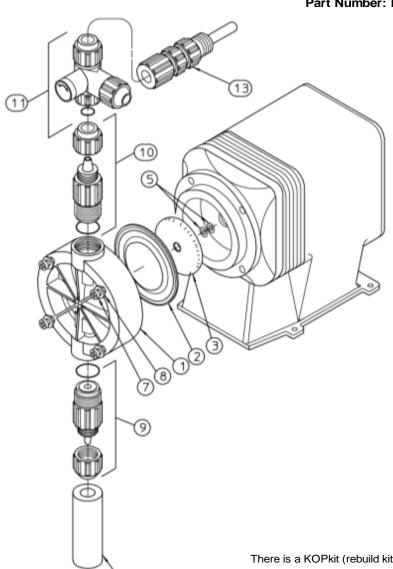
The following part numbers are the pump models with liquid end code PTHD in the model EXAMPLE: LPA2SA-PTHD-XXX

Use the fourth digit in the model number from your pump to identify the part numbers below

EXAMPLE MODEL:

Position	1	2	3	4	5	6	-	7	8	9	10	-	11	12	13
Model:	L	Р	Α	2	S	Α	-	Р	Т	Н	D	-	Χ	Χ	Χ

For example the pump head (ITEM #1) for this pump would be: Part Number: L0200900-FPP



PART NUMBER	QTY	DIGIT IN POSITION NUMBER FOUR OF THE MODEL NUMBER					
ITEM NO. 1: PUI	MP HE	EAD (FPP)					
L0200900-FPP	1	2					
L0200300-FPP	1	3					
ITEM NO. 2: DIA	PHRA	GM					
L0300900-THY	1	2					
L0301000-THY	1	3					
ITEM NO. 3: DEI	FLEC	TION PLATE					
L2100200-FPP	1	2					
L2100300-FPP	1	3					
ITEM NO. 5: SHI	M (0-2	REQUIRED)					
L9901200-BRS	0-2	ANY DIGIT					
KIT (CONTAINS BOLTS AND WASHERS) L3900200-000 1 2 OR 3							
		=					
ITEM NO. 9: SU	CTION	N VALVE					
L3101THD-FPP	1	ANY DIGIT					
ITEM NO. 10: DI	SCHA	-					
L3201THD-FPP	1	ANY DIGIT					
ITEM NO. 11: BL	EED	VALVE					
L3300T01-FPP	1	ANY DIGIT					
ITEM NO. 12: FC	OT V	ALVE/STRAINER					
J40182	1	ANY DIGIT					
ITEM NO. 13: IN	JECT	ION VALVE					
J41899	1	ANY DIGIT					
	FUE	:e					
REPLACEMENT	ruse	:3					
L9707300-000	1	E+ SERIES AND E SERIES PUMPS WITH FUSE HOLDER					
		E+ SERIES AND E SERIES PUMPS					
L9707300-000	1	E+ SERIES AND E SERIES PUMPS WITH FUSE HOLDER A+, C, C+ AND E SERIES PUMPS					

There is a KOPkit (rebuild kit) available for your pump that includes items 1, 2, 5, 7, 8, 9, 10 and a bleed valve o-ring

The part number for the KOPkit can be found on your pump data label or you can determine the KOPkit part number from your pump model number by using the fourth, seventh, eigth, ninth and tenth positions for the model string **EXAMPLE**:

Model	L	Ρ	Α	2	S	Α	-	Р	Т	Н	D	-	Χ	Χ	Χ
KOPkit Number				2				Р	Т	Н	D				

= K2PTHD

PTS1 WET END PARTS

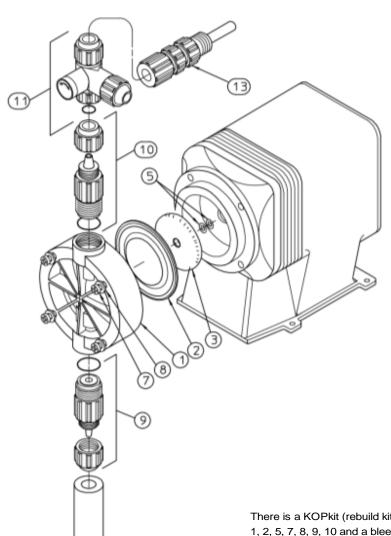
The following part numbers are the pump models with liquid end code PTS1 in the model EXAMPLE: LPE4SA-PTS1-XXX

Use the fourth digit in the model number from your pump to identify the part numbers below

EXAMPLE MODEL:

Position	1 2	3	4	5	6	-	7	8	9	10	-	11	12	13
Model:	LΡ	Е	4	ഗ	Α	-	Р	Т	S	1	-	Χ	Χ	Χ

For example the pump head (ITEM #1) for this pump would be: Part Number: L0200400-FPP



		I							
PART NUMBER	QTY	DIGIT IN POSITION NUMBER FOUR OF THE MODEL NUMBER							
ITEM NO. 1: PU	МР НЕ								
L0200400-FPP	1	4							
ITEM NO. 2: DIA		·							
L0301100-THY	1	4							
ITEM NO. 3: DE		·							
L2100400-FPP	1	4							
ITEM NO. 5: SH		,							
L9901200-BRS	0-2	ANY DIGIT							
		P HEAD SCREWS AND WASHERS							
		S AND WASHERS)							
L3900200-000	1	4							
ITEM NO. 9: SU		·							
I 3101TS1-FPP 1 ANY DIGIT									
ITEM NO. 10: DI	•	7 5.6							
L3201TS1-FPP	SCHA								
		ANY DIGIT							
ITEM NO. 11: BI									
L3300T01-FPP	1	ANY DIGIT							
		ALVE/STRAINER							
J40170	1	ANY DIGIT							
ITEM NO. 13: IN	JECT	ION VALVE							
J41878	1	ANY DIGIT							
REPLACEMENT	FUSE	S							
L9707300-000	1	E+ SERIES AND E SERIES PUMPS WITH FUSE HOLDER							
L9711200-000	1	A+, C, C+ AND E SERIES PUMPS WITH PC BOARD MOUNTED FUSE							
L9704700-000	1	SERIES E-DC PUMPS							
L9700700-250	1	SERIES MP PUMP-CIRCUIT							

There is a KOPkit (rebuild kit) available for your pump that includes items 1, 2, 5, 7, 8, 9, 10 and a bleed valve o-ring

The part number for the KOPkit can be found on your pump data label or you can determine the KOPkit part number from your pump model number by using the fourth, seventh, eigth, ninth and tenth positions for the model string **FXAMPI F**-

Model	LPE	4	S A	-	Р	Т	S	1	-	Χ	Χ	Χ
KOPkit Number		4			Р	Т	S	1				

= K4PTS1

PTS3 WET END PARTS

The following part numbers are the pump models with liquid end code PTS3 in the model EXAMPLE: LPH4SA-PTS3-XXX

PART NUMBER QTY

L0200400-FPP

L0200500-FPP

_0200600-FPP

ITEM NO. 1: PUMP HEAD (FPP)

1

1

1

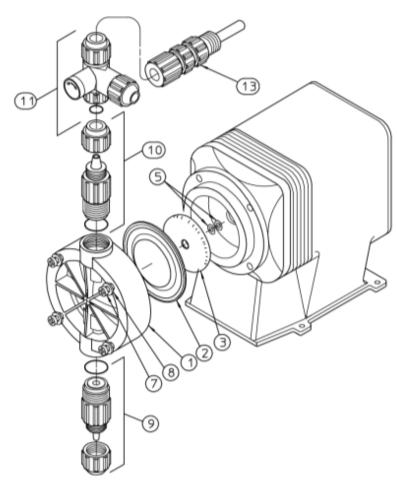
Use the fourth digit in the model number from your pump to identify the part numbers below

EXAMPLE MODEL:

Position	1	2	3	4	5	6	-	7	8	9	10	-	11	12	13
Model:	L	Р	Н	4	S	Α	-	Р	Т	S	3	-	Χ	Χ	Χ

For example the pump head (ITEM #1) for this pump would be:

Part Number: L0200400-FPP



L0200700-FPP	1	·							
ITEM NO. 2: DIA	APHR/	AGM							
L0301100-THY	1	4							
L0301200-THY	1	5							
L0301300-THY	1	6							
L0301400-THY	1	7							
ITEM NO. 3: DE	FLEC	TION PLATE							
L2100400-FPP	1	4							
L2100500-FPP	1	5							
L2100600-FPP	1	6							
L2100700-FPP	1	7							
ITEM NO. 5: SH	IM (0-	2 REQUIRED)							
L9901200-BRS	0-2	ANY DIGIT							
		IP HEAD SCREWS AND WASHERS TS AND WASHERS)							
L3900200-000	1	4							
L3900300-000	1	. 0,00							
ITEM NO. 9: SU	CTIO	N VALVE							
L3101TS3-FPP	1	ANY DIGIT							
ITEM NO. 10: D	ISCH <i>A</i>	ARGE VALVE							
L3201TS3-FPP	1	ANY DIGIT							
ITEM NO. 11: B	LEED	VALVE							
L3300T03-FPP	1	ANY DIGIT							
ITEM NO. 12: F	OOT V	ALVE/STRAINER							
J40175	1	ANY DIGIT							
ITEM NO. 13: IN	IJECT	ION VALVE							
J41879	1	ANY DIGIT							
REPLACEMENT	FUSE								
L9707300-000	1	E+ SERIES AND E SERIES PUMPS WITH FUSE HOLDER							
L9711200-000	1	A+, C, C+ AND E SERIES PUMPS WITH PC BOARD MOUNTED FUSE							
L9704700-000	1	SERIES E-DC PUMPS							
L9700700-250	1	1 SERIES MP PUMP-CIRCUIT							

DIGIT IN POSITION NUMBER

FOUR OF THE MODEL NUMBER

4

5

6

There is a KOPkit (rebuild kit) available for your pump that includes items 1, 2, 5, 7, 8, 9, 10 and a bleed valve o-ring

The part number for the KOPkit can be found on your pump data label or you can determine the KOPkit part number from your pump model number by using the fourth, seventh, eigth, ninth and tenth positions for the model string

Model	L	Р	Н	4	S	Α	-	Р	Т	S	3	-	Χ	Χ	Χ
KOPkit Number				4				Р	Т	S	3				

PTS5 WET END PARTS

The following part numbers are the pump models with liquid end code PTS5 in the model EXAMPLE: LB02SA-PTS5-XXX

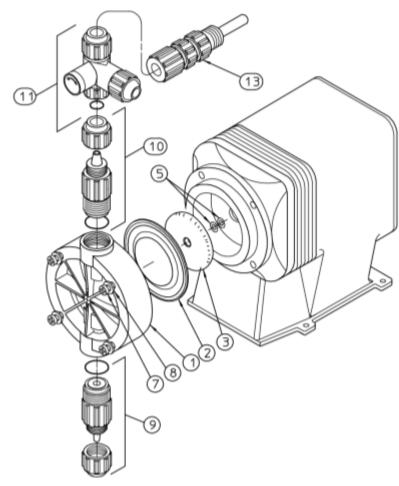
Use the fourth digit in the model number from your pump to identify the part numbers below

EXAMPLE MODEL:

Position	1	2	3	4	5	6	-	7	8	9	10	-	11	12	13
Model:	L	В	0	2	S	Α	-	Р	Т	S	5	-	Χ	Х	Х

For example the pump head (ITEM #1) for this pump would be:

Part Number: L0200900-FPP



There is a KOPkit (rebuild kit) available for your pump that includes items 1, 2, 5, 7, 8, 9, 10 and a bleed valve o-ring

The part number for the KOPkit can be found on your pump data label or you can determine the KOPkit part number from your pump model number by using the fourth, seventh, eigth, ninth and tenth positions for the model string **EXAMPLE**:

Model	L B 0	2 S	A -	Р	Т	S	5	-	Χ	Χ	Χ
KOPkit Number		2		Р	Т	S	5				

		T
PART NUMBER	QTY	DIGIT IN POSITION NUMBER FOUR OF THE MODEL NUMBER
ITEM NO. 1: PU	MP HE	
L0200200-FPP	1	2
L0200300-FPP	1	3
L0200400-FPP	1	4
L0200500-FPP	1	5
L0200600-FPP	1	6
L0200700-FPP	1	7
ITEM NO. 2: DIA	PHRA	GM
L0300900-THY	1	2
L0301000-THY	1	3
L0301100-THY	1	4
L0301200-THY	1	5
L0301300-THY	1	6
L0301400-THY	1	7
ITEM NO. 3: DE	FLEC	TION PLATE
L2100200-FPP	1	2
L2100300-FPP	1	3
L2100400-FPP	1	4
L2100500-FPP	1	5
L2100600-FPP	1	6
L2100700-FPP	1	7
ITEM NO. 5: SH	IM (0-2	2 REQUIRED)
L9901200-BRS	0-2	ANY DIGIT
		P HEAD SCREWS AND WASHERS 'S AND WASHERS)
L3900200-000	1	2, 3 OR 4
L3900300-000	1	5, 6 OR 7
ITEM NO. 9: SU	CTION	VALVE
L3101TC7-FPP	1	ANY DIGIT
ITEM NO. 10: DI	SCHA	RGE VALVE
L3201TC5-FPP	1	ANY DIGIT
ITEM NO. 11: BI	LEED	VALVE
L3300T03-FPP	1	ANY DIGIT
ITEM NO. 12: FO	OOT V	ALVE/STRAINER
NO FOOT VALVE		
ITEM NO. 13: IN	JECT	ION VALVE
J41879	1	ANY DIGIT
REPLACEMENT	FUSE	S
L9707300-000	1	E+ SERIES AND E SERIES PUMPS WITH FUSE HOLDER
L9711200-000	1	A+, C, C+ AND E SERIES PUMPS WITH PC BOARD MOUNTED FUSE
L9704700-000	1	SERIES E-DC PUMPS
L9700700-250	1	SERIES MP PUMP-CIRCUIT
-		

= K2PTS5

PTS7 WET END PARTS

The following part numbers are the pump models with liquid end code PTS7 in the model EXAMPLE: LPG5SA-PTS7-XXX

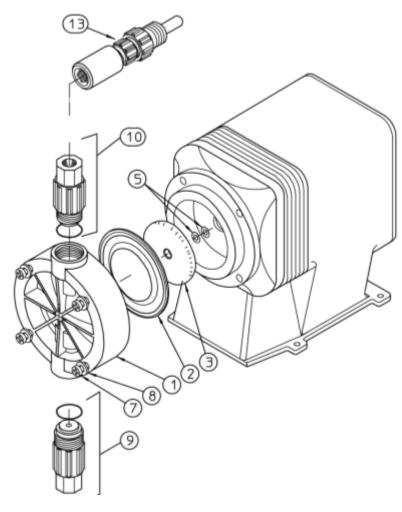
Use the fourth digit in the model number from your pump to identify the part numbers below

EXAMPLE MODEL:

Position	1	2	3	4	5	6	-	7	8	9	10	-	11	12	13
Model:	L	Р	G	5	S	Α	-	Р	Т	S	7	-	Х	Х	Х

For example the pump head (ITEM #1) for this pump would be:

Part Number: L0200500-FPP



There is a KOPkit (rebuild kit) available for your pump that includes items 1, 2, 5, 7, 8, 9, 10 and a bleed valve o-ring

The part number for the KOPkit can be found on your pump data label or you can determine the KOPkit part number from your pump model number by using the fourth, seventh, eigth, ninth and tenth positions for the model string

Model	L	Р	G	5	S	Α	-	Р	Т	S	7	-	Χ	Χ	Χ
KOPkit Number				5				Р	Т	S	7				

PART NUMBER	QTY	DIGIT IN POSITION NUMBER FOUR OF THE MODEL NUMBER
ITEM NO. 1: PU	MP HE	
L0200400-FPP	1	4
L0200500-FPP	1	5
L0200600-FPP	1	6
L0200700-FPP	1	7
L0200800-FPP	1	8
ITEM NO. 2: DIA	PHRA	GM
L0301100-THY	1	4
L0301200-THY	1	5
L0301300-THY	1	6
L0301400-THY	1	7
L0301600-THY	1	8
ITEM NO. 3: DE	FLEC	TION PLATE
L2100400-FPP	1	4
L2100500-FPP	1	5
L2100600-FPP	1	6
L2100700-FPP	1	7
NOT USED		8
ITEM NO. 5: SH	IM (0-2	REQUIRED)
ITEM NO. 5: SHI L9901200-BRS	IM (0-2	2 REQUIRED) ANY DIGIT
L9901200-BRS ITEM NO. 7 & 8:	0-2 PUM I	ANY DIGIT P HEAD SCREWS AND WASHERS
L9901200-BRS ITEM NO. 7 & 8:	0-2 PUM I	ANY DIGIT
L9901200-BRS ITEM NO. 7 & 8: KIT (CONTAINS	0-2 PUMI	ANY DIGIT P HEAD SCREWS AND WASHERS 'S AND WASHERS) 4
L9901200-BRS ITEM NO. 7 & 8: KIT (CONTAINS L3900200-000	0-2 PUMI BOLT	ANY DIGIT P HEAD SCREWS AND WASHERS S AND WASHERS)
L9901200-BRS ITEM NO. 7 & 8: KIT (CONTAINS L3900200-000 L3900300-000	0-2 PUMI BOLT 1 1 1	ANY DIGIT P HEAD SCREWS AND WASHERS S AND WASHERS) 4 5, 6 OR 7 8
L9901200-BRS ITEM NO. 7 & 8: KIT (CONTAINS L3900200-000 L3900300-000 L3900600-000	0-2 PUMI BOLT 1 1 1	ANY DIGIT P HEAD SCREWS AND WASHERS S AND WASHERS) 4 5, 6 OR 7 8
L9901200-BRS ITEM NO. 7 & 8: KIT (CONTAINS L3900200-000 L3900300-000 L3900600-000 ITEM NO. 9: SU	0-2 PUMI BOLT 1 1 1 1 CTION	ANY DIGIT P HEAD SCREWS AND WASHERS S AND WASHERS) 4 5, 6 OR 7 8 N VALVE ANY DIGIT
L9901200-BRS ITEM NO. 7 & 8: KIT (CONTAINS L3900200-000 L3900300-000 ITEM NO. 9: SU L3101TS7-FPP	0-2 PUMI BOLT 1 1 1 1 CTION	ANY DIGIT P HEAD SCREWS AND WASHERS S AND WASHERS) 4 5, 6 OR 7 8 N VALVE ANY DIGIT
L9901200-BRS ITEM NO. 7 & 8: KIT (CONTAINS L3900200-000 L3900300-000 ITEM NO. 9: SU L3101TS7-FPP ITEM NO. 10: DI L3201TS8-FPP	0-2 PUMIBOLT 1 1 1 CTION 1 SCHA	ANY DIGIT P HEAD SCREWS AND WASHERS S AND WASHERS) 4 5, 6 OR 7 8 N VALVE ANY DIGIT RGE VALVE ANY DIGIT
L9901200-BRS ITEM NO. 7 & 8: KIT (CONTAINS L3900200-000 L3900300-000 L3900600-000 ITEM NO. 9: SU L3101TS7-FPP ITEM NO. 10: DI	0-2 PUMIBOLT 1 1 1 CTION 1 SCHA	ANY DIGIT P HEAD SCREWS AND WASHERS S AND WASHERS) 4 5, 6 OR 7 8 N VALVE ANY DIGIT RGE VALVE ANY DIGIT
L9901200-BRS ITEM NO. 7 & 8: KIT (CONTAINS L3900200-000 L3900300-000 ITEM NO. 9: SU L3101TS7-FPP ITEM NO. 10: DI L3201TS8-FPP ITEM NO. 11: BI NO BLEED VALVE	0-2 PUMI BOLT 1 1 1 CTION 1 SCHA	ANY DIGIT P HEAD SCREWS AND WASHERS S AND WASHERS) 4 5, 6 OR 7 8 N VALVE ANY DIGIT RGE VALVE ANY DIGIT
L9901200-BRS ITEM NO. 7 & 8: KIT (CONTAINS L3900200-000 L3900300-000 ITEM NO. 9: SU L3101TS7-FPP ITEM NO. 10: DI L3201TS8-FPP ITEM NO. 11: BI NO BLEED VALVE	0-2 PUMI BOLT 1 1 1 CTION 1 SCHA	ANY DIGIT P HEAD SCREWS AND WASHERS S AND WASHERS) 4 5, 6 OR 7 8 I VALVE ANY DIGIT RGE VALVE ANY DIGIT VALVE
L9901200-BRS ITEM NO. 7 & 8: KIT (CONTAINS L3900200-000 L3900300-000 ITEM NO. 9: SU L3101TS7-FPP ITEM NO. 10: DI L3201TS8-FPP ITEM NO. 11: BI NO BLEED VALVE ITEM NO. 12: FC	DOT V	ANY DIGIT P HEAD SCREWS AND WASHERS S AND WASHERS) 4 5, 6 OR 7 8 N VALVE ANY DIGIT RGE VALVE ANY DIGIT VALVE
L9901200-BRS ITEM NO. 7 & 8: KIT (CONTAINS L3900200-000 L3900300-000 ITEM NO. 9: SU L3101TS7-FPP ITEM NO. 10: DI L3201TS8-FPP ITEM NO. 11: BI NO BLEED VALVE ITEM NO. 12: FC NO FOOT VALVE	DOT V	ANY DIGIT P HEAD SCREWS AND WASHERS S AND WASHERS) 4 5, 6 OR 7 8 N VALVE ANY DIGIT RGE VALVE ANY DIGIT VALVE
L9901200-BRS ITEM NO. 7 & 8: KIT (CONTAINS L3900200-000 L3900300-000 ITEM NO. 9: SU L3101TS7-FPP ITEM NO. 10: DI L3201TS8-FPP ITEM NO. 11: BI NO BLEED VALVE ITEM NO. 12: FC NO FOOT VALVE ITEM NO. 13: IN	O-2 PUMIBOLT 1 1 1 CTION 1 SCHA 1 LEED DOT V	ANY DIGIT P HEAD SCREWS AND WASHERS S AND WASHERS) 4 5, 6 OR 7 8 N VALVE ANY DIGIT RGE VALVE ANY DIGIT VALVE ANY DIGIT VALVE ANY DIGIT VALVE ANY DIGIT VALVE ANY DIGIT
L9901200-BRS ITEM NO. 7 & 8: KIT (CONTAINS L3900200-000 L3900300-000 ITEM NO. 9: SU L3101TS7-FPP ITEM NO. 10: DI L3201TS8-FPP ITEM NO. 11: BI NO BLEED VALVE ITEM NO. 12: FC NO FOOT VALVE ITEM NO. 13: IN J41920	O-2 PUMIBOLT 1 1 1 CTION 1 SCHA 1 LEED DOT V	ANY DIGIT P HEAD SCREWS AND WASHERS S AND WASHERS) 4 5, 6 OR 7 8 N VALVE ANY DIGIT RGE VALVE ANY DIGIT VALVE ANY DIGIT VALVE ANY DIGIT VALVE ANY DIGIT VALVE ANY DIGIT
L9901200-BRS ITEM NO. 7 & 8: KIT (CONTAINS L3900200-000 L3900300-000 ITEM NO. 9: SUI L3101TS7-FPP ITEM NO. 10: DI L3201TS8-FPP ITEM NO. 11: BI NO BLEED VALVE ITEM NO. 12: FC NO FOOT VALVE ITEM NO. 13: IN J41920 REPLACEMENT	O-2 PUMI BOLT 1 1 1 CTION 1 SCHA 1 LEED DOT V	ANY DIGIT P HEAD SCREWS AND WASHERS S AND WASHERS) 4 5, 6 OR 7 8 N VALVE ANY DIGIT RGE VALVE ANY DIGIT VALVE ANY DIGIT VALVE ANY DIGIT S E+ SERIES AND E SERIES PUMPS
L9901200-BRS ITEM NO. 7 & 8: KIT (CONTAINS L3900200-000 L3900300-000 I3900600-000 ITEM NO. 9: SUI L3101TS7-FPP ITEM NO. 10: DI L3201TS8-FPP ITEM NO. 11: BI NO BLEED VALVE ITEM NO. 12: FO NO FOOT VALVE ITEM NO. 13: IN J41920 REPLACEMENT L9707300-000	O-2 PUMI BOLT 1 1 1 CTION 1 SCHA 1 LEED DOT V JECT 1 FUSE	ANY DIGIT P HEAD SCREWS AND WASHERS S AND WASHERS) 4 5, 6 OR 7 8 N VALVE ANY DIGIT RGE VALVE ANY DIGIT VALVE ANY DIGIT VALVE ANY DIGIT S E+ SERIES AND E SERIES PUMPS WITH FUSE HOLDER A+, C, C+ AND E SERIES PUMPS

PTSA WET END PARTS

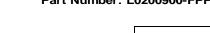
The following part numbers are the pump models with liquid end code PTSA in the model EXAMPLE: LB02SA-PTSA-XXX

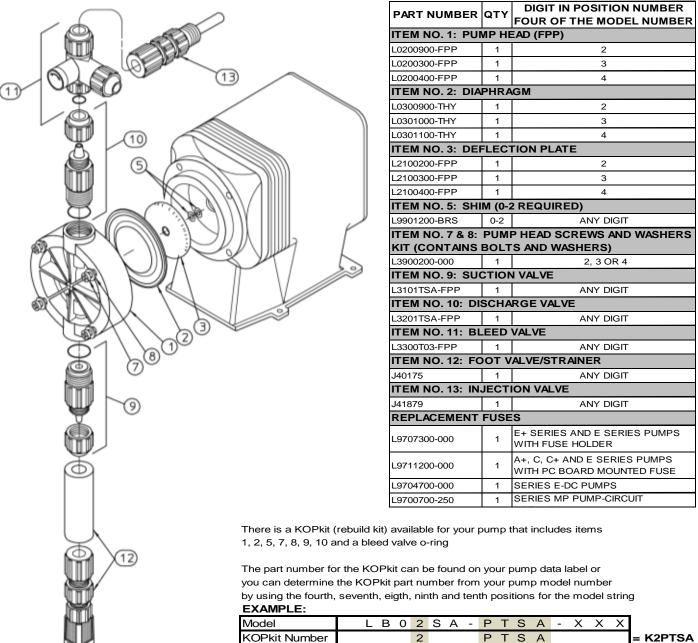
Use the fourth digit in the model number from your pump to identify the part numbers below

EXAMPLE MODEL:

Position	1	2	3	4	5	6	-	7	8	9	10	-	11	12	13
Model:	L	В	0	2	S	Α	-	Р	Т	S	Α	-	Х	Х	Х

For example the pump head (ITEM #1) for this pump would be: Part Number: L0200900-FPP





PTSB WET END PARTS

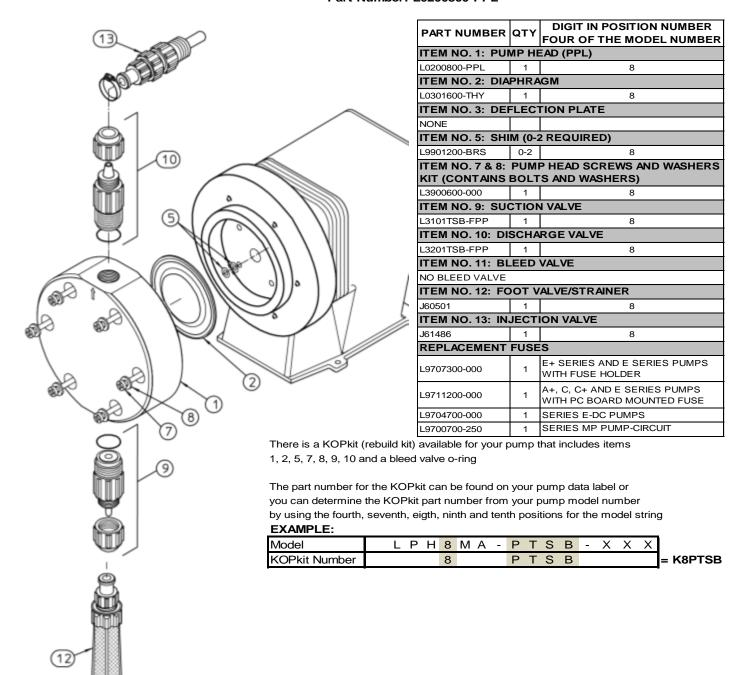
The following part numbers are the pump models with liquid end code PTSB in the model EXAMPLE: LPH8MA-PTSB-XXX

Use the fourth digit in the model number from your pump to identify the part numbers below

EXAMPLE MODEL:

Position	1	2	3	4	5	6	-	7	8	9	10	-	11	12	13
Model:	L	Р	Н	8	М	Α	-	Р	Т	S	В	-	Х	Χ	Χ

For example the pump head (ITEM #1) for this pump would be: Part Number: L0200800-PPL



PTSC WET END PARTS

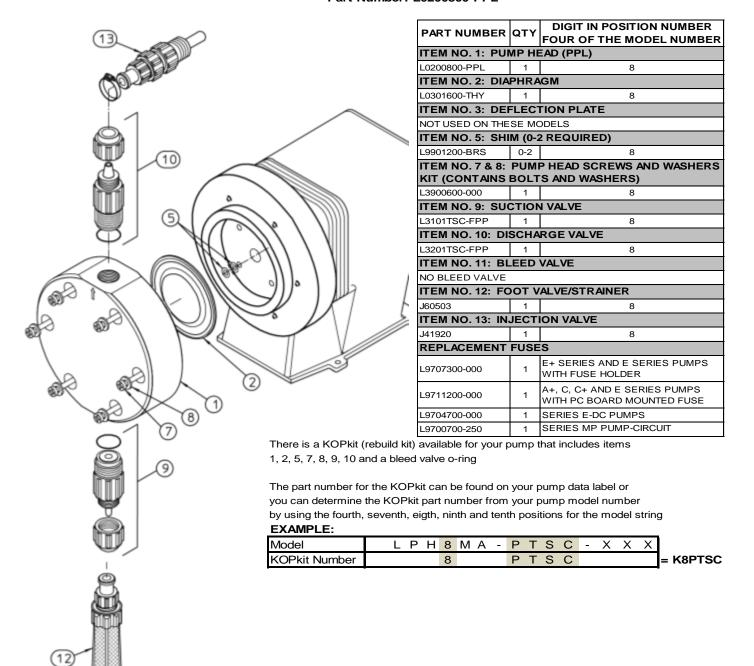
The following part numbers are the pump models with liquid end code PTSC in the model EXAMPLE: LPH8MA-PTSC-XXX

Use the fourth digit in the model number from your pump to identify the part numbers below

EXAMPLE MODEL:

Position	1	2	3	4	5	6	-	7	8	9	10	-	11	12	13
Model:	L	Р	Н	8	М	Α	-	Р	Т	S	С	-	Х	Χ	Χ

For example the pump head (ITEM #1) for this pump would be: Part Number: L0200800-PPL



PTSE WET END PARTS

The following part numbers are the pump models with liquid end code PTSE in the model EXAMPLE: LPB4SA-PTSE-XXX

PART NUMBER QTY

L0200900-FPP

ITEM NO. 1: PUMP HEAD (FPP)

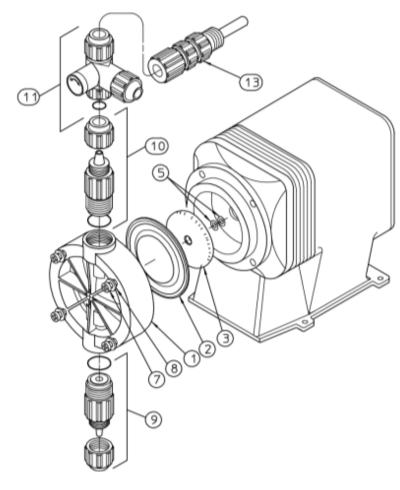
Use the fourth digit in the model number from your pump to identify the part numbers below

EXAMPLE MODEL:

Position	1	2	3	4	5	6	-	7	8	9	10	-	11	12	13
Model:	L	Р	В	4	S	Α	-	Р	Т	S	Е	-	Χ	Χ	Χ

For example the pump head (ITEM #1) for this pump would be:

Part Number: L0200400-FPP



L0200300-FPP	1	3
L0200400-FPP	1	4
ITEM NO. 2: DIA	PHR/	AGM
L0300900-THY	1	2
L0301000-THY	1	3
L0301100-THY	1	4
ITEM NO. 3: DEI	FLEC	TION PLATE
L2100200-FPP	1	2
L2100300-FPP	1	3
L2100400-FPP	1	4
ITEM NO. 5: SHI	M (0-	2 REQUIRED)
L9901200-BRS	0-2	ANY DIGIT
		P HEAD SCREWS AND WASHERS
		S AND WASHERS)
L3900200-000	1	2, 3 OR 4
ITEM NO. 9: SU	CTIOI	N VALVE
L3101TSE-FPP	1	ANY DIGIT
ITEM NO. 10: DI	SCHA	RGE VALVE
L3201TSE-FPP	1	ANY DIGIT
ITEM NO. 11: BL	EED	VALVE
L3300T03-FPP	1	ANY DIGIT
ITEM NO. 12: FO	OT V	ALVE/STRAINER
J40175	1	ANY DIGIT
ITEM NO. 13: IN	JECT	ION VALVE
J41879	1	ANY DIGIT
REPLACEMENT	FUSE	S
L9707300-000	1	E+ SERIES AND E SERIES PUMPS WITH FUSE HOLDER
L9711200-000	1	A+, C, C+ AND E SERIES PUMPS WITH PC BOARD MOUNTED FUSE
L9704700-000	1	SERIES E-DC PUMPS
L9700700-250	1	SERIES MP PUMP-CIRCUIT
		ı

DIGIT IN POSITION NUMBER

FOUR OF THE MODEL NUMBER

2

There is a KOPkit (rebuild kit) available for your pump that includes items 1, 2, 5, 7, 8, 9, 10 and a bleed valve o-ring

The part number for the KOPkit can be found on your pump data label or you can determine the KOPkit part number from your pump model number by using the fourth, seventh, eigth, ninth and tenth positions for the model string

Model	L	Р	В	4	S	Α	-	Р	Т	S	Ε	-	Χ	Χ	Χ
KOPkit Number				4				Р	Τ	S	Е				

PTSK WET END PARTS

The following part numbers are the pump models with liquid end code PTSK in the model EXAMPLE: LVG5SA-PTSK-XXX

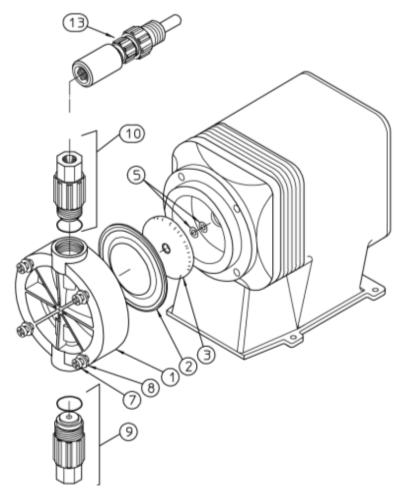
Use the fourth digit in the model number from your pump to identify the part numbers below

EXAMPLE MODEL:

Position	1	2	3	4	5	6	-	7	8	9	10	-	11	12	13
Model:	L	٧	G	5	S	Α	-	Р	Т	S	K	-	Х	Х	Х

For example the pump head (ITEM #1) for this pump would be:

Part Number: L0200500-FPP



PART NUMBER	QTY	DIGIT IN POSITION NUMBER
ITEM NO. 1: PU	МВЫ	FOUR OF THE MODEL NUMBER
	1	1
L0200400-FPP	1	4
L0200500-FPP L0200700-FPP	1	5
L0200700-PPL	1	8
ITEM NO. 2: DIA		
L0301100-THY	1	4
L0301100-1111	1	5
L0301200-1111	1	7
L0301400-THY	1	8
ITEM NO. 3: DE		
L2100400-FPP	1	4
L2100400-FPP	1	5
L2100300-FFF	1	7
NONE	'	· · · · · · · · · · · · · · · · · · ·
ITEM NO. 5: SH	INA (O-1	8 RECUIRED
L9901200-BRS	1	ANY DIGIT
	0-2	P HEAD SCREWS AND WASHERS
		S AND WASHERS)
L3900200-000	1	4
L3900300-000	1	5 OR 7
L3900600-000	1	8
ITEM NO. 9: SU		_
L3101TS7-FPP	1	ANY DIGIT
ITEM NO. 10: DI		
L3201TSK-FPP	1	ANY DIGIT
ITEM NO. 11: BI	<u> </u>	
NO BLEED VALVE		VALVE
_	OT V	ALVE/STRAINER
NO FOOT VALVE /		
ITEM NO. 13: IN		
J61486	1	ANY DIGIT
REPLACEMENT		
KEI LACLIVIERI	1 032	E+ SERIES AND E SERIES PUMPS
L9707300-000	1	WITH FUSE HOLDER
	1	A+, C, C+ AND E SERIES PUMPS
L9711200-000		WITH PC BOARD MOUNTED FUSE
L9711200-000 L9704700-000	1	SERIES E-DC PUMPS SERIES MP PUMP-CIRCUIT

There is a KOPkit (rebuild kit) available for your pump that includes items 1, 2, 5, 7, 8, 9, 10 and a bleed valve o-ring

Model	L	V	G	5	S	Α	-	Р	Т	S	K	-	Χ	Χ	Χ	
KOPkit Number				5				Р	Т	S	K					= K5PT

PTT1 WET END PARTS

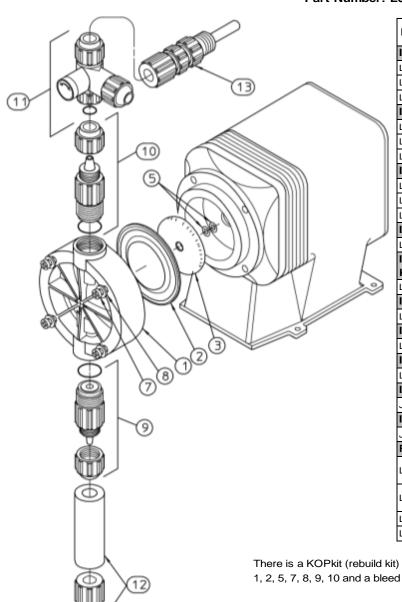
The following part numbers are the pump models with liquid end code PTT1 in the model EXAMPLE: LB64SA-PTT1-XXX

Use the fourth digit in the model number from your pump to identify the part numbers below

EXAMPLE MODEL:

Position	1	2	3	4	5	6	-	7	8	9	10	-	11	12	13
Model:	L	В	6	4	S	Α	-	Р	Т	Т	1	-	Χ	Χ	Х

For example the pump head (ITEM #1) for this pump would be: Part Number: L0200400-FPP



PART NUMBER	QTY	DIGIT IN POSITION NUMBER FOUR OF THE MODEL NUMBER
ITEM NO. 1: PUI	MP HE	EAD (FPP)
L0200900-FPP	1	2
L0200300-FPP	1	3
L0200400-FPP	1	4
ITEM NO. 2: DIA	PHRA	GM
L0300900-THY	1	2
L0301000-THY	1	3
L0301100-THY	1	4
ITEM NO. 3: DEF	-LEC	TION PLATE
L2100200-FPP	1	2
L2100300-FPP	1	3
L2100400-FPP	1	4
ITEM NO. 5: SHI	M (0-2	2 REQUIRED)
L9901200-BRS	0-2	ANY DIGIT
		P HEAD SCREWS AND WASHERS 'S AND WASHERS)
L3900200-000	1	2, 3 OR 4
ITEM NO. 9: SU	CTION	N VALVE
L3101TT1-FPP	1	ANY DIGIT
ITEM NO. 10: DI	SCHA	RGE VALVE
L3201TT1-FPP	1	ANY DIGIT
ITEM NO. 11: BL	EED	VALVE
L3300T01-FPP	1	ANY DIGIT
ITEM NO. 12: FC	OT V	ALVE/STRAINER
J40169	1	ANY DIGIT
ITEM NO. 13: IN	JECT	ION VALVE
J41874	1	ANY DIGIT
REPLACEMENT	FUSE	S
L9707300-000	1	E+ SERIES AND E SERIES PUMPS WITH FUSE HOLDER
L9711200-000	1	A+, C, C+ AND E SERIES PUMPS WITH PC BOARD MOUNTED FUSE
L9704700-000	1	SERIES E-DC PUMPS
L9700700-250	1	SERIES MP PUMP-CIRCUIT
		!··

There is a KOPkit (rebuild kit) available for your pump that includes items 1, 2, 5, 7, 8, 9, 10 and a bleed valve o-ring

LACINI LL.																_
Model	L	В	6	4	S	Α	-	Р	Т	Т	1	-	Χ	Χ	Χ	
KOPkit Number				4				Р	Т	Т	1					= K4PTT1

PTT2 WET END PARTS

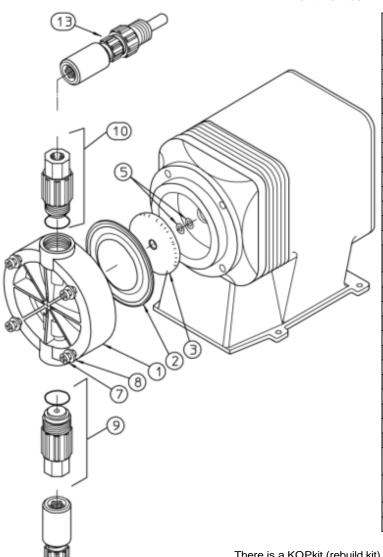
The following part numbers are the pump models with liquid end code PTT2 in the model EXAMPLE: LB64SA-PTT2-XXX

Use the fourth digit in the model number from your pump to identify the part numbers below

EXAMPLE MODEL:

Position	1	2	3	4	5	6	-	7	8	9	10	-	11	12	13
Model:	L	В	6	4	S	Α	-	Р	Т	Т	2	-	Х	Х	Х

For example the pump head (ITEM #1) for this pump would be: Part Number: L0200400-FPP



PART NUMBER	QTY	DIGIT IN POSITION NUMBER FOUR OF THE MODEL NUMBER
ITEM NO. 1: PU	MP H	EAD (FPP)
L0200900-FPP	1	2
L0200300-FPP	1	3
L0200400-FPP	1	4
ITEM NO. 2: DIA	PHRA	AGM
L0300900-THY	1	2
L0301000-THY	1	3
L0301100-THY	1	4
ITEM NO. 3: DE	FLEC	TION PLATE
L2100200-FPP	1	2
L2100300-FPP	1	3
L2100400-FPP	1	4
ITEM NO. 5: SH	M (0-2	2 REQUIRED)
L9901200-BRS	0-2	ANY DIGIT
	BOLT	P HEAD SCREWS AND WASHERS 'S AND WASHERS)
	1 CTION	2, 3 OR 4
ITEM NO. 9: SU	CTION	N VALVE
ITEM NO. 9: SUC L3101TT2-FPP	CTION 1	ANY DIGIT
ITEM NO. 9: SUG L3101TT2-FPP ITEM NO. 10: DI	CTION 1 SCHA	N VALVE ANY DIGIT RGE VALVE
ITEM NO. 9: SUC L3101TT2-FPP ITEM NO. 10: DI L3201TT2-FPP	1 SCHA	N VALVE ANY DIGIT RGE VALVE ANY DIGIT
ITEM NO. 9: SUC L3101TT2-FPP ITEM NO. 10: DI L3201TT2-FPP ITEM NO. 11: BI	1 SCHA	N VALVE ANY DIGIT RGE VALVE ANY DIGIT
ITEM NO. 9: SUI L3101TT2-FPP ITEM NO. 10: DI L3201TT2-FPP ITEM NO. 11: BI NO BLEED VALVE	SCHA	N VALVE ANY DIGIT RGE VALVE ANY DIGIT VALVE
ITEM NO. 9: SUI L3101TT2-FPP ITEM NO. 10: DI L3201TT2-FPP ITEM NO. 11: BI NO BLEED VALVE ITEM NO. 12: FO	SCHA	ALVE/STRAINER
ITEM NO. 9: SUI L3101TT2-FPP ITEM NO. 10: DI L3201TT2-FPP ITEM NO. 11: BI NO BLEED VALVE	CTION 1 SCHA 1 LEED DOT V	ANY DIGIT RGE VALVE ANY DIGIT VALVE ANY DIGIT VALVE ALVE/STRAINER ANY DIGIT
ITEM NO. 9: SUCL3101TT2-FPP ITEM NO. 10: DI L3201TT2-FPP ITEM NO. 11: BI NO BLEED VALVE ITEM NO. 12: FO J40180	CTION 1 SCHA 1 LEED DOT V	ANY DIGIT RGE VALVE ANY DIGIT VALVE ANY DIGIT VALVE ANY DIGIT ANY DIGIT ON VALVE
ITEM NO. 9: SUC L3101TT2-FPP ITEM NO. 10: DI L3201TT2-FPP ITEM NO. 11: BI NO BLEED VALVE ITEM NO. 12: FC J40180 ITEM NO. 13: IN	SCHA 1 SCHA 1 -EED DOT V 1 JECT	ANY DIGIT RGE VALVE ANY DIGIT VALVE ANY DIGIT VALVE ANY DIGIT ION VALVE ANY DIGIT ANY DIGIT
ITEM NO. 9: SUC L3101TT2-FPP ITEM NO. 10: DI L3201TT2-FPP ITEM NO. 11: BI NO BLEED VALVE ITEM NO. 12: FC J40180 ITEM NO. 13: IN J41895	SCHA 1 SCHA 1 -EED DOT V 1 JECT	ANY DIGIT RGE VALVE ANY DIGIT VALVE ANY DIGIT VALVE ANY DIGIT ION VALVE ANY DIGIT ANY DIGIT
ITEM NO. 9: SUI L3101TT2-FPP ITEM NO. 10: DI L3201TT2-FPP ITEM NO. 11: BI NO BLEED VALVE ITEM NO. 12: FO J40180 ITEM NO. 13: IN J41895 REPLACEMENT	SCHA 1 SCHA 1 LEED DOT V 1 JECT 1 FUSE	ANY DIGIT RGE VALVE ANY DIGIT VALVE ANY DIGIT VALVE ANY DIGIT ION VALVE ANY DIGIT SS E+ SERIES AND E SERIES PUMPS
ITEM NO. 9: SUI L3101TT2-FPP ITEM NO. 10: DI L3201TT2-FPP ITEM NO. 11: BI NO BLEED VALVE ITEM NO. 12: FO J40180 ITEM NO. 13: IN J41895 REPLACEMENT L9707300-000	OOT V 1 JECT 1 FUSE	ANY DIGIT RGE VALVE ANY DIGIT VALVE ANY DIGIT VALVE ANY DIGIT ION VALVE ANY DIGIT ES E+ SERIES AND E SERIES PUMPS WITH FUSE HOLDER A+, C, C+ AND E SERIES PUMPS

There is a KOPkit (rebuild kit) available for your pump that includes items 1, 2, 5, 7, 8, 9, 10 and a bleed valve o-ring

The part number for the KOPkit can be found on your pump data label or you can determine the KOPkit part number from your pump model number by using the fourth, seventh, eigth, ninth and tenth positions for the model string

LAAM LL.																_
Model	L	В	6	4	S	Α	-	Р	Т	Т	2	-	Χ	Χ	Χ	
KOPkit Number				4				Р	Т	Т	2					= K4PTT2

PTT3 WET END PARTS

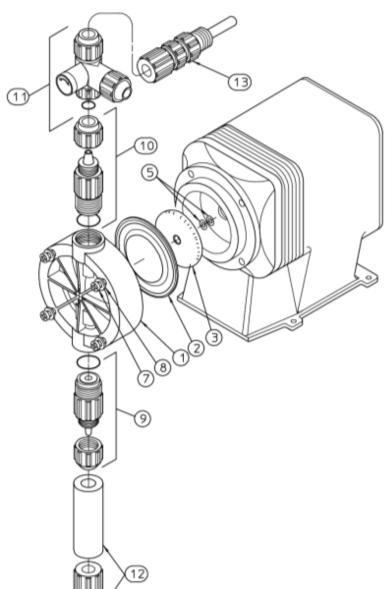
The following part numbers are the pump models with liquid end code PTT3 in the model EXAMPLE: LPH7SA-PTT3-XXX

> Use the fourth digit in the model number from your pump to identify the part numbers below

EXAMPLE MODEL:

Position	1	2	3	4	5	6	-	7	8	9	10	-	11	12	13
Model:	L	Р	I	7	S	Α	-	Р	Т	Т	3	-	Х	Χ	Χ

For example the pump head (ITEM #1) for this pump would be: Part Number: L0200700-FPP



PART NUMBER	QTY	DIGIT IN POSITION NUMBER FOUR OF THE MODEL NUMBER
		FOUR OF THE MODEL NUMBER
ITEM NO. 1: PU	MP HE	EAD (FPP)
L0200400-FPP	1	4
L0200500-FPP	1	5
L0200600-FPP	1	6
L0200700-FPP	1	7
ITEM NO. 2: DIA	PHRA	GM
L0301100-THY	1	4
L0301200-THY	1	5
L0301300-THY	1	6
L0301400-THY	1	7
ITEM NO. 3: DE	FLEC	TION PLATE
L2100400-FPP	1	4
L2100500-FPP	1	5
L2100600-FPP	1	6
L2100700-FPP	1	7
ITEM NO. 5: SH	IM (0-2	REQUIRED)
L9901200-BRS	0-2	ANY DIGIT
		P HEAD SCREWS AND WASHERS 'S AND WASHERS)
L3900200-000	1	4
L3900300-000	1	5, 6 OR 7
ITEM NO. 9: SU	CTION	VALVE
L3101TT3-FPP	1	ANY DIGIT
ITEM NO. 10: DI	SCHA	RGE VALVE
L3201TT3-FPP	1	ANY DIGIT
ITEM NO 44. DI		
ITEM NO. 11: BI	_EED	
L3300T03-FPP	LEED 1	
L3300T03-FPP	1	VALVE ANY DIGIT
L3300T03-FPP	1	VALVE
L3300T03-FPP ITEM NO. 12: FC	1 OOT V	VALVE ANY DIGIT ALVE/STRAINER ANY DIGIT
L3300T03-FPP ITEM NO. 12: F 0 J40171	1 OOT V	VALVE ANY DIGIT ALVE/STRAINER ANY DIGIT
L3300T03-FPP ITEM NO. 12: F0 J40171 ITEM NO. 13: IN	1 DOT V 1 JECT	ANY DIGIT ALVE/STRAINER ANY DIGIT ON VALVE ANY DIGIT
L3300T03-FPP ITEM NO. 12: FC J40171 ITEM NO. 13: IN J41875	1 DOT V 1 JECT	ANY DIGIT ALVE/STRAINER ANY DIGIT ON VALVE ANY DIGIT
L3300T03-FPP ITEM NO. 12: FC J40171 ITEM NO. 13: IN J41875 REPLACEMENT	1 1 JECT 1 FUSE	ANY DIGIT ALVE/STRAINER ANY DIGIT ON VALVE ANY DIGIT S E+ SERIES AND E SERIES PUMPS
L3300T03-FPP ITEM NO. 12: FC J40171 ITEM NO. 13: IN J41875 REPLACEMENT L9707300-000	1 DOT V 1 SECTION 1 FUSE	ANY DIGIT ALVE/STRAINER ANY DIGIT ON VALVE ANY DIGIT S E+ SERIES AND E SERIES PUMPS WITH FUSE HOLDER A+, C, C+ AND E SERIES PUMPS

There is a KOPkit (rebuild kit) available for your pump that includes items 1, 2, 5, 7, 8, 9, 10 and a bleed valve o-ring

The part number for the KOPkit can be found on your pump data label or you can determine the KOPkit part number from your pump model number by using the fourth, seventh, eigth, ninth and tenth positions for the model string

Model	L	Р	Н	7	М	Α	-	Р	Т	Т	3	-	Χ	Χ	Χ	
KOPkit Number				7				Р	Т	Т	3					= K7P

PTT4 WET END PARTS

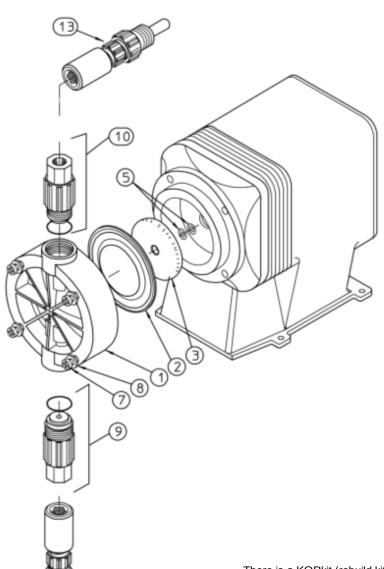
The following part numbers are the pump models with liquid end code PTT4 in the model EXAMPLE: LPH7SA-PTT4-XXX

Use the fourth digit in the model number from your pump to identify the part numbers below

EXAMPLE MODEL:

Position	1	2	3	4	5	6	-	7	8	9	10	-	11	12	13
Model:	L	Р	Н	7	ഗ	Α	-	Р	Т	Т	4	-	Х	Χ	Χ

For example the pump head (ITEM #1) for this pump would be: Part Number: L0200700-FPP



PART NUMBER	QTY	DIGIT IN POSITION NUMBER FOUR OF THE MODEL NUMBER
ITEM NO. 1: PU	ЈМР Н	EAD (FPP)
L0200400-FPP	1	4
L0200500-FPP	1	5
L0200600-FPP	1	6
L0200700-FPP	1	7
ITEM NO. 2: DI	APHR <i>A</i>	AGM
L0301100-THY	1	4
L0301200-THY	1	5
L0301300-THY	1	6
L0301400-THY	1	7
ITEM NO. 3: DE	FLEC	TION PLATE
L2100400-FPP	1	4
L2100500-FPP	1	5
L2100600-FPP	1	6
L2100700-FPP	1	7
ITEM NO. 5: SH	IIM (0-2	2 REQUIRED)
L9901200-BRS	0-2	ANY DIGIT
ITEM NO. 7 & 8	PUM	P HEAD SCREWS AND WASHERS
•	BOLT	S AND WASHERS)
KIT (CONTAINS L3900200-000	BOLT 1	S AND WASHERS)
L3900200-000 L3900300-000	1 1	4 5, 6 OR 7
L3900200-000	1 1	4 5, 6 OR 7
L3900200-000 L3900300-000 ITEM NO. 9: SL L3101TT4-FPP	1 1 JCTION 1	4 5, 6 OR 7 VALVE ANY DIGIT
L3900200-000 L3900300-000 ITEM NO. 9: SU L3101TT4-FPP ITEM NO. 10: D	1 1 JCTION 1	4 5, 6 OR 7 VALVE ANY DIGIT
L3900200-000 L3900300-000 ITEM NO. 9: SL L3101TT4-FPP	1 1 JCTION 1	4 5, 6 OR 7 VALVE ANY DIGIT
L3900200-000 L3900300-000 ITEM NO. 9: SU L3101TT4-FPP ITEM NO. 10: D	1 1 JCTION 1 DISCHA	4 5, 6 OR 7 N VALVE ANY DIGIT RGE VALVE ANY DIGIT
L3900200-000 L3900300-000 ITEM NO. 9: SU L3101TT4-FPP ITEM NO. 10: D L3201TT4-FPP	1 1 JCTION 1 SISCHA 1 SLEED	4 5, 6 OR 7 N VALVE ANY DIGIT RGE VALVE ANY DIGIT
L3900200-000 L3900300-000 ITEM NO. 9: SU L3101TT4-FPP ITEM NO. 10: D L3201TT4-FPP ITEM NO. 11: B NO BLEED VALVE	1 1 1 1 1 1 1 1 1 1 1 1 1 1 1 1 1 1 1	4 5, 6 OR 7 N VALVE ANY DIGIT RGE VALVE ANY DIGIT
L3900200-000 L3900300-000 ITEM NO. 9: SU L3101TT4-FPP ITEM NO. 10: D L3201TT4-FPP ITEM NO. 11: B NO BLEED VALVE	1 1 1 1 1 1 1 1 1 1 1 1 1 1 1 1 1 1 1	4 5, 6 OR 7 N VALVE ANY DIGIT RGE VALVE ANY DIGIT VALVE
L3900200-000 L3900300-000 ITEM NO. 9: SU L3101TT4-FPP ITEM NO. 10: D L3201TT4-FPP ITEM NO. 11: B NO BLEED VALVE ITEM NO. 12: F	1 1 1 SCHA 1 SLEED E OOT V	4 5, 6 OR 7 N VALVE ANY DIGIT RGE VALVE ANY DIGIT VALVE ANY DIGIT ALVE/STRAINER ANY DIGIT
L3900200-000 L3900300-000 ITEM NO. 9: SU L3101TT4-FPP ITEM NO. 10: D L3201TT4-FPP ITEM NO. 11: B NO BLEED VALVE ITEM NO. 12: F J40180	1 1 1 SCHA 1 SLEED E OOT V	4 5, 6 OR 7 N VALVE ANY DIGIT RGE VALVE ANY DIGIT VALVE ANY DIGIT ALVE/STRAINER ANY DIGIT
L3900200-000 L3900300-000 ITEM NO. 9: SL L3101TT4-FPP ITEM NO. 10: D L3201TT4-FPP ITEM NO. 11: B NO BLEED VALVE ITEM NO. 12: F J40180 ITEM NO. 13: IN	1 1 1 ISCHA 1 ELEED OOT V 1 NJECT	4 5, 6 OR 7 N VALVE ANY DIGIT RGE VALVE ANY DIGIT VALVE ANY DIGIT VALVE/STRAINER ANY DIGIT ION VALVE ANY DIGIT
L3900200-000 L3900300-000 ITEM NO. 9: SL L3101TT4-FPP ITEM NO. 10: D L3201TT4-FPP ITEM NO. 11: B NO BLEED VALVE ITEM NO. 12: F J40180 ITEM NO. 13: IN J41895	1 1 1 ISCHA 1 ELEED OOT V 1 NJECT	4 5, 6 OR 7 N VALVE ANY DIGIT RGE VALVE ANY DIGIT VALVE ANY DIGIT VALVE/STRAINER ANY DIGIT ION VALVE ANY DIGIT
L3900200-000 L3900300-000 ITEM NO. 9: SU L3101TT4-FPP ITEM NO. 10: D L3201TT4-FPP ITEM NO. 11: B NO BLEED VALVE ITEM NO. 12: F J40180 ITEM NO. 13: IN J41895 REPLACEMENT	1 1 1 1 1 1 1 1 1 1 1 1 1 1 1 1 1 1 1	ANY DIGIT ANY DIGIT ANY DIGIT ANY DIGIT VALVE ANY DIGIT VALVE ANY DIGIT ION VALVE ANY DIGIT S E+ SERIES AND E SERIES PUMPS
L3900200-000 L3900300-000 ITEM NO. 9: SU L3101TT4-FPP ITEM NO. 10: D L3201TT4-FPP ITEM NO. 11: B NO BLEED VALVE ITEM NO. 12: F J40180 ITEM NO. 13: IN J41895 REPLACEMENT	1 1 1 INJECTION 1 ILEED 1 INJECT 1 T FUSE	ANY DIGIT RGE VALVE ANY DIGIT VALVE ANY DIGIT VALVE ANY DIGIT VALVE ANY DIGIT ION VALVE ANY DIGIT S E+ SERIES AND E SERIES PUMPS WITH FUSE HOLDER A+, C, C+ AND E SERIES PUMPS

There is a KOPkit (rebuild kit) available for your pump that includes items 1, 2, 5, 7, 8, 9, 10 and a bleed valve o-ring

The part number for the KOPkit can be found on your pump data label or you can determine the KOPkit part number from your pump model number by using the fourth, seventh, eigth, ninth and tenth positions for the model string

Model	LPH	7	SA-	PTT	4	-	Χ	Χ	Χ	
KOPkit Number		7		PTT	4					= K7PTT4

PTT5 WET END PARTS

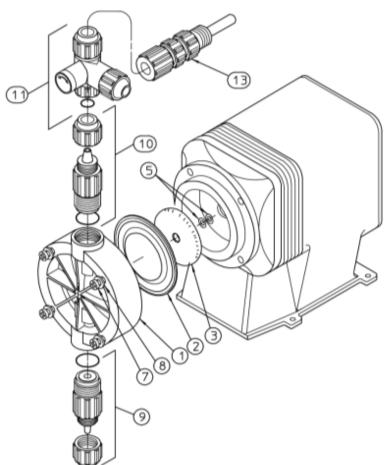
The following part numbers are the pump models with liquid end code PTT5 in the model EXAMPLE: LPH7SA-PTT5-XXX

Use the fourth digit in the model number from your pump to identify the part numbers below

EXAMPLE MODEL:

Position	1	2	3	4	5	6	-	7	8	9	10	-	11	12	13
Model:	L	Р	Н	7	S	Α	-	Р	Т	Т	5	-	Х	Х	Х

For example the pump head (ITEM #1) for this pump would be: Part Number: L0200700-FPP



PART NUMBER	QTY	DIGIT IN POSITION NUMBER FOUR OF THE MODEL NUMBER
ITEM NO. 1: PUI	MP HE	EAD (FPP)
L0200300-FPP	1	3
L0200400-FPP	1	4
L0200500-FPP	1	5
L0200600-FPP	1	6
L0200700-FPP	1	7
ITEM NO. 2: DIA	PHRA	GM
L0301000-THY	1	3
L0301100-THY	1	4
L0301200-THY	1	5
L0301300-THY	1	6
L0301400-THY	1	7
ITEM NO. 3: DEF	-LEC	TION PLATE
L2100300-FPP	1	3
L2100400-FPP	1	4
L2100500-FPP	1	5
L2100600-FPP	1	6
L2100700-FPP	1	7
ITEM NO. 5: SHI	M (0-2	REQUIRED)
L9901200-BRS	0-2	ANY DIGIT
		P HEAD SCREWS AND WASHERS 'S AND WASHERS)
L3900200-000	1	3 OR 4
L3900300-000	1	5, 6 OR 7
ITEM NO. 9: SU	CTION	VALVE
L3101TT7-FPP	1	ANY DIGIT
ITEM NO. 10: DI	SCHA	RGE VALVE
L3201TT5-FPP	1	ANY DIGIT
ITEM NO. 11: BL	EED	VALVE
L3300T03-FPP	1	ANY DIGIT
ITEM NO. 12: FC	OT V	ALVE/STRAINER
NONE		
ITEM NO. 13: IN	JECT	ON VALVE
J41875	1	ANY DIGIT
REPLACEMENT	FUSE	S
L9707300-000	1	E+ SERIES AND E SERIES PUMPS WITH FUSE HOLDER
1.0711000.000	1	A+, C, C+ AND E SERIES PUMPS WITH PC BOARD MOUNTED FUSE
L9711200-000		
L9711200-000 L9704700-000	1	SERIES E-DC PUMPS

There is a KOPkit (rebuild kit) available for your pump that includes items 1, 2, 5, 7, 8, 9, 10 and a bleed valve o-ring

The part number for the KOPkit can be found on your pump data label or you can determine the KOPkit part number from your pump model number by using the fourth, seventh, eigth, ninth and tenth positions for the model string

Model	L	Р	Н	7	S	Α	-	Р	Т	Т	5	-	Χ	Χ	Χ
KOPkit Number				7				Р	Т	Т	5				

PTT8 WET END PARTS

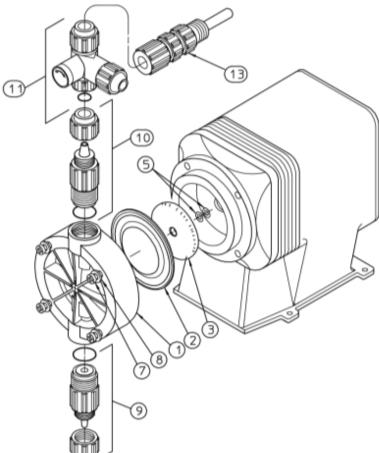
The following part numbers are the pump models with liquid end code PTT8 in the model EXAMPLE: LPH5MA-PTT8-XXX

Use the fourth digit in the model number from your pump to identify the part numbers below

EXAMPLE MODEL:

Position	1	2	3	4	5	6	-	7	8	9	10	-	11	12	13
Model:	L	Р	I	5	М	Α	-	Р	Т	Т	8	-	Х	Χ	Х

For example the pump head (ITEM #1) for this pump would be: Part Number: L0200500-FPP



PART NUMBER	QTY	DIGIT IN POSITION NUMBER FOUR OF THE MODEL NUMBER				
ITEM NO. 1: PU	MP H	EAD (FPP)				
L0200500-FPP	1	5				
L0200600-FPP	1	6				
L0200700-FPP	1	7				
L0200800-PPL	1	8				
ITEM NO. 2: DIA	PHRA	GM				
L0301200-THY	1	5				
L0301300-THY	1	6				
L0301400-THY	1	7				
L0301600-THY	1	8				
ITEM NO. 3: DE	FLEC	TION PLATE				
L2100500-FPP	1	5				
L2100600-FPP	1	6				
L2100700-FPP	1	7				
NONE		8				
ITEM NO. 5: SH	IM (0-2	2 REQUIRED)				
L9901200-BRS	0-2	ANY DIGIT				
		P HEAD SCREWS AND WASHERS 'S AND WASHERS)				
L3900300-000	1	5, 6 OR 7				
L3900600-000	1	8				
ITEM NO. 9: SU	CTION	VALVE				
L3101TT8-FPP	1	ANY DIGIT				
ITEM NO. 10: DI	SCHA	RGE VALVE				
L3201TT8-FPP	1	ANY DIGIT				
ITEM NO. 11: B	LEED	VALVE				
NONE						
ITEM NO. 12: FO	OOT V	ALVE/STRAINER				
NONE						
ITEM NO. 13: IN	JECT	ION VALVE				
J41898	1	ANY DIGIT				
REPLACEMENT	FUSE	S				
L9707300-000	1	E+ SERIES AND E SERIES PUMPS WITH FUSE HOLDER				
L9711200-000	1	A+, C, C+ AND E SERIES PUMPS WITH PC BOARD MOUNTED FUSE				
L9704700-000	1	1 SERIES E-DC PUMPS				

There is a KOPkit (rebuild kit) available for your pump that includes items 1, 2, 5, 7, 8, 9, 10 and a bleed valve o-ring

The part number for the KOPkit can be found on your pump data label or you can determine the KOPkit part number from your pump model number by using the fourth, seventh, eigth, ninth and tenth positions for the model string

Model	L	Р	Н	5	М	Α	-	Р	Т	Т	8	-	Χ	Χ	Χ	
KOPkit Number				5				Р	Т	Т	8					= K5PTT8

PTTB WET END PARTS

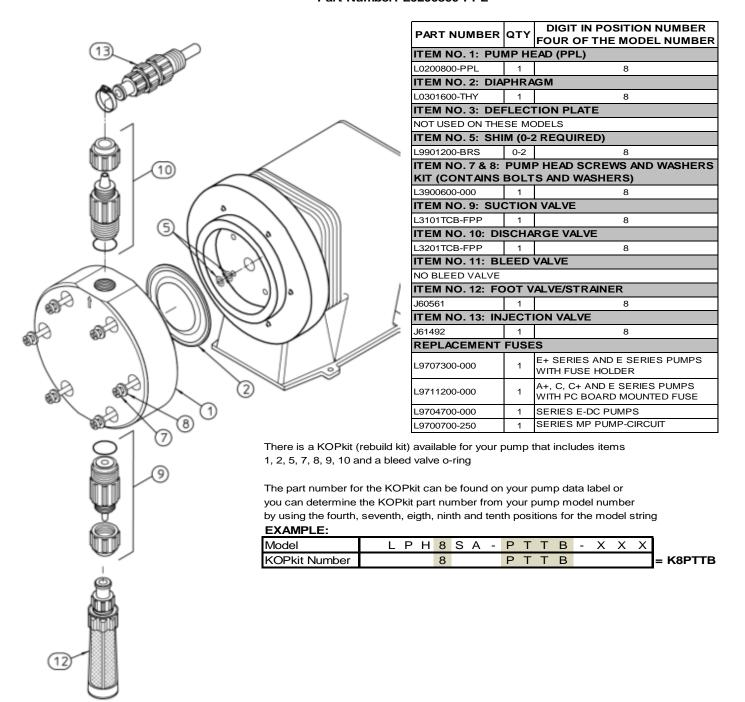
The following part numbers are the pump models with liquid end code PTTB in the model EXAMPLE: LPH8SA-PTTB-XXX

Use the fourth digit in the model number from your pump to identify the part numbers below

EXAMPLE MODEL:

Position	1	2	3	4	5	6	-	7	8	9	10	-	11	12	13
Model:	L	Р	Н	8	S	Α	-	Р	Т	Т	В	-	Х	Χ	Х

For example the pump head (ITEM #1) for this pump would be: Part Number: L0200800-PPL



PVC1 WET END PARTS

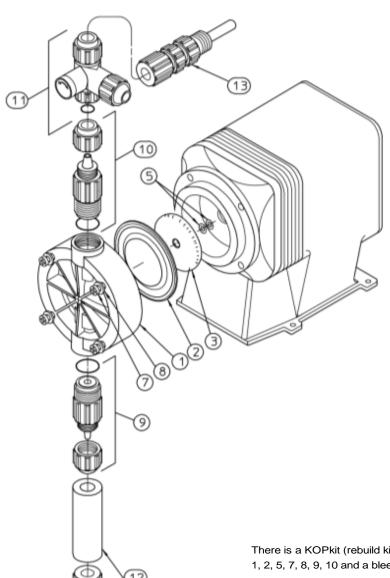
The following part numbers are the pump models with liquid end code PVC1 in the model EXAMPLE: LB64SA-PVC1-XXX

Use the fourth digit in the model number from your pump to identify the part numbers below

EXAMPLE MODEL:

Position	1	2	3	4	5	6	-	7	8	9	10	-	11	12	13
Model:	L	В	6	4	S	Α	-	Р	V	С	1	-	Χ	Χ	Χ

For example the pump head (ITEM #1) for this pump would be: Part Number: L0200400-FPP



PART NUMBER	QTY	DIGIT IN POSITION NUMBER FOUR OF THE MODEL NUMBER						
ITEM NO. 1: PU	IMP H	EAD (FPP)						
L0200900-FPP	1	2						
L0200300-FPP	1	3						
L0200400-FPP	1	4						
ITEM NO. 2: DI	APHRA	AGM						
L0300900-THY	1	2						
L0301000-THY	1	3						
L0301100-THY	1	4						
ITEM NO. 3: DE	FLEC	TION PLATE						
L2100200-FPP	1	2						
L2100300-FPP	1	3						
L2100400-FPP	1	4						
ITEM NO. 5: SH	IIM (0-2	2 REQUIRED)						
L9901200-BRS	0-2	ANY DIGIT						
		P HEAD SCREWS AND WASHERS 'S AND WASHERS)						
(-						
L3900200-000	1	2, 3 OR 4						
L3900200-000 ITEM NO. 9: SU		2, 3 OR 4 N VALVE						
L3900200-000 ITEM NO. 9: SU L3101VC1-FPP	1 ICTION 1	2, 3 OR 4 N VALVE ANY DIGIT						
L3900200-000 ITEM NO. 9: SU L3101VC1-FPP ITEM NO. 10: D	1 ICTION 1 ISCHA	2, 3 OR 4 N VALVE ANY DIGIT RGE VALVE						
L3900200-000 ITEM NO. 9: SU L3101VC1-FPP ITEM NO. 10: D L3201VC1-FPP	1 ICTION 1 ISCHA	2, 3 OR 4 N VALVE ANY DIGIT RGE VALVE ANY DIGIT						
L3900200-000 ITEM NO. 9: SU L3101VC1-FPP ITEM NO. 10: D L3201VC1-FPP ITEM NO. 11: B	1 1 ISCHA	2, 3 OR 4 N VALVE ANY DIGIT RGE VALVE ANY DIGIT VALVE						
L3900200-000 ITEM NO. 9: SU L3101VC1-FPP ITEM NO. 10: D L3201VC1-FPP ITEM NO. 11: B L3300V01-FPP	1 ICTION 1 ISCHA 1 LEED 1	2, 3 OR 4 N VALVE ANY DIGIT RGE VALVE ANY DIGIT VALVE ANY DIGIT						
L3900200-000 ITEM NO. 9: SU L3101VC1-FPP ITEM NO. 10: D L3201VC1-FPP ITEM NO. 11: B L3300V01-FPP ITEM NO. 12: F	1 ICTION 1 ISCHA 1 LEED 1 OOT W	2, 3 OR 4 N VALVE ANY DIGIT RGE VALVE ANY DIGIT VALVE ANY DIGIT (ALVE/STRAINER						
L3900200-000 ITEM NO. 9: SU L3101VC1-FPP ITEM NO. 10: D L3201VC1-FPP ITEM NO. 11: B L3300V01-FPP ITEM NO. 12: F J60524	1 ISCHA 1 ISCH	2, 3 OR 4 N VALVE ANY DIGIT RGE VALVE ANY DIGIT VALVE ANY DIGIT ALVE/STRAINER ANY DIGIT						
L3900200-000 ITEM NO. 9: SU L3101VC1-FPP ITEM NO. 10: D L3201VC1-FPP ITEM NO. 11: B L3300V01-FPP ITEM NO. 12: F J60524 ITEM NO. 13: IN	1 INSCHA	2, 3 OR 4 N VALVE ANY DIGIT RGE VALVE ANY DIGIT VALVE ANY DIGIT VALVE/STRAINER ANY DIGIT ION VALVE						
L3900200-000 ITEM NO. 9: SU L3101VC1-FPP ITEM NO. 10: D L3201VC1-FPP ITEM NO. 11: B L3300V01-FPP ITEM NO. 12: F J60524 ITEM NO. 13: IN 41715	1 ISCHA 1 LEED 1 OOT V 1 INJECT	2, 3 OR 4 N VALVE ANY DIGIT RGE VALVE ANY DIGIT VALVE ANY DIGIT ALVE/STRAINER ANY DIGIT ION VALVE ANY DIGIT						
L3900200-000 ITEM NO. 9: SU L3101VC1-FPP ITEM NO. 10: D L3201VC1-FPP ITEM NO. 11: B L3300V01-FPP ITEM NO. 12: F J60524 ITEM NO. 13: IN	1 ISCHA 1 LEED 1 OOT V 1 INJECT	2, 3 OR 4 N VALVE ANY DIGIT RGE VALVE ANY DIGIT VALVE ANY DIGIT VALVE/STRAINER ANY DIGIT ION VALVE ANY DIGIT SS						
L3900200-000 ITEM NO. 9: SU L3101VC1-FPP ITEM NO. 10: D L3201VC1-FPP ITEM NO. 11: B L3300V01-FPP ITEM NO. 12: F J60524 ITEM NO. 13: IN 41715	1 ISCHA 1 LEED 1 OOT V 1 INJECT	2, 3 OR 4 N VALVE ANY DIGIT RGE VALVE ANY DIGIT VALVE ANY DIGIT ALVE/STRAINER ANY DIGIT ION VALVE ANY DIGIT						
L3900200-000 ITEM NO. 9: SU L3101VC1-FPP ITEM NO. 10: D L3201VC1-FPP ITEM NO. 11: B L3300V01-FPP ITEM NO. 12: F J60524 ITEM NO. 13: IN 41715 REPLACEMENT	1 ISCHA 1 LEED 1 OOT V 1 NJECT 1 TFUSE	2, 3 OR 4 N VALVE ANY DIGIT RGE VALVE ANY DIGIT VALVE ANY DIGIT ALVE/STRAINER ANY DIGIT ION VALVE ANY DIGIT ES E+ SERIES AND E SERIES PUMPS						
L3900200-000 ITEM NO. 9: SU L3101VC1-FPP ITEM NO. 10: D L3201VC1-FPP ITEM NO. 11: B L3300V01-FPP ITEM NO. 12: F J60524 ITEM NO. 13: IN 41715 REPLACEMENT	1 ISCHA 1 LEED 1 OOT V 1 ISCHA 1 T FUSE 1	2, 3 OR 4 N VALVE ANY DIGIT RGE VALVE ANY DIGIT VALVE ANY DIGIT ALVE/STRAINER ANY DIGIT ION VALVE ANY DIGIT ES E+ SERIES AND E SERIES PUMPS WITH FUSE HOLDER A+, C, C+ AND E SERIES PUMPS						

There is a KOPkit (rebuild kit) available for your pump that includes items 1, 2, 5, 7, 8, 9, 10 and a bleed valve o-ring

The part number for the KOPkit can be found on your pump data label or you can determine the KOPkit part number from your pump model number by using the fourth, seventh, eigth, ninth and tenth positions for the model string **EXAMPLE:**

Model	L B 6	4	S	Α	-	Р	٧	С	1	-	Χ	Χ	Χ
KOPkit Number		4				Р	V	С	1				

= K4PVC1

PVC2 WET END PARTS

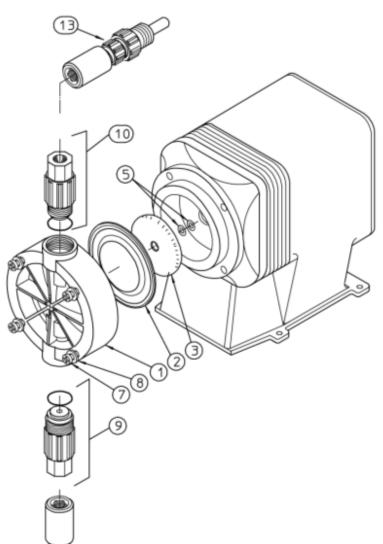
The following part numbers are the pump models with liquid end code PVC2 in the model EXAMPLE: LB64SA-PVC2-XXX

Use the fourth digit in the model number from your pump to identify the part numbers below

EXAMPLE MODEL:

Position	1 2 3	4	5 6	-	7	8	9	10	-	11	12	13
Model:	L B 6	4	S A	-	Р	V	С	2	-	Χ	Х	Х

For example the pump head (ITEM #1) for this pump would be: Part Number: L0200400-FPP



PART NUMBER	QTY	DIGIT IN POSITION NUMBER FOUR OF THE MODEL NUMBER						
ITEM NO. 1: PU	MP HE							
L0200900-FPP	1	2						
L0200300-FPP	1	3						
L0200400-FPP	1	4						
ITEM NO. 2: DIA	PHRA	AGM						
L0300900-THY	1	2						
L0301000-THY	1	3						
L0301100-THY	1	4						
ITEM NO. 3: DEF	LEC	TION PLATE						
L2100200-FPP	1	2						
L2100300-FPP	1	3						
L2100400-FPP	1	4						
ITEM NO. 5: SHI	M (0-2	REQUIRED)						
L9901200-BRS	0-2	ANY DIGIT						
		P HEAD SCREWS AND WASHERS 'S AND WASHERS)						
L3900200-000	1	2, 3 OR 4						
ITEM NO. 9: SUC	CTION	VALVE						
L3101VC2-FPP	1	ANY DIGIT						
ITEM NO. 10: DI	SCHA	RGE VALVE						
L3201VC2-FPP	1	ANY DIGIT						
ITEM NO. 11: BL	EED	VALVE						
NO BLEED VALVE								
ITEM NO. 12: FC	OT V	ALVE/STRAINER						
J40187	1	ANY DIGIT						
ITEM NO. 13: IN	JECT	ION VALVE						
J41901	1	ANY DIGIT						
REPLACEMENT	FUSE	S						
L9707300-000	1	E+ SERIES AND E SERIES PUMPS WITH FUSE HOLDER						
L9711200-000	1	A+, C, C + AND E SERIES PUMPS WITH PC BOARD MOUNTED FUSE						
L9704700-000	1	SERIES E-DC PUMPS						
L9700700-250	1	SERIES MP PUMP-CIRCUIT						

There is a KOPkit (rebuild kit) available for your pump that includes items $1,\,2,\,5,\,7,\,8,\,9,\,10$ and a bleed valve o-ring

The part number for the KOPkit can be found on your pump data label or you can determine the KOPkit part number from your pump model number by using the fourth, seventh, eigth, ninth and tenth positions for the model string

Model	LE	3 6 4	SA-	P V C 2	- X X X
KOPkit Number		4		PVC2	

PVC3 WET END PARTS

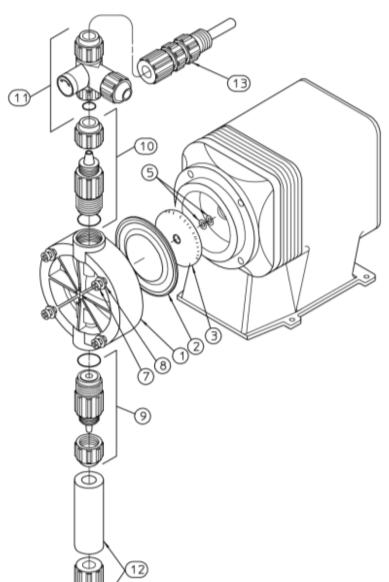
The following part numbers are the pump models with liquid end code PVC3 in the model EXAMPLE: LPH7SA-PVC3-XXX

Use the fourth digit in the model number from your pump to identify the part numbers below

EXAMPLE MODEL:

Position	1	2	3	4	5	6	-	7	8	9	10	-	11	12	13
Model:	L	Р	Н	7	S	Α	-	Р	٧	С	3	-	Х	X	Χ

For example the pump head (ITEM #1) for this pump would be: Part Number: L0200700-FPP



PART NUMBER	QTY	DIGIT IN POSITION NUMBER FOUR OF THE MODEL NUMBER			
ITEM NO. 1: PU	MP HI				
L0200400-FPP	1	4			
L0200500-FPP	1	5			
L0200600-FPP	1	6			
L0200700-FPP	1	7			
ITEM NO. 2: DIA	PHRA	AGM			
L0301100-THY	1	4			
L0301200-THY	1	5			
L0301300-THY	1	6			
L0301400-THY	1	7			
ITEM NO. 3: DE	FLEC	TION PLATE			
L2100400-FPP	1	4			
L2100500-FPP	1	5			
L2100600-FPP	1	6			
L2100700-FPP	1	7			
ITEM NO. 5: SH	IM (0-2	2 REQUIRED)			
L9901200-BRS	0-2	ANY DIGIT			
		P HEAD SCREWS AND WASHERS 'S AND WASHERS)			
L3900200-000	1	4			
L3900300-000	1	5, 6 OR 7			
ITEM NO. 9: SU	CTIO	N VALVE			
L3101VC3-FPP	1	ANY DIGIT			
ITEM NO. 10: D	SCHA	RGE VALVE			
L3201VC3-FPP	1	ANY DIGIT			
ITEM NO. 11: B	LEED	VALVE			
L3300V03-FPP	1	ANY DIGIT			
ITEM NO. 12: F	OOT V	ALVE/STRAINER			
J60509	1	ANY DIGIT			
ITEM NO. 13: IN	JECT	ION VALVE			
41716	1	ANY DIGIT			
REPLACEMENT	FUSE	S			
L9707300-000	1	E+ SERIES AND E SERIES PUMPS WITH FUSE HOLDER			
L9711200-000	1	A+, C, C+ AND E SERIES PUMPS WITH PC BOARD MOUNTED FUSE			
L9704700-000	1	1 SERIES E-DC PUMPS			

There is a KOPkit (rebuild kit) available for your pump that includes items 1, 2, 5, 7, 8, 9, 10 and a bleed valve o-ring

Model	LPH7SA-	P V C 3	- X X X
KOPkit Number	7	P V C 3	= K7PVC3

PVC4 WET END PARTS

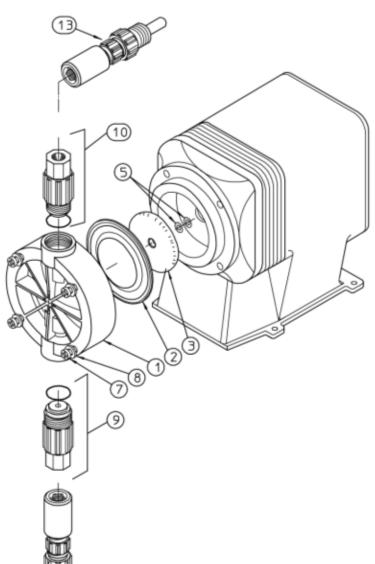
The following part numbers are the pump models with liquid end code PVC4 in the model EXAMPLE: LPH7SA-PVC4-XXX

Use the fourth digit in the model number from your pump to identify the part numbers below

EXAMPLE MODEL:

Position	1	2	3	4	5	6	-	7	8	9	10	-	11	12	13
Model:	L	Р	Н	7	S	Α	-	Р	V	С	4	-	Χ	Χ	Х

For example the pump head (ITEM #1) for this pump would be: Part Number: L0200700-FPP



PART NUMBER	QTY	DIGIT IN POSITION NUMBER FOUR OF THE MODEL NUMBER
ITEM NO. 1: PU	JMP HI	
L0200400-FPP	1	4
L0200500-FPP	1	5
L0200600-FPP	1	6
L0200700-FPP	1	7
ITEM NO. 2: DI	APHR A	AGM
L0301100-THY	1	4
L0301200-THY	1	5
L0301300-THY	1	6
L0301400-THY	1	7
ITEM NO. 3: DE	FLEC	TION PLATE
L2100400-FPP	1	4
L2100500-FPP	1	5
L2100600-FPP	1	6
L2100700-FPP	1	7
ITEM NO. 5: SH	IIM (0-2	2 REQUIRED)
L9901200-BRS	0-2	ANY DIGIT
ITEM NO. 7 & 8	: PUM	P HEAD SCREWS AND WASHERS
KIT (CONTAINS	BOLT	S AND WASHERS)
KIT (CONTAINS L3900200-000	5 BOLT	S AND WASHERS) 4
•		,
L3900200-000	1	4 5, 6 OR 7
L3900200-000 L3900300-000	1	4 5, 6 OR 7
L3900200-000 L3900300-000 ITEM NO. 9: SU	1 1 JCTION 1	4 5, 6 OR 7 N VALVE ANY DIGIT
L3900200-000 L3900300-000 ITEM NO. 9: SU L3101VC4-FPP	1 1 JCTION 1	4 5, 6 OR 7 N VALVE ANY DIGIT
L3900200-000 L3900300-000 ITEM NO. 9: SU L3101VC4-FPP ITEM NO. 10: D	1 JCTION 1 DISCHA	4 5, 6 OR 7 N VALVE ANY DIGIT RGE VALVE ANY DIGIT
L3900200-000 L3900300-000 ITEM NO. 9: SU L3101VC4-FPP ITEM NO. 10: E L3201VC4-FPP	1 1 JCTION 1 DISCHA	4 5, 6 OR 7 N VALVE ANY DIGIT RGE VALVE ANY DIGIT
L3900200-000 L3900300-000 ITEM NO. 9: SU L3101VC4-FPP ITEM NO. 10: D L3201VC4-FPP ITEM NO. 11: E NO BLEED VALVE	1 1 JCTION 1 DISCHA	4 5, 6 OR 7 N VALVE ANY DIGIT RGE VALVE ANY DIGIT
L3900200-000 L3900300-000 ITEM NO. 9: SU L3101VC4-FPP ITEM NO. 10: D L3201VC4-FPP ITEM NO. 11: E NO BLEED VALVE ITEM NO. 12: F J40187	1 1 JCTION 1 DISCHA 1 BLEED E	4 5, 6 OR 7 N VALVE ANY DIGIT ARGE VALVE ANY DIGIT VALVE VALVE VALVE/STRAINER ANY DIGIT
L3900200-000 L3900300-000 ITEM NO. 9: SU L3101VC4-FPP ITEM NO. 10: D L3201VC4-FPP ITEM NO. 11: E NO BLEED VALVE ITEM NO. 12: F	1 1 JCTION 1 DISCHA 1 BLEED E	4 5, 6 OR 7 N VALVE ANY DIGIT ARGE VALVE ANY DIGIT VALVE VALVE VALVE/STRAINER ANY DIGIT
L3900200-000 L3900300-000 ITEM NO. 9: SU L3101VC4-FPP ITEM NO. 10: D L3201VC4-FPP ITEM NO. 11: E NO BLEED VALVE ITEM NO. 12: F J40187	1 1 JCTION 1 DISCHA 1 BLEED E	4 5, 6 OR 7 N VALVE ANY DIGIT ARGE VALVE ANY DIGIT VALVE VALVE VALVE/STRAINER ANY DIGIT
L3900200-000 L3900300-000 ITEM NO. 9: SU L3101VC4-FPP ITEM NO. 10: D L3201VC4-FPP ITEM NO. 11: E NO BLEED VALVE ITEM NO. 12: F J40187 ITEM NO. 13: II	1 1 JCTION 1 DISCHA 1 BLEED E FOOT V 1 NJECT	4 5, 6 OR 7 N VALVE ANY DIGIT ARGE VALVE ANY DIGIT VALVE VALVE/STRAINER ANY DIGIT ION VALVE ANY DIGIT
L3900200-000 L3900300-000 ITEM NO. 9: SU L3101VC4-FPP ITEM NO. 10: D L3201VC4-FPP ITEM NO. 11: E NO BLEED VALVE ITEM NO. 12: F J40187 ITEM NO. 13: II J41901	1 1 JCTION 1 DISCHA 1 BLEED E FOOT V 1 NJECT	4 5, 6 OR 7 N VALVE ANY DIGIT ARGE VALVE ANY DIGIT VALVE VALVE/STRAINER ANY DIGIT ION VALVE ANY DIGIT
L3900200-000 L3900300-000 ITEM NO. 9: SU L3101VC4-FPP ITEM NO. 10: E L3201VC4-FPP ITEM NO. 11: E NO BLEED VALVE ITEM NO. 12: F J40187 ITEM NO. 13: II J41901 REPLACEMENT	1 1 1 1 1 1 1 1 1 1 1 1 1 1 1 1 1 1 1	A 5, 6 OR 7 N VALVE ANY DIGIT ARGE VALVE ANY DIGIT VALVE ANY DIGIT ION VALVE ANY DIGIT ES E+ SERIES AND E SERIES PUMPS
L3900200-000 L3900300-000 ITEM NO. 9: SU L3101VC4-FPP ITEM NO. 10: D L3201VC4-FPP ITEM NO. 11: E NO BLEED VALVE ITEM NO. 12: F J40187 ITEM NO. 13: II J41901 REPLACEMENT	1 1 1 1 1 1 1 1 1 1 1 1 1 1 1 1 1 1 1	ANY DIGIT ANY DIGIT ANY DIGIT ANY DIGIT ANY DIGIT ALVE/STRAINER ANY DIGIT ION VALVE ANY DIGIT ES E+ SERIES AND E SERIES PUMPS WITH FUSE HOLDER A+, C, C+ AND E SERIES PUMPS

There is a KOPkit (rebuild kit) available for your pump that includes items 1, 2, 5, 7, 8, 9, 10 and a bleed valve o-ring

Model	L	Р	Н	7	S	Α	-	Р	٧	С	4	-	Χ	Χ	Χ
KOPkit Number				7				Р	٧	С	4				

PVCB WET END PARTS

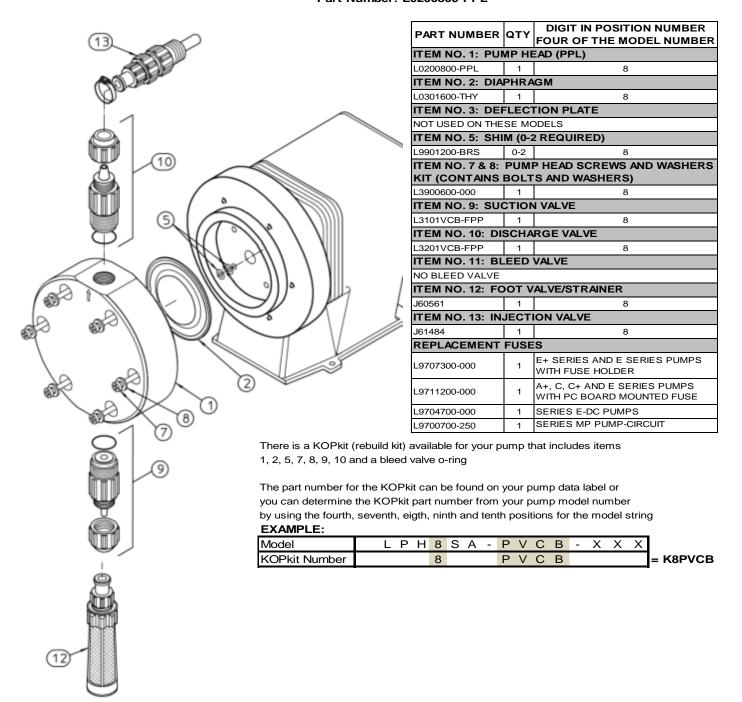
The following part numbers are the pump models with liquid end code PVCB in the model EXAMPLE: LPH8SA-PVCB-XXX

Use the fourth digit in the model number from your pump to identify the part numbers below

EXAMPLE MODEL:

Position	1	2	3	4	5	6	-	7	8	9	10	-	11	12	13
Model:	L	Р	Τ	8	S	Α	-	Р	٧	С	В	-	Х	Х	Х

For example the pump head (ITEM #1) for this pump would be: Part Number: L0200800-PPL



PVS3 WET END PARTS

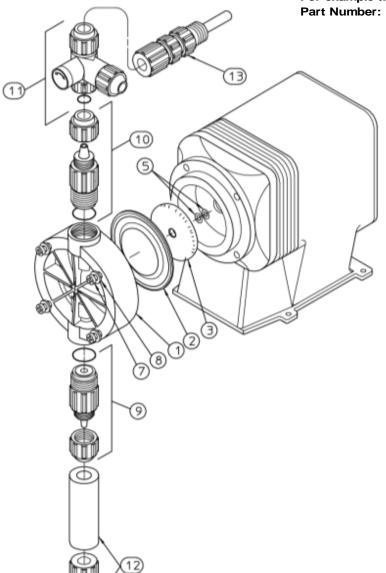
The following part numbers are the pump models with liquid end code PVS3 in the model EXAMPLE: LME4TA-PVS3-XXX

Use the fourth digit in the model number from your pump to identify the part numbers below

EXAMPLE MODEL:

Position	1 2	3 4	5 6	-	7	8	9	10	-	11	12	13
Model:	LM	4	ТА	-	Р	٧	S	3	-	Х	Х	Χ

For example the pump head (ITEM #1) for this pump would be: Part Number: L0200400-FPP



PART NUMBER	QTY	DIGIT IN POSITION NUMBER FOUR OF THE MODEL NUMBER
ITEM NO. 1: PU	MP HE	
L0200400-FPP	1	4
L0200500-FPP	1	5
L0200600-FPP	1	6
L0200700-FPP	1	7
ITEM NO. 2: DIA	PHRA	GM
L0301100-THY	1	4
L0301200-THY	1	5
L0301300-THY	1	6
L0301400-THY	1	7
ITEM NO. 3: DE	FLECT	TION PLATE
L2100400-FPP	1	4
L2100500-FPP	1	5
L2100600-FPP	1	6
L2100700-FPP	1	7
ITEM NO. 5: SH	IM (0-2	REQUIRED)
L9901200-BRS	0-2	ANY DIGIT
ITEM NO. 7 & 8:	PUMI	PHEAD SCREWS AND WASHERS
KIT (CONTAINS	BOLT	S AND WASHERS)
L3900200-000	1	4
L3900300-000	1	5, 6 OR 7
ITEM NO. 9: SU		VALVE
ITEM NO. 9: SU	CTION	ANY DIGIT
ITEM NO. 9: SU L3101VS3-FPP ITEM NO. 10: DI	CTION	ANY DIGIT RGE VALVE
ITEM NO. 9: SU L3101VS3-FPP ITEM NO. 10: DI L3201VS3-FPP	1 SCHA	ANY DIGIT RGE VALVE ANY DIGIT
ITEM NO. 9: SUI L3101VS3-FPP ITEM NO. 10: DI L3201VS3-FPP ITEM NO. 11: BI	1 SCHA	ANY DIGIT RGE VALVE ANY DIGIT
ITEM NO. 9: SUI L3101VS3-FPP ITEM NO. 10: DI L3201VS3-FPP ITEM NO. 11: BI L3300V03-FPP	CTION 1 SCHA 1 EED 1	ANY DIGIT RGE VALVE ANY DIGIT VALVE ANY DIGIT
ITEM NO. 9: SUI L3101VS3-FPP ITEM NO. 10: DI L3201VS3-FPP ITEM NO. 11: BI L3300V03-FPP	CTION 1 SCHA 1 EED 1	N VALVE ANY DIGIT RGE VALVE ANY DIGIT VALVE
ITEM NO. 9: SUI L3101VS3-FPP ITEM NO. 10: DI L3201VS3-FPP ITEM NO. 11: BI L3300V03-FPP ITEM NO. 12: FO J40141	CTION 1 SCHA 1 EED 1 OOT V	ANY DIGIT RGE VALVE ANY DIGIT VALVE ANY DIGIT ALVE/STRAINER ANY DIGIT
ITEM NO. 9: SUI L3101VS3-FPP ITEM NO. 10: DI L3201VS3-FPP ITEM NO. 11: BI L3300V03-FPP ITEM NO. 12: FO	CTION 1 SCHA 1 EED 1 OOT V	ANY DIGIT RGE VALVE ANY DIGIT VALVE ANY DIGIT ALVE/STRAINER ANY DIGIT
ITEM NO. 9: SUI L3101VS3-FPP ITEM NO. 10: DI L3201VS3-FPP ITEM NO. 11: BI L3300V03-FPP ITEM NO. 12: FO J40141 ITEM NO. 13: IN J41882	SCHA 1 SCHA 1 -EED 1 DOT W 1 JECT	ANY DIGIT RGE VALVE ANY DIGIT VALVE ANY DIGIT ALVE/STRAINER ANY DIGIT ION VALVE ANY DIGIT
ITEM NO. 9: SUI L3101VS3-FPP ITEM NO. 10: DI L3201VS3-FPP ITEM NO. 11: BI L3300V03-FPP ITEM NO. 12: FO J40141 ITEM NO. 13: IN	SCHA 1 SCHA 1 -EED 1 DOT W 1 JECT	ANY DIGIT RGE VALVE ANY DIGIT VALVE ANY DIGIT ALVE/STRAINER ANY DIGIT ION VALVE ANY DIGIT
ITEM NO. 9: SUI L3101VS3-FPP ITEM NO. 10: DI L3201VS3-FPP ITEM NO. 11: BI L3300V03-FPP ITEM NO. 12: FO J40141 ITEM NO. 13: IN J41882	SCHA 1 SCHA 1 -EED 1 DOT W 1 JECT	ANY DIGIT RGE VALVE ANY DIGIT VALVE ANY DIGIT ALVE/STRAINER ANY DIGIT ION VALVE ANY DIGIT
ITEM NO. 9: SUI L3101VS3-FPP ITEM NO. 10: DI L3201VS3-FPP ITEM NO. 11: BI L3300V03-FPP ITEM NO. 12: FO J40141 ITEM NO. 13: IN J41882 REPLACEMENT	SCHA 1 SCHA 1 LEED 1 DOT W 1 JECT 1 FUSE	ANY DIGIT RGE VALVE ANY DIGIT VALVE ANY DIGIT ALVE/STRAINER ANY DIGIT ION VALVE ANY DIGIT ES E+ SERIES AND E SERIES PUMPS
ITEM NO. 9: SUI L3101VS3-FPP ITEM NO. 10: DI L3201VS3-FPP ITEM NO. 11: BI L3300V03-FPP ITEM NO. 12: FO J40141 ITEM NO. 13: IN J41882 REPLACEMENT L9707300-000	TION 1 SCHA 1 EED 1 DOT V 1 JECT 1 FUSE	ANY DIGIT RGE VALVE ANY DIGIT VALVE ANY DIGIT ALVE/STRAINER ANY DIGIT ION VALVE ANY DIGIT S E+ SERIES AND E SERIES PUMPS WITH FUSE HOLDER A+, C, C+ AND E SERIES PUMPS

There is a KOPkit (rebuild kit) available for your pump that includes items 1, 2, 5, 7, 8, 9, 10 and a bleed valve o-ring

Model	LME4	T A -	P V S 3	- X X X	
KOPkit Number	4		PVS3		= K7PVS3

PVT1 WET END PARTS

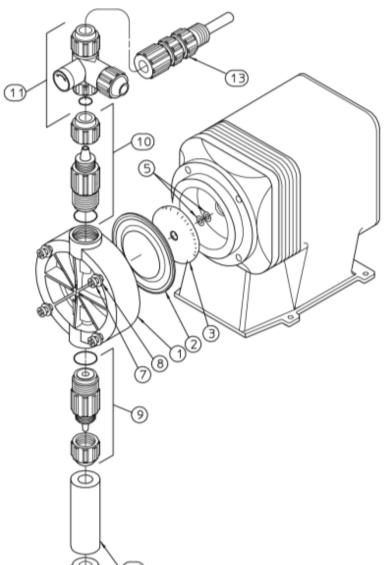
The following part numbers are the pump models with liquid end code PVT1 in the model EXAMPLE: LPA2SA-PVT1-XXX

Use the fourth digit in the model number from your pump to identify the part numbers below

EXAMPLE MODEL:

Position	1	2	3	4	5	6	-	7	8	9	10	-	11	12	13
Model:	L	Р	Α	2	S	Α	-	Р	V	Т	1	-	Χ	Χ	Χ

For example the pump head (ITEM #1) for this pump would be: Part Number: L0200900-FPP



PART NUMBER	QTY	DIGIT IN POSITION NUMBER FOUR OF THE MODEL NUMBER
ITEM NO. 1: PU	мр н	EAD (FPP)
L0200900-FPP	1	2
L0200300-FPP	1	3
L0200400-FPP	1	4
ITEM NO. 2: DIA	PHRA	MGM
L0300900-THY	1	2
L0301000-THY	1	3
L0301100-THY	1	4
ITEM NO. 3: DE	FLEC	TION PLATE
L2100200-FPP	1	2
L2100300-FPP	1	3
L2100400-FPP	1	4
ITEM NO. 5: SH	M (0-2	2 REQUIRED)
L9901200-BRS	0-2	ANY DIGIT
		P HEAD SCREWS AND WASHERS
•	т —	S AND WASHERS)
L3900200-000	1	2, 3 OR 4
L3900200-000 ITEM NO. 9: SU	1 CTION	2, 3 OR 4 N VALVE
L3900200-000 ITEM NO. 9: SU(L3101VT1-FPP	1 CTION 1	2, 3 OR 4 N VALVE ANY DIGIT
L3900200-000 ITEM NO. 9: SUC L3101VT1-FPP ITEM NO. 10: DI	1 CTION 1 SCHA	2, 3 OR 4 N VALVE ANY DIGIT RGE VALVE
L3900200-000 ITEM NO. 9: SU L3101VT1-FPP ITEM NO. 10: DI L3201VT1-FPP	1 CTION 1 SCHA	2, 3 OR 4 N VALVE ANY DIGIT RGE VALVE ANY DIGIT
L3900200-000 ITEM NO. 9: SU(L3101VT1-FPP ITEM NO. 10: DI L3201VT1-FPP ITEM NO. 11: BI	1 CTION 1 SCHA 1 EED	2, 3 OR 4 N VALVE ANY DIGIT RGE VALVE ANY DIGIT VALVE
L3900200-000 ITEM NO. 9: SU(L3101VT1-FPP ITEM NO. 10: DI L3201VT1-FPP ITEM NO. 11: BI L3300V01-FPP	1 CTION 1 SCHA 1 -EED	2, 3 OR 4 N VALVE ANY DIGIT RGE VALVE ANY DIGIT VALVE ANY DIGIT
L3900200-000 ITEM NO. 9: SU(L3101VT1-FPP ITEM NO. 10: DI L3201VT1-FPP ITEM NO. 11: BI L3300V01-FPP	1 CTION 1 SCHA 1 -EED	2, 3 OR 4 N VALVE ANY DIGIT RGE VALVE ANY DIGIT VALVE
L3900200-000 ITEM NO. 9: SU L3101VT1-FPP ITEM NO. 10: DI L3201VT1-FPP ITEM NO. 11: BI L3300V01-FPP ITEM NO. 12: FC J40124	1 CTION 1 SCHA 1 -EED 1 DOT V	2, 3 OR 4 N VALVE ANY DIGIT RGE VALVE ANY DIGIT VALVE ANY DIGIT VALVE/STRAINER ANY DIGIT
L3900200-000 ITEM NO. 9: SU L3101VT1-FPP ITEM NO. 10: DI L3201VT1-FPP ITEM NO. 11: BI L3300V01-FPP ITEM NO. 12: FC	1 CTION 1 SCHA 1 -EED 1 DOT V	2, 3 OR 4 N VALVE ANY DIGIT RGE VALVE ANY DIGIT VALVE ANY DIGIT VALVE/STRAINER ANY DIGIT
L3900200-000 ITEM NO. 9: SUC L3101VT1-FPP ITEM NO. 10: DI L3201VT1-FPP ITEM NO. 11: BI L3300V01-FPP ITEM NO. 12: FO J40124 ITEM NO. 13: IN	1 SCHA 1 -EED 1 DOT V 1 JECT	2, 3 OR 4 N VALVE ANY DIGIT RGE VALVE ANY DIGIT VALVE ANY DIGIT ALVE/STRAINER ANY DIGIT ION VALVE ANY DIGIT
L3900200-000 ITEM NO. 9: SUCL3101VT1-FPP ITEM NO. 10: DI L3201VT1-FPP ITEM NO. 11: BI L3300V01-FPP ITEM NO. 12: FO J40124 ITEM NO. 13: IN J41774	1 SCHA 1 -EED 1 DOT V 1 JECT	2, 3 OR 4 N VALVE ANY DIGIT RGE VALVE ANY DIGIT VALVE ANY DIGIT ALVE/STRAINER ANY DIGIT ION VALVE ANY DIGIT
L3900200-000 ITEM NO. 9: SUCL3101VT1-FPP ITEM NO. 10: DI L3201VT1-FPP ITEM NO. 11: BI L3300V01-FPP ITEM NO. 12: FO J40124 ITEM NO. 13: IN J41774 REPLACEMENT	1 SCHA 1 SCHA 1 EED 1 DOT V 1 JECT 1 FUSE	2, 3 OR 4 N VALVE ANY DIGIT RGE VALVE ANY DIGIT VALVE ANY DIGIT ALVE/STRAINER ANY DIGIT ION VALVE ANY DIGIT S E+ SERIES AND E SERIES PUMPS
L3900200-000 ITEM NO. 9: SUCL3101VT1-FPP ITEM NO. 10: DI L3201VT1-FPP ITEM NO. 11: BI L3300V01-FPP ITEM NO. 12: FO J40124 ITEM NO. 13: IN J41774 REPLACEMENT L9707300-000	1 CTION 1 SCHA 1 -EED 1 DOT V 1 JECT 1 FUSE	2, 3 OR 4 N VALVE ANY DIGIT RGE VALVE ANY DIGIT VALVE ANY DIGIT ALVE/STRAINER ANY DIGIT ION VALVE ANY DIGIT SE E+ SERIES AND E SERIES PUMPS WITH FUSE HOLDER A+, C, C+ AND E SERIES PUMPS

There is a KOPkit (rebuild kit) available for your pump that includes items 1, 2, 5, 7, 8, 9, 10 and a bleed valve o-ring

The part number for the KOPkit can be found on your pump data label or you can determine the KOPkit part number from your pump model number by using the fourth, seventh, eigth, ninth and tenth positions for the model string

Model	LPA2	SA-	P V T 1	- X X X	
KOPkit Number	2		P V T 1		= K4

PVT3 WET END PARTS

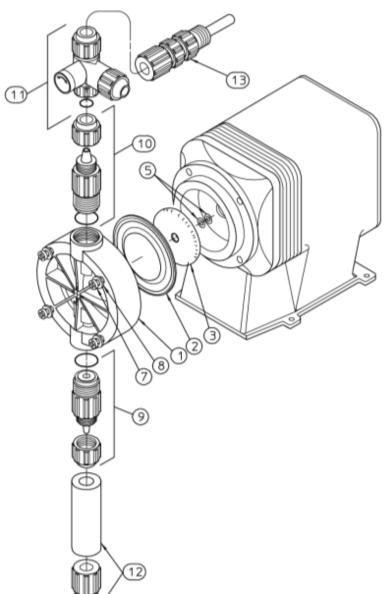
The following part numbers are the pump models with liquid end code PVT3 in the model EXAMPLE: LPH7MA-PVT3-XXX

> Use the fourth digit in the model number from your pump to identify the part numbers below

EXAMPLE MODEL:

Position	1	2	3	4	5	6	-	7	8	9	10	-	11	12	13
Model:	L	Р	I	7	ഗ	Α	-	Р	V	Т	3	-	Χ	Χ	Х

For example the pump head (ITEM #1) for this pump would be: Part Number: L0200700-FPP



PART NUMBER	QTY	DIGIT IN POSITION NUMBER FOUR OF THE MODEL NUMBER
		FOUR OF THE MODEL NUMBER
ITEM NO. 1: PUI		<u> </u>
L0200400-FPP	1	4
L0200500-FPP	1	5
L0200600-FPP	1	6
L0200700-FPP	1	7
ITEM NO. 2: DIA	PHRA	GM
L0301100-THY	1	4
L0301200-THY	1	5
L0301300-THY	1	6
L0301400-THY	1	7
ITEM NO. 3: DEF	FLEC	FION PLATE
L2100400-FPP	1	4
L2100500-FPP	1	5
L2100600-FPP	1	6
L2100700-FPP	1	7
ITEM NO. 5: SHI	M (0-2	REQUIRED)
L9901200-BRS	0-2	ANY DIGIT
		P HEAD SCREWS AND WASHERS 'S AND WASHERS)
L3900200-000	1	4
L3900300-000	1	5, 6 OR 7
ITEM NO. 9: SU	CTION	VALVE
L3101VT3-FPP	1	ANY DIGIT
ITEM NO. 10: DI	SCHA	RGE VALVE
ITEM NO. 10: DI: L3201VT3-FPP	SCHA 1	RGE VALVE ANY DIGIT
	1	ANY DIGIT
L3201VT3-FPP	1	ANY DIGIT
L3201VT3-FPP ITEM NO. 11: BL L3300V03-FPP	1 EED	ANY DIGIT VALVE ANY DIGIT
L3201VT3-FPP ITEM NO. 11: BL L3300V03-FPP	1 EED	ANY DIGIT VALVE
L3201VT3-FPP ITEM NO. 11: BL L3300V03-FPP ITEM NO. 12: FO	1 1 OOT V	ANY DIGIT VALVE ANY DIGIT ALVE/STRAINER ANY DIGIT
L3201VT3-FPP ITEM NO. 11: BL L3300V03-FPP ITEM NO. 12: FC J40125	1 1 OOT V	ANY DIGIT VALVE ANY DIGIT ALVE/STRAINER ANY DIGIT
L3201VT3-FPP ITEM NO. 11: BL L3300V03-FPP ITEM NO. 12: FC J40125 ITEM NO. 13: IN.	1 1 OOT V 1 JECT	ANY DIGIT VALVE ANY DIGIT ALVE/STRAINER ANY DIGIT ON VALVE ANY DIGIT
L3201VT3-FPP ITEM NO. 11: BL L3300V03-FPP ITEM NO. 12: FC J40125 ITEM NO. 13: IN. J41775	1 1 OOT V 1 JECT	ANY DIGIT VALVE ANY DIGIT ALVE/STRAINER ANY DIGIT ON VALVE ANY DIGIT
L3201VT3-FPP ITEM NO. 11: BL L3300V03-FPP ITEM NO. 12: FC J40125 ITEM NO. 13: IN. J41775 REPLACEMENT	1 DOT W 1 JECT 1 FUSE	ANY DIGIT VALVE ANY DIGIT ALVE/STRAINER ANY DIGIT ON VALVE ANY DIGIT S E+ SERIES AND E SERIES PUMPS
L3201VT3-FPP ITEM NO. 11: BL L3300V03-FPP ITEM NO. 12: FC J40125 ITEM NO. 13: IN. J41775 REPLACEMENT L9707300-000	1 DOT V 1 JECT 1 FUSE	ANY DIGIT VALVE ANY DIGIT ALVE/STRAINER ANY DIGIT ON VALVE ANY DIGIT S E+ SERIES AND E SERIES PUMPS WITH FUSE HOLDER A+, C, C+ AND E SERIES PUMPS

There is a KOPkit (rebuild kit) available for your pump that includes items 1, 2, 5, 7, 8, 9, 10 and a bleed valve o-ring

The part number for the KOPkit can be found on your pump data label or you can determine the KOPkit part number from your pump model number by using the fourth, seventh, eigth, ninth and tenth positions for the model string

Model	L	Р	Н	7	М	Α	-	Р	٧	Т	3	-	Χ	Χ	Χ
KOPkit Number				7				Р	٧	Т	3				

VHC1 WET END PARTS

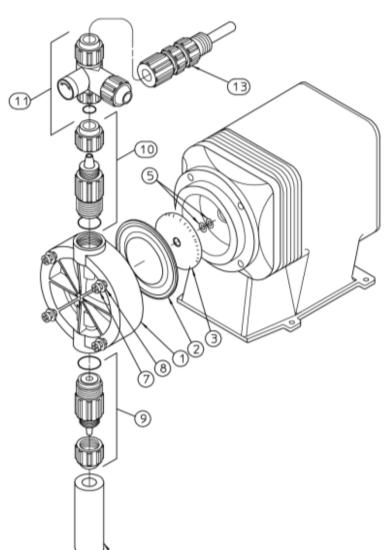
The following part numbers are the pump models with liquid end code VHC1 in the model EXAMPLE: LB64SA-VHC1-XXX

Use the fourth digit in the model number from your pump to identify the part numbers below

EXAMPLE MODEL:

Position	1	2	3	4	5	6	-	7	8	9	10	-	11	12	13
Model:	L	В	6	4	S	Α	-	٧	Н	С	1	-	Χ	Χ	Χ

For example the pump head (ITEM #1) for this pump would be: Part Number: L0200400-PVC



PART NUMBER	ОТУ	DIGIT IN POSITION NUMBER
PARI NUMBER	QIT	FOUR OF THE MODEL NUMBER
ITEM NO. 1: PU	MP H	EAD (PVC)
L0200900-PVC	1	2
L0200300-PVC	1	3
L0200400-PVC	1	4
ITEM NO. 2: DIA	PHRA	GM
L0300900-THY	1	2
L0301000-THY	1	3
L0301100-THY	1	4
ITEM NO. 3: DE	FLEC	TION PLATE
L2100200-FPP	1	2
L2100300-FPP	1	3
L2100400-FPP	1	4
ITEM NO. 5: SH	IM (0-2	REQUIRED)
L9901200-BRS	0-2	ANY DIGIT
2000.200 2.10	. ~ ~	
		P HEAD SCREWS AND WASHERS
ITEM NO. 7 & 8:	PUM	P HEAD SCREWS AND WASHERS 'S AND WASHERS)
ITEM NO. 7 & 8:	PUM	
ITEM NO. 7 & 8: KIT (CONTAINS	PUMI BOLT	S AND WASHERS) 2, 3 OR 4
ITEM NO. 7 & 8: KIT (CONTAINS L3900200-000	PUMI BOLT	S AND WASHERS) 2, 3 OR 4
ITEM NO. 7 & 8: KIT (CONTAINS L3900200-000 ITEM NO. 9: SU	PUMI BOLT 1 CTION	2, 3 OR 4 VALVE ANY DIGIT
ITEM NO. 7 & 8: KIT (CONTAINS L3900200-000 ITEM NO. 9: SU L3101HC1-PVC	PUMI BOLT 1 CTION	2, 3 OR 4 VALVE ANY DIGIT
ITEM NO. 7 & 8: KIT (CONTAINS L3900200-000 ITEM NO. 9: SU L3101HC1-PVC ITEM NO. 10: D	PUMI BOLT 1 CTION 1 ISCHA	2, 3 OR 4 VALVE ANY DIGIT RGE VALVE ANY DIGIT
ITEM NO. 7 & 8: KIT (CONTAINS L3900200-000 ITEM NO. 9: SU L3101HC1-PVC ITEM NO. 10: D L3201HC1-PVC	PUMI BOLT 1 CTION 1 ISCHA	2, 3 OR 4 VALVE ANY DIGIT RGE VALVE ANY DIGIT
ITEM NO. 7 & 8: KIT (CONTAINS L3900200-000 ITEM NO. 9: SU L3101HC1-PVC ITEM NO. 10: D L3201HC1-PVC ITEM NO. 11: B L3300H01-PVC	PUMI BOLT 1 CTION 1 ISCHA 1 LEED	2, 3 OR 4 N VALVE ANY DIGIT RGE VALVE ANY DIGIT VALVE
ITEM NO. 7 & 8: KIT (CONTAINS L3900200-000 ITEM NO. 9: SU L3101HC1-PVC ITEM NO. 10: D L3201HC1-PVC ITEM NO. 11: B L3300H01-PVC	PUMI BOLT 1 CTION 1 ISCHA 1 LEED	2, 3 OR 4 N VALVE ANY DIGIT RGE VALVE ANY DIGIT VALVE ANY DIGIT VALVE ANY DIGIT
ITEM NO. 7 & 8: KIT (CONTAINS L3900200-000 ITEM NO. 9: SU L3101HC1-PVC ITEM NO. 10: D L3201HC1-PVC ITEM NO. 11: B L3300H01-PVC ITEM NO. 12: F6	PUMI BOLT 1 CTION 1 ISCHA 1 LEED 1 OOT V	2, 3 OR 4 N VALVE ANY DIGIT RGE VALVE ANY DIGIT VALVE ANY DIGIT VALVE ANY DIGIT ALVE/STRAINER ANY DIGIT
ITEM NO. 7 & 8: KIT (CONTAINS L3900200-000 ITEM NO. 9: SU L3101HC1-PVC ITEM NO. 10: D L3201HC1-PVC ITEM NO. 11: B L3300H01-PVC ITEM NO. 12: F0 J60717	PUMI BOLT 1 CTION 1 ISCHA 1 LEED 1 OOT V	2, 3 OR 4 N VALVE ANY DIGIT RGE VALVE ANY DIGIT VALVE ANY DIGIT VALVE ANY DIGIT ALVE/STRAINER ANY DIGIT
ITEM NO. 7 & 8: KIT (CONTAINS L3900200-000 ITEM NO. 9: SU L3101HC1-PVC ITEM NO. 10: D L3201HC1-PVC ITEM NO. 11: B L3300H01-PVC ITEM NO. 12: F0 J60717 ITEM NO. 13: IN	PUMIBOLT 1 CTION 1 ISCHA 1 LEED 1 USCHA 1 ISCHA ISC	2, 3 OR 4 N VALVE ANY DIGIT RGE VALVE ANY DIGIT VALVE ANY DIGIT VALVE ANY DIGIT ALVE/STRAINER ANY DIGIT ON VALVE ANY DIGIT
ITEM NO. 7 & 8: KIT (CONTAINS L3900200-000 ITEM NO. 9: SU L3101HC1-PVC ITEM NO. 10: D L3201HC1-PVC ITEM NO. 11: B L3300H01-PVC ITEM NO. 12: F0 J60717 ITEM NO. 13: IN 41693	PUMIBOLT 1 CTION 1 ISCHA 1 LEED 1 USCHA 1 ISCHA ISC	2, 3 OR 4 N VALVE ANY DIGIT RGE VALVE ANY DIGIT VALVE ANY DIGIT VALVE ANY DIGIT ALVE/STRAINER ANY DIGIT ON VALVE ANY DIGIT
ITEM NO. 7 & 8: KIT (CONTAINS L3900200-000 ITEM NO. 9: SU L3101HC1-PVC ITEM NO. 10: D L3201HC1-PVC ITEM NO. 11: B L3300H01-PVC ITEM NO. 12: F0 J60717 ITEM NO. 13: IN 41693 REPLACEMENT	PUMI BOLT 1 CTION 1 ISCHA 1 LEED 1 OOT V 1 IJECT 1	2, 3 OR 4 N VALVE ANY DIGIT RGE VALVE ANY DIGIT VALVE ANY DIGIT ALVE/STRAINER ANY DIGIT ON VALVE ANY DIGIT ES E+ SERIES AND E SERIES PUMPS
ITEM NO. 7 & 8: KIT (CONTAINS L3900200-000 ITEM NO. 9: SU L3101HC1-PVC ITEM NO. 10: D L3201HC1-PVC ITEM NO. 11: B L3300H01-PVC ITEM NO. 12: F0 J60717 ITEM NO. 13: IN 41693 REPLACEMENT L9707300-000	PUMI BOLT 1 CTION 1 ISCHA 1 LEED 1 OOT V 1 IJECT 1	2, 3 OR 4 N VALVE ANY DIGIT RGE VALVE ANY DIGIT VALVE ANY DIGIT ALVE/STRAINER ANY DIGIT ION VALVE ANY DIGIT S E+ SERIES AND E SERIES PUMPS WITH FUSE HOLDER A+, C, C+ AND E SERIES PUMPS

There is a KOPkit (rebuild kit) available for your pump that includes items 1, 2, 5, 7, 8, 9, 10 and a bleed valve o-ring $\frac{1}{2}$

The part number for the KOPkit can be found on your pump data label or you can determine the KOPkit part number from your pump model number by using the fourth, seventh, eigth, ninth and tenth positions for the model string **EXAMPLE**:

Model	L B 6 4	SA-	V H C	1	-	Χ	Χ	Χ
KOPkit Number	4		V H C	1				

= K4VHC1

VHC2 WET END PARTS

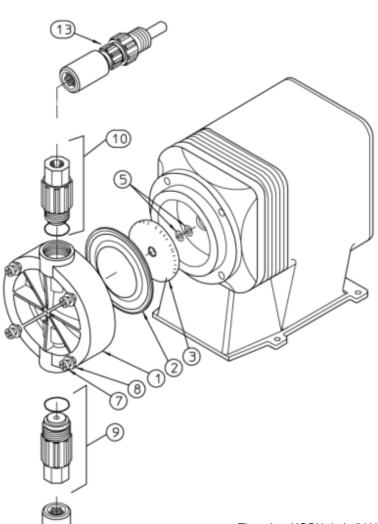
The following part numbers are the pump models with liquid end code VHC2 in the model EXAMPLE: LB64SA-VHC2-XXX

Use the fourth digit in the model number from your pump to identify the part numbers below

EXAMPLE MODEL:

Position	1	2	3	4	5	6	-	7	8	9	10	-	11	12	13
Model:	L	В	6	4	S	Α	-	V	Н	С	2	-	Χ	Χ	Χ

For example the pump head (ITEM #1) for this pump would be: Part Number: L0200400-PVC



PART NUMBER	QTY	DIGIT IN POSITION NUMBER FOUR OF THE MODEL NUMBER
ITEM NO. 1: PUI	MP HE	AD (PVC)
L0200900-PVC	1	2
L0200300-PVC	1	3
L0200400-PVC	1	4
ITEM NO. 2: DIA	PHRA	GM
L0300900-THY	1	2
L0301000-THY	1	3
L0301100-THY	1	4
ITEM NO. 3: DEI	FLECT	TION PLATE
L2100200-FPP	1	2
L2100300-FPP	1	3
L2100400-FPP	1	4
ITEM NO. 5: SHI	M (0-2	REQUIRED)
L9901200-BRS	0-2	ANY DIGIT
KIT (CONTAINS	BOLT	S AND WASHERS)
L3900200-000	1	2, 3 OR 4
L3900200-000 ITEM NO. 9: SU		,
ITEM NO. 9: SUC L3101HC2-PVC	CTION	ANY DIGIT
ITEM NO. 9: SU	CTION	ANY DIGIT
ITEM NO. 9: SUG L3101HC2-PVC ITEM NO. 10: DIS L3201HC2-PVC	1 SCHA	ANY DIGIT ANY DIGIT ANY DIGIT
ITEM NO. 9: SUG L3101HC2-PVC ITEM NO. 10: DI	1 SCHA	ANY DIGIT ANY DIGIT ANY DIGIT
ITEM NO. 9: SUC L3101HC2-PVC ITEM NO. 10: DI L3201HC2-PVC ITEM NO. 11: BL NO BLEED VALVE	1 SCHA 1 LEED	ANY DIGIT RGE VALVE ANY DIGIT ANY DIGIT VALVE
ITEM NO. 9: SUC L3101HC2-PVC ITEM NO. 10: DI L3201HC2-PVC ITEM NO. 11: BL NO BLEED VALVE	1 SCHA 1 LEED	ANY DIGIT ANY DIGIT ANY DIGIT
ITEM NO. 9: SU(L3101HC2-PVC ITEM NO. 10: DI L3201HC2-PVC ITEM NO. 11: BL NO BLEED VALVE ITEM NO. 12: FC J60701	1 SCHALL 1 LEED OOT W	ANY DIGIT RGE VALVE ANY DIGIT ANY DIGIT VALVE ALVE/STRAINER ANY DIGIT
ITEM NO. 9: SUC L3101HC2-PVC ITEM NO. 10: DI L3201HC2-PVC ITEM NO. 11: BL NO BLEED VALVE ITEM NO. 12: FC	1 SCHALL 1 LEED OOT W	ANY DIGIT RGE VALVE ANY DIGIT ANY DIGIT VALVE ALVE/STRAINER ANY DIGIT
ITEM NO. 9: SU(L3101HC2-PVC ITEM NO. 10: DI L3201HC2-PVC ITEM NO. 11: BL NO BLEED VALVE ITEM NO. 12: FC J60701 ITEM NO. 13: IN. J41911	SCHA 1 SCHA 1 LEED OOT W 1 JECT	ANY DIGIT RGE VALVE ANY DIGIT VALVE ALVE/STRAINER ANY DIGIT ION VALVE ANY DIGIT
ITEM NO. 9: SUC L3101HC2-PVC ITEM NO. 10: DIS L3201HC2-PVC ITEM NO. 11: BL NO BLEED VALVE ITEM NO. 12: FC J60701 ITEM NO. 13: IN.	SCHA 1 SCHA 1 LEED OOT W 1 JECT	ANY DIGIT RGE VALVE ANY DIGIT VALVE ALVE/STRAINER ANY DIGIT ION VALVE ANY DIGIT
ITEM NO. 9: SU(L3101HC2-PVC ITEM NO. 10: DI L3201HC2-PVC ITEM NO. 11: BL NO BLEED VALVE ITEM NO. 12: FC J60701 ITEM NO. 13: IN. J41911	SCHA 1 SCHA 1 LEED OOT W 1 JECT	ANY DIGIT RGE VALVE ANY DIGIT VALVE ALVE/STRAINER ANY DIGIT ION VALVE ANY DIGIT
ITEM NO. 9: SUC L3101HC2-PVC ITEM NO. 10: DI L3201HC2-PVC ITEM NO. 11: BL NO BLEED VALVE ITEM NO. 12: FO J60701 ITEM NO. 13: IN J41911 REPLACEMENT	SCHA 1 SCHA 1 LEED OOT V 1 JECT 1 FUSE	ANY DIGIT RGE VALVE ANY DIGIT VALVE ANY DIGIT VALVE ANY DIGIT ION VALVE ANY DIGIT S E+ SERIES AND E SERIES PUMPS
ITEM NO. 9: SUG L3101HC2-PVC ITEM NO. 10: DIS L3201HC2-PVC ITEM NO. 11: BL NO BLEED VALVE ITEM NO. 12: FO J60701 ITEM NO. 13: IN. J41911 REPLACEMENT L9707300-000	1 SCHALL 1 LEED OF V 1 LEET 1 FUSE 1	ANY DIGIT RGE VALVE ANY DIGIT VALVE ANY DIGIT VALVE ANY DIGIT ION VALVE ANY DIGIT S E+ SERIES AND E SERIES PUMPS WITH FUSE HOLDER A+, C, C+ AND E SERIES PUMPS

There is a KOPkit (rebuild kit) available for your pump that includes items 1, 2, 5, 7, 8, 9, 10 and a bleed valve o-ring

Model	L	В	6	4	S	Α	-	V	Н	С	2	-	Χ	Χ	Χ	
KOPkit Number				4				V	Н	С	2					= K4VHC

VHC3 WET END PARTS

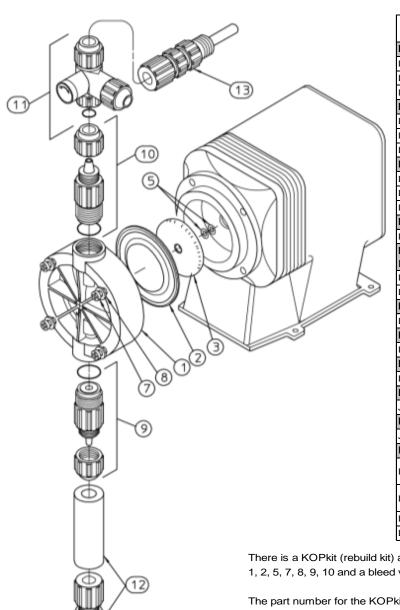
The following part numbers are the pump models with liquid end code VHC3 in the model EXAMPLE: LPH6SA-VHC3-XXX

Use the fourth digit in the model number from your pump to identify the part numbers below

EXAMPLE MODEL:

Position	1	2	3	4	5	6	-	7	8	9	10	-	11	12	13
Model:	L	Р	Η	6	S	Α	-	٧	Н	С	3	-	Χ	Χ	Х

For example the pump head (ITEM #1) for this pump would be: Part Number: L0200600-PVC



PART NUMBER	QTY	DIGIT IN POSITION NUMBER
ITEM NO. 1: PUI	МРЦ	FOUR OF THE MODEL NUMBER
L0200400-PVC	1	4
L0200500-PVC	1	5
L0200600-PVC	1	6
ITEM NO. 2: DIA		-
L0301100-THY	1	4
L0301200-THY	1	5
L0301200-THY	1	6
ITEM NO. 3: DE	<u> </u>	•
L2100400-FPP	1	4
L2100500-FPP	1	5
L2100600-FPP	1	6
ITEM NO. 5: SHI		· ·
L9901200-BRS	0-2	ANY DIGIT
		P HEAD SCREWS AND WASHERS
		S AND WASHERS)
L3900200-000	1	4
L3900300-000	1	5 OR 6
ITEM NO. 9: SU	CTION	N VALVE
L3101HC3-PVC	1	ANY DIGIT
ITEM NO. 10: DI	SCHA	RGE VALVE
L3201HC3-PVC	1	ANY DIGIT
ITEM NO. 11: BL	EED	VALVE
L3300H03-PVC	1	ANY DIGIT
ITEM NO. 12: FO	OT V	ALVE/STRAINER
J60729	1	ANY DIGIT
ITEM NO. 13: IN	JECT	ION VALVE
J41694	1	ANY DIGIT
REPLACEMENT	FUSE	S
L9707300-000	1	E+ SERIES AND E SERIES PUMPS WITH FUSE HOLDER
L9711200-000	1	A+, C, C+ AND E SERIES PUMPS WITH PC BOARD MOUNTED FUSE
L9704700-000	1	SERIES E-DC PUMPS
L9700700-250	1	SERIES MP PUMP-CIRCUIT
		I

There is a KOPkit (rebuild kit) available for your pump that includes items 1, 2, 5, 7, 8, 9, 10 and a bleed valve o-ring

The part number for the KOPkit can be found on your pump data label or you can determine the KOPkit part number from your pump model number by using the fourth, seventh, eigth, ninth and tenth positions for the model string **EXAMPLE**:

Model	L	Р	Н	6	S	Α	-	V	Н	С	3	-	Χ	Χ	Χ
KOPkit Number				6				V	Н	С	3				

= K6VHC3

VHC4 WET END PARTS

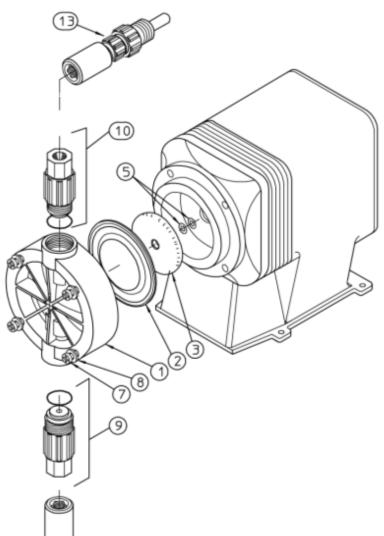
The following part numbers are the pump models with liquid end code VHC4 in the model EXAMPLE: LPH6SA-VHC4-XXX

Use the fourth digit in the model number from your pump to identify the part numbers below

EXAMPLE MODEL:

Position	1	2	3	4	5	6	-	7	8	9	10	-	11	12	13
Model:	L	Р	Н	6	S	Α	-	٧	Н	С	4	-	Χ	Χ	Χ

For example the pump head (ITEM #1) for this pump would be: Part Number: L0200600-PVC



		DIGIT IN DOCUTION NUMBER
PART NUMBER	QTY	DIGIT IN POSITION NUMBER FOUR OF THE MODEL NUMBER
ITEM NO. 1: PUI	MP HE	
L0200400-PVC	1	4
L0200500-PVC	1	5
L0200600-PVC	1	6
ITEM NO. 2: DIA	PHRA	GM
L0301100-THY	1	4
L0301200-THY	1	5
L0301300-THY	1	6
ITEM NO. 3: DE	FLEC	TION PLATE
L2100400-FPP	1	4
L2100500-FPP	1	5
L2100600-FPP	1	6
ITEM NO. 5: SHI	M (0-2	REQUIRED)
L9901200-BRS	0-2	ANY DIGIT
ITEM NO. 7 & 8:	PUM	P HEAD SCREWS AND WASHERS
KIT (CONTAINS	BOLT	S AND WASHERS)
L3900200-000	1	4
L3900300-000	1	5 OR 6
ITEM NO. 9: SU	CTION	N VALVE
	01101	
L3101HC4-PVC	1	ANY DIGIT
L3101HC4-PVC ITEM NO. 10: DI	1	ANY DIGIT
	1	ANY DIGIT
ITEM NO. 10: DI	1 SCHA	ANY DIGIT RGE VALVE ANY DIGIT
ITEM NO. 10: DI L3201HC4-PVC	1 SCHA	ANY DIGIT RGE VALVE ANY DIGIT
ITEM NO. 10: DI L3201HC4-PVC ITEM NO. 11: BI NO BLEED VALVE	1 SCHA 1 LEED	ANY DIGIT RGE VALVE ANY DIGIT
ITEM NO. 10: DI L3201HC4-PVC ITEM NO. 11: BI NO BLEED VALVE	1 SCHA 1 LEED	ANY DIGIT RGE VALVE ANY DIGIT VALVE
ITEM NO. 10: DI L3201HC4-PVC ITEM NO. 11: BI NO BLEED VALVE ITEM NO. 12: FC	1 SCHA 1 EED OOT V	ANY DIGIT RGE VALVE ANY DIGIT VALVE ALVE/STRAINER ANY DIGIT
ITEM NO. 10: DI L3201HC4-PVC ITEM NO. 11: BI NO BLEED VALVE ITEM NO. 12: FC J60701	1 SCHA 1 EED OOT V	ANY DIGIT RGE VALVE ANY DIGIT VALVE ALVE/STRAINER ANY DIGIT
ITEM NO. 10: DI L3201HC4-PVC ITEM NO. 11: BI NO BLEED VALVE ITEM NO. 12: FC J60701 ITEM NO. 13: IN	1 SCHA 1 LEED DOT V 1 JECT 1	ANY DIGIT RGE VALVE ANY DIGIT VALVE VALVE/STRAINER ANY DIGIT ION VALVE ANY DIGIT
ITEM NO. 10: DI L3201HC4-PVC ITEM NO. 11: BI NO BLEED VALVE ITEM NO. 12: FC J60701 ITEM NO. 13: IN J41904	1 SCHA 1 LEED DOT V 1 JECT 1	ANY DIGIT RGE VALVE ANY DIGIT VALVE ALVE/STRAINER ANY DIGIT ION VALVE ANY DIGIT
ITEM NO. 10: DI L3201HC4-PVC ITEM NO. 11: BI NO BLEED VALVE ITEM NO. 12: FC J60701 ITEM NO. 13: IN J41904 REPLACEMENT	SCHA 1 LEED DOT V 1 JECT 1 FUSE	ANY DIGIT RGE VALVE ANY DIGIT VALVE ANY DIGIT ALVE/STRAINER ANY DIGIT ION VALVE ANY DIGIT ES E+ SERIES AND E SERIES PUMPS
ITEM NO. 10: DI L3201HC4-PVC ITEM NO. 11: BI NO BLEED VALVE ITEM NO. 12: FC J60701 ITEM NO. 13: IN J41904 REPLACEMENT L9707300-000	1 SCHA 1 -EED DOT V 1 JECT 1 FUSE	ANY DIGIT RGE VALVE ANY DIGIT VALVE ALVE/STRAINER ANY DIGIT ION VALVE ANY DIGIT ES E+ SERIES AND E SERIES PUMPS WITH FUSE HOLDER A+, C, C+ AND E SERIES PUMPS

There is a KOPkit (rebuild kit) available for your pump that includes items 1, 2, 5, 7, 8, 9, 10 and a bleed valve o-ring

Model	L	Р	Н	6	S	Α	-	٧	Н	С	4	-	Χ	Χ	Χ	
KOPkit Number				6				V	Н	С	4					= K6VHC4

VHCA WET END PARTS

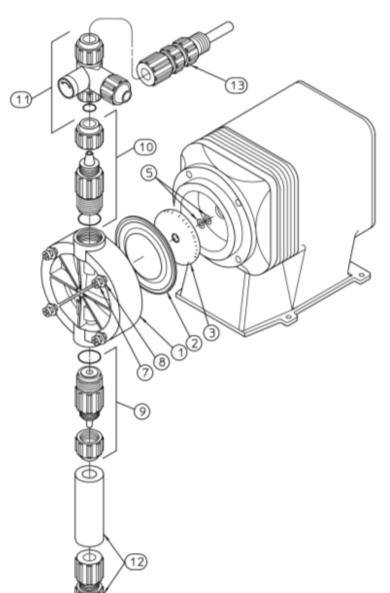
The following part numbers are the pump models with liquid end code VHCA in the model EXAMPLE: LME4TA-VHCA-XXX

Use the fourth digit in the model number from your pump to identify the part numbers below

EXAMPLE MODEL:

Position	1	2	3	4	5	6	-	7	8	9	10	-	11	12	13
Model:	L	М	Е	4	Т	Α	-	٧	Н	С	Α	-	Х	Х	Х

For example the pump head (ITEM #1) for this pump would be: Part Number: L0200400-PVC



PART NUMBER	ΩTV	DIGIT IN POSITION NUMBER
PART NUMBER	QII	FOUR OF THE MODEL NUMBER
ITEM NO. 1: PUI	MP HE	EAD (PVC)
L0200900-PVC	1	2
L0200300-PVC	1	3
L0200400-PVC	1	4
ITEM NO. 2: DIA	PHRA	GM
L0300900-THY	1	2
L0301000-THY	1	3
L0301100-THY	1	4
ITEM NO. 3: DEF	LEC	TION PLATE
L2100200-FPP	1	2
L2100300-FPP	1	3
L2100400-FPP	1	4
ITEM NO. 5: SHI	M (0-2	REQUIRED)
L9901200-BRS	0-2	ANY DIGIT
ITEM NO. 7 & 8:	PUMI	P HEAD SCREWS AND WASHERS
KIT (CONTAINS	BOLT	S AND WASHERS)
L3900200-000	1	2, 3 OR 4
ITEM NO. 9: SU	CTION	N VALVE
L3101HCA-PVC		ANN/ DIGIT
	1	ANY DIGIT
ITEM NO. 10: DI		
ITEM NO. 10: DIS		
	SCHA 1	RGE VALVE ANY DIGIT
L3201HCA-PVC	SCHA 1	RGE VALVE ANY DIGIT
L3201HCA-PVC ITEM NO. 11: BL	SCHA 1 LEED	ANY DIGIT VALVE ANY DIGIT
L3201HCA-PVC ITEM NO. 11: BL L3300H03-PVC	SCHA 1 LEED	ANY DIGIT VALVE ANY DIGIT
L3201HCA-PVC ITEM NO. 11: BL L3300H03-PVC ITEM NO. 12: FC	SCHA 1 EED OOT V	ANY DIGIT VALVE ANY DIGIT ANY DIGIT ALVE/STRAINER ANY DIGIT
L3201HCA-PVC ITEM NO. 11: BL L3300H03-PVC ITEM NO. 12: FC J60729	SCHA 1 EED OOT V	ANY DIGIT VALVE ANY DIGIT ANY DIGIT ALVE/STRAINER ANY DIGIT
L3201HCA-PVC ITEM NO. 11: BL L3300H03-PVC ITEM NO. 12: FC J60729 ITEM NO. 13: IN	SCHA 1 EED OOT V 1 JECT	ANY DIGIT VALVE ANY DIGIT ALVE/STRAINER ANY DIGIT ION VALVE ANY DIGIT
L3201HCA-PVC ITEM NO. 11: BL L3300H03-PVC ITEM NO. 12: FC J60729 ITEM NO. 13: IN. J41694	SCHA 1 EED OOT V 1 JECT	ANY DIGIT VALVE ANY DIGIT ALVE/STRAINER ANY DIGIT ION VALVE ANY DIGIT
L3201HCA-PVC ITEM NO. 11: BL L3300H03-PVC ITEM NO. 12: FC J60729 ITEM NO. 13: IN. J41694 REPLACEMENT	SCHA 1 LEED OOT W 1 JECT	ANY DIGIT VALVE ANY DIGIT ALVE/STRAINER ANY DIGIT ION VALVE ANY DIGIT S E+ SERIES AND E SERIES PUMPS
L3201HCA-PVC ITEM NO. 11: BL L3300H03-PVC ITEM NO. 12: FC J60729 ITEM NO. 13: IN. J41694 REPLACEMENT L9707300-000	1 LEED OOT V 1 JECT 1 FUSE	ANY DIGIT VALVE ANY DIGIT ALVE/STRAINER ANY DIGIT ION VALVE ANY DIGIT S E+ SERIES AND E SERIES PUMPS WITH FUSE HOLDER A+, C, C+, AND E SERIES PUMPS

There is a KOPkit (rebuild kit) available for your pump that includes items 1, 2, 5, 7, 8, 9, 10 and a bleed valve o-ring

The part number for the KOPkit can be found on your pump data label or you can determine the KOPkit part number from your pump model number by using the fourth, seventh, eigth, ninth and tenth positions for the model string

Model	LME4	T A -	VHC	Α	- X	Χ	Χ	
KOPkit Number	4		VHC	Α				= K4VHCA

VHCH WET END PARTS

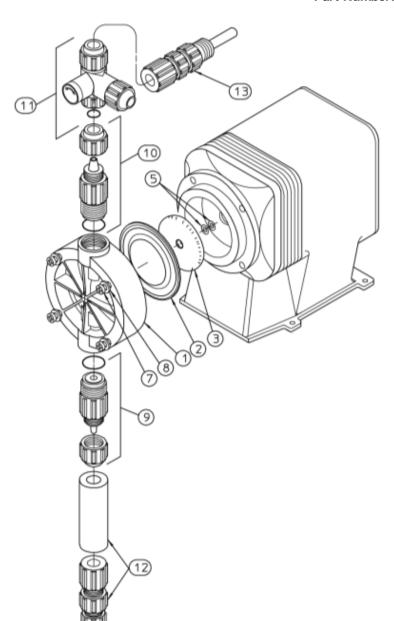
The following part numbers are the pump models with liquid end code VHCH in the model EXAMPLE: LMH6TA-VHCH-XXX

Use the fourth digit in the model number from your pump to identify the part numbers below

EXAMPLE MODEL:

Position	1	2	3	4	5	6	-	7	8	9	10	-	11	12	13
Model:	L	М	Н	6	Т	Α	-	٧	Н	С	Н	-	Χ	Χ	Χ

For example the pump head (ITEM #1) for this pump would be: Part Number: L0200600-PVC



PART NUMBER	QTY	DIGIT IN POSITION NUMBER
		FOUR OF THE MODEL NOMBER
ITEM NO. 1: PU	т —	
L0200400-PVC	1	4
L0200500-PVC	1	5
L0200600-PVC	1	6
L0200700-PVC	1	7
ITEM NO. 2: DIA		1
L0301100-THY	1	4
L0301200-THY	1	5
L0301300-THY	1	6
L0301400-THY	1	7
ITEM NO. 3: DE	FLEC.	TION PLATE
L2100400-FPP	1	4
L2100500-FPP	1	5
L2100600-FPP	1	6
L2100700-FPP	1	7
ITEM NO. 5: SH	IM (0-2	2 REQUIRED)
L9901200-BRS	0-2	ANY DIGIT
		P HEAD SCREWS AND WASHERS 'S AND WASHERS)
L3900200-000	1	4
L3900300-000	1	5, 6 OR 7
ITEM NO. 9: SU	CTIO	N VALVE
L3101HCH-PVC	1	ANY DIGIT
ITEM NO. 10: D	ISCHA	RGE VALVE
L3201HCH-PVC	1	ANY DIGIT
ITEM NO. 11: B	LEED	VALVE
L3300H01-PVC		ANY DIGIT
ITEM NO. 12: FO	OOT V	ALVE/STRAINER
J60717	1	ANY DIGIT
ITEM NO. 13: IN	JECT	ION VALVE
J41693	1	ANY DIGIT
REPLACEMENT	FUSE	S
L9707300-000	1	E+ SERIES AND E SERIES PUMPS WITH FUSE HOLDER
	1	A+, C, C+, AND E SERIES PUMPS WITH PC BOARD MOUNTED FUSE
L9711200-000		
L9711200-000 L9704700-000	1	SERIES E-DC PUMPS

There is a KOPkit (rebuild kit) available for your pump that includes items 1, 2, 5, 7, 8, 9, 10 and a bleed valve o-ring

Model	LMH	6	ТА	-	٧	Н	С	Н	-	Χ	Χ	Χ
KOPkit Number		6			٧	Н	С	Н				

VHS3 WET END PARTS

The following part numbers are the pump models with liquid end code VHS3 in the model EXAMPLE: LPE4SA-VHS3-XXX

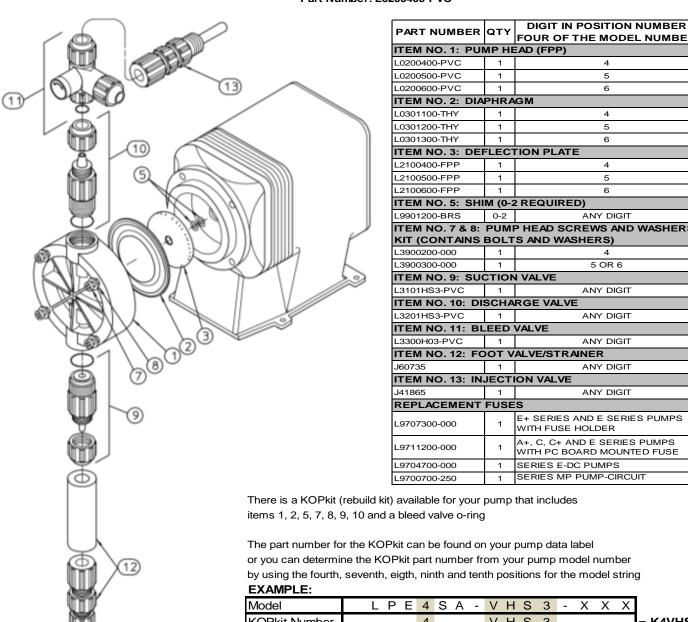
Use the fourth digit in the model number from your pump to identify the part numbers below

EXAMPLE MODEL:

Position	1	2	3	4	5	6	-	7	8	9	10	-	11	12	13
Model:	L	Р	Е	4	S	Α	-	٧	Н	S	3	-	Χ	Χ	Χ

For example the pump head (ITEM #1) for this pump would be:

Part Number: L0200400-PVC



PART NUMBER	QTY	DIGIT IN POSITION NUMBER FOUR OF THE MODEL NUMBER
ITEM NO. 1: PUI	MP HE	EAD (FPP)
L0200400-PVC	1	4
L0200500-PVC	1	5
L0200600-PVC	1	6
ITEM NO. 2: DIA	PHRA	GM
L0301100-THY	1	4
L0301200-THY	1	5
L0301300-THY	1	6
ITEM NO. 3: DEF	FLECT	TION PLATE
L2100400-FPP	1	4
L2100500-FPP	1	5
L2100600-FPP	1	6
ITEM NO. 5: SHI	M (0-2	REQUIRED)
L9901200-BRS	0-2	ANY DIGIT
		P HEAD SCREWS AND WASHERS S AND WASHERS)
L3900200-000	1	4
L3900300-000	1	5 OR 6
ITEM NO. 9: SU	CTION	VALVE
L3101HS3-PVC	1	ANY DIGIT
ITEM NO. 10: DI	SCHA	-
L3201HS3-PVC	1	ANY DIGIT
ITEM NO. 11: BL	EED	VALVE
L3300H03-PVC	1	ANY DIGIT
ITEM NO. 12: FC	OT V	ALVE/STRAINER
J60735	1	ANY DIGIT
ITEM NO. 13: IN	JECT	ON VALVE
J41865	1	ANY DIGIT
REPLACEMENT	FUSE	S
L9707300-000	1	E+ SERIES AND E SERIES PUMPS WITH FUSE HOLDER
L9711200-000	1	A+, C, C+ AND E SERIES PUMPS WITH PC BOARD MOUNTED FUSE
L9704700-000	1	SERIES E-DC PUMPS
L9700700-250	1	SERIES MP PUMP-CIRCUIT

or you can determine the KOPkit part number from your pump model number by using the fourth, seventh, eigth, ninth and tenth positions for the model string

Model	L	Р	Ε	4	S	Α	-	٧	Н	S	3	-	Χ	Χ	Χ
KOPkit Number				4				V	Н	S	3				

VHT1 WET END PARTS

The following part numbers are the pump models with liquid end code VHT1 in the model EXAMPLE: LE44SA-VHT1-XXX

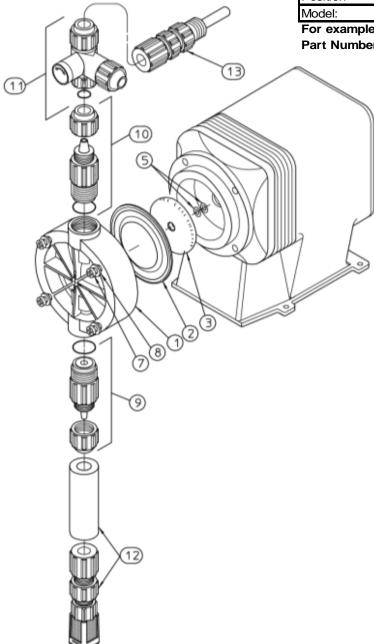
Use the fourth digit in the model number from your pump to identify the part numbers below

EXAMPLE MODEL:



Part Number: L0200400-PVC

= K4VHT1



There is a KOPkit (rebuild kit) available for your pump that includes
items 1, 2, 5, 7, 8, 9, 10 and a bleed valve o-ring

The part number for the KOPkit can be found on your pump data label or you can determine the KOPkit part number from your pump model number by using the fourth, seventh, eigth, ninth and tenth positions for the model string

Model	L E 4	4	SA-	١.	√ H	Т	1	-	Χ	Χ	Χ
KOPkit Number		4		1	√ H	Т	1				

PART NUMBER	QTY	DIGIT IN POSITION NUMBER FOUR OF THE MODEL NUMBER
ITEM NO. 1: PU	MP HE	
L0200900-PVC	1	2
L0200300-PVC	1	3
L0200400-PVC	1	4
L0200500-PVC	1	5
L0200600-PVC	1	6
ITEM NO. 2: DIA	PHRA	GM
L0300900-THY	1	2
L0301000-THY	1	3
L0301100-THY	1	4
L0301200-THY	1	5
L0301300-THY	1	6
ITEM NO. 3: DE	FLEC	TION PLATE
L2100200-FPP	1	2
L2100300-FPP	1	3
L2100400-FPP	1	4
L2100500-FPP	1	5
L2100600-FPP	1	6
ITEM NO. 5: SH	IM (0-2	REQUIRED)
L9901200-BRS	0-2	ANY DIGIT
		P HEAD SCREWS AND WASHERS 'S AND WASHERS)
L3900200-000	1	2, 3 OR 4
L3900300-000	1	5 OR 6
ITEM NO. 9: SU	CTION	VALVE
L3101HT1-PVC	1	ANY DIGIT
ITEM NO. 10: DI	SCHA	RGE VALVE
L3201HT1-PVC	1	ANY DIGIT
ITEM NO. 11: BI	LEED	VALVE
L3300H01-PVD		ANY DIGIT
ITEM NO. 12: FO	оот у	ALVE/STRAINER
J60720	1	ANY DIGIT
ITEM NO. 13: IN	JECT	ION VALVE
J41758	1	ANY DIGIT
REPLACEMENT	FUSE	S
L9707300-000	1	E+ SERIES AND E SERIES PUMPS WITH FUSE HOLDER
L9711200-000	1	A+, C, C+, AND E SERIES PUMPS WITH PC BOARD MOUNTED FUSE
L9704700-000	1	SERIES E-DC PUMPS
L9700700-250	1	SERIES MP PUMP-CIRCUIT

VHTA WET END PARTS

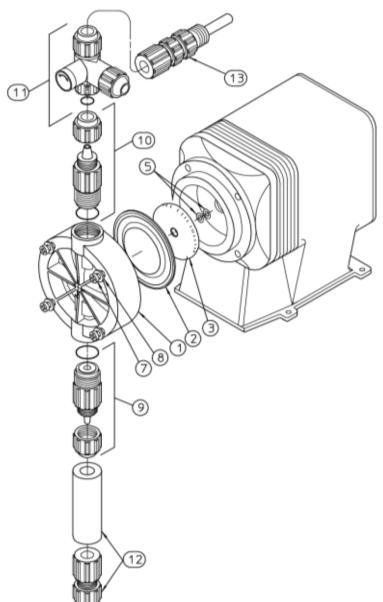
The following part numbers are the pump models with liquid end code VHTA in the model EXAMPLE: LPA2MA-VHTA-XXX

Use the fourth digit in the model number from your pump to identify the part numbers below

EXAMPLE MODEL:

Position	1	2	3	4	5	6	-	7	8	9	10	-	11	12	13
Model:	L	Р	Α	2	М	Α	-	٧	Н	Т	Α	-	Х	Χ	Х

For example the pump head (ITEM #1) for this pump would be: Part Number: L0200900-PVC



PART NUMBER	QTY	DIGIT IN POSITION NUMBER FOUR OF THE MODEL NUMBER
ITEM NO. 1: PUI	MP HE	EAD (PVC)
L0200900-PVC	1	2
L0200300-PVC	1	3
L0200400-PVC	1	4
ITEM NO. 2: DIA	PHRA	AGM
L0300900-THY	1	2
L0301000-THY	1	3
L0301100-THY	1	4
ITEM NO. 3: DEI	FLEC	TION PLATE
L2100200-FPP	1	2
L2100300-FPP	1	3
L2100400-FPP	1	4
ITEM NO. 5: SHI	M (0-2	2 REQUIRED)
L9901200-BRS	0-2	ANY DIGIT
ITFM NO. 7 & 8	PUMI	P HEAD SUKEWS AND WASHERS
KIT (CONTAINS	BOLT	S AND WASHERS)
KIT (CONTAINS L3900200-000	BOLT 1	S AND WASHERS) 2, 3 OR 4
KIT (CONTAINS	BOLT 1	S AND WASHERS) 2, 3 OR 4
KIT (CONTAINS L3900200-000 ITEM NO. 9: SU	BOLT 1 CTION	2, 3 OR 4 VALVE ANY DIGIT
KIT (CONTAINS L3900200-000 ITEM NO. 9: SUC L3101HTA-PVC	BOLT 1 CTION	2, 3 OR 4 VALVE ANY DIGIT
KIT (CONTAINS L3900200-000 ITEM NO. 9: SUG L3101HTA-PVC ITEM NO. 10: DI	BOLT 1 CTION 1 SCHA	2, 3 OR 4 VALVE ANY DIGIT RGE VALVE ANY DIGIT
KIT (CONTAINS L3900200-000 ITEM NO. 9: SUG L3101HTA-PVC ITEM NO. 10: DI L3201HTA-PVC	BOLT 1 CTION 1 SCHA	2, 3 OR 4 VALVE ANY DIGIT RGE VALVE ANY DIGIT
KIT (CONTAINS L3900200-000 ITEM NO. 9: SUG L3101HTA-PVC ITEM NO. 10: DI L3201HTA-PVC ITEM NO. 11: BL L3300H03-PVC	BOLT 1 CTION 1 SCHA 1 LEED	2, 3 OR 4 N VALVE ANY DIGIT RGE VALVE ANY DIGIT VALVE
KIT (CONTAINS L3900200-000 ITEM NO. 9: SUG L3101HTA-PVC ITEM NO. 10: DI L3201HTA-PVC ITEM NO. 11: BL L3300H03-PVC	BOLT 1 CTION 1 SCHA 1 LEED	2, 3 OR 4 N VALVE ANY DIGIT RGE VALVE ANY DIGIT VALVE ANY DIGIT
KIT (CONTAINS L3900200-000 ITEM NO. 9: SUC L3101HTA-PVC ITEM NO. 10: DI L3201HTA-PVC ITEM NO. 11: BL L3300H03-PVC ITEM NO. 12: FC	BOLT 1 CTION 1 SCHA 1 -EED OOT W	2, 3 OR 4 N VALVE ANY DIGIT RGE VALVE ANY DIGIT VALVE ANY DIGIT VALVE ANY DIGIT VALVE ANY DIGIT VALVE/STRAINER ANY DIGIT
KIT (CONTAINS L3900200-000 ITEM NO. 9: SUG L3101HTA-PVC ITEM NO. 10: DI L3201HTA-PVC ITEM NO. 11: BL L3300H03-PVC ITEM NO. 12: FC J60732	BOLT 1 CTION 1 SCHA 1 -EED OOT W	2, 3 OR 4 N VALVE ANY DIGIT RGE VALVE ANY DIGIT VALVE ANY DIGIT VALVE ANY DIGIT VALVE ANY DIGIT VALVE/STRAINER ANY DIGIT
KIT (CONTAINS L3900200-000 ITEM NO. 9: SUC L3101HTA-PVC ITEM NO. 10: DI L3201HTA-PVC ITEM NO. 11: BL L3300H03-PVC ITEM NO. 12: FC J60732 ITEM NO. 13: IN	BOLT 1 CTION 1 SCHA 1 LEED DOT V 1 JECT	2, 3 OR 4 N VALVE ANY DIGIT RGE VALVE ANY DIGIT VALVE ANY DIGIT VALVE/STRAINER ANY DIGIT ANY DIGIT ANY DIGIT ANY DIGIT ANY DIGIT ANY DIGIT
KIT (CONTAINS L3900200-000 ITEM NO. 9: SUI L3101HTA-PVC ITEM NO. 10: DI L3201HTA-PVC ITEM NO. 11: BL L3300H03-PVC ITEM NO. 12: FC J60732 ITEM NO. 13: IN J41759	BOLT 1 CTION 1 SCHA 1 LEED DOT V 1 JECT	2, 3 OR 4 N VALVE ANY DIGIT RGE VALVE ANY DIGIT VALVE ANY DIGIT VALVE ANY DIGIT
KIT (CONTAINS L3900200-000 ITEM NO. 9: SUI L3101HTA-PVC ITEM NO. 10: DI L3201HTA-PVC ITEM NO. 11: BI L3300H03-PVC ITEM NO. 12: FO J60732 ITEM NO. 13: IN J41759 REPLACEMENT	BOLT 1 CTION 1 SCHA 1 LEED DOT V 1 FUSE	2, 3 OR 4 N VALVE ANY DIGIT RGE VALVE ANY DIGIT VALVE ANY DIGIT VALVE ANY DIGIT VALVE/STRAINER ANY DIGIT ION VALVE ANY DIGIT ES E+ SERIES AND E SERIES PUMPS
KIT (CONTAINS L3900200-000 ITEM NO. 9: SUI L3101HTA-PVC ITEM NO. 10: DI L3201HTA-PVC ITEM NO. 11: BL L3300H03-PVC ITEM NO. 12: FC J60732 ITEM NO. 13: IN J41759 REPLACEMENT L9707300-000	BOLT 1 CTION 1 SCHA 1 -EED OOT V 1 JECT 1 FUSE	2, 3 OR 4 N VALVE ANY DIGIT RGE VALVE ANY DIGIT VALVE ANY DIGIT VALVE/STRAINER ANY DIGIT ION VALVE ANY DIGIT SE E+ SERIES AND E SERIES PUMPS WITH FUSE HOLDER A+, C, C+, AND E SERIES PUMPS

There is a KOPkit (rebuild kit) available for your pump that includes items 1, 2, 5, 7, 8, 9, 10 and a bleed valve o-ring

Model	L	Р	Α	2	МА	-	٧	Н	Т	Α	-	Χ	Х	Χ
KOPkit Number				2			V	Н	Т	Α				

VTC1 WET END PARTS

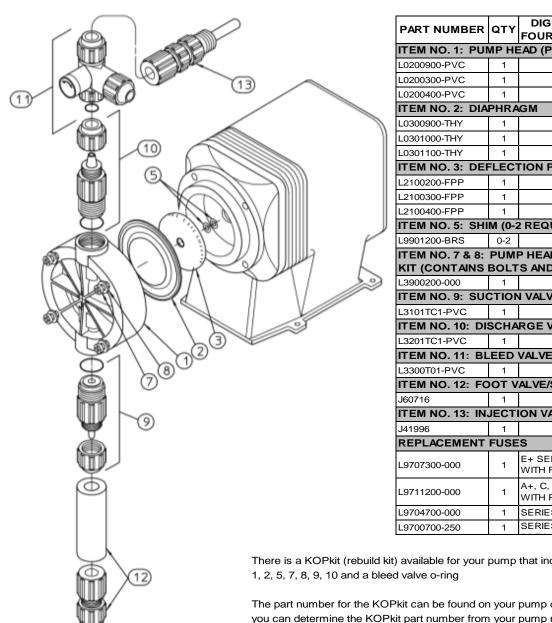
The following part numbers are the pump models with liquid end code VTC1 in the model EXAMPLE: LB64SA-VTC1-XXX

> Use the fourth digit in the model number from your pump to identify the part numbers below

EXAMPLE MODEL:

Position	1	2	3	4	5	6	-	7	8	9	10	-	11	12	13
Model:	L	В	6	4	S	Α	-	٧	Т	С	1	-	Χ	Χ	Χ

For example the pump head (ITEM #1) for this pump would be: Part Number: L0200400-PVC



PART NUMBER	QTY	DIGIT IN POSITION NUMBER FOUR OF THE MODEL NUMBER
ITEM NO. 1: PUI	MP H	EAD (PVC)
L0200900-PVC	1	2
L0200300-PVC	1	3
L0200400-PVC	1	4
ITEM NO. 2: DIA	PHRA	AGM
L0300900-THY	1	2
L0301000-THY	1	3
L0301100-THY	1	4
ITEM NO. 3: DE	-LEC	TION PLATE
L2100200-FPP	1	2
L2100300-FPP	1	3
L2100400-FPP	1	4
ITEM NO. 5: SHI	M (0-2	REQUIRED)
L9901200-BRS	0-2	ANY DIGIT
		P HEAD SCREWS AND WASHERS 'S AND WASHERS)
L3900200-000	1	2, 3 OR 4
ITEM NO. 9: SU	CTION	N VALVE
L3101TC1-PVC	1	ANY DIGIT
ITEM NO. 10: DI	SCHA	RGE VALVE
L3201TC1-PVC	1	ANY DIGIT
ITEM NO. 11: BL	EED	VALVE
L3300T01-PVC	1	ANY DIGIT
ITEM NO. 12: FC	OT V	ALVE/STRAINER
J60716	1	ANY DIGIT
ITEM NO. 13: IN	JECT	ION VALVE
J41996	1	ANY DIGIT
REPLACEMENT	FUSE	S
L9707300-000	1	E+ SERIES AND E SERIES PUMPS WITH FUSE HOLDER
L9711200-000	1	A+, C, C+ AND E SERIES PUMPS WITH PC BOARD MOUNTED FUSE
L9704700-000	1	SERIES E-DC PUMPS
_0.000		

There is a KOPkit (rebuild kit) available for your pump that includes items

The part number for the KOPkit can be found on your pump data label or you can determine the KOPkit part number from your pump model number by using the fourth, seventh, eigth, ninth and tenth positions for the model string **EXAMPLE:**

Model	L	В	6	4	S	Α	-	V	T	С	1	-	Χ	Χ	Χ
KOPkit Number				4				٧	Т	С	1				

= K4VTC1

VTC2 WET END PARTS

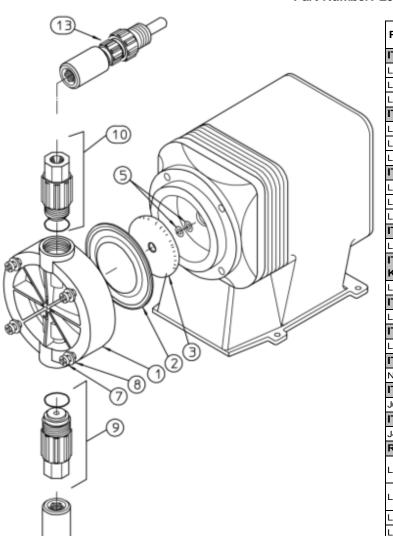
The following part numbers are the pump models with liquid end code VTC2 in the model EXAMPLE: LB64SA-VTC2-XXX

Use the fourth digit in the model number from your pump to identify the part numbers below

EXAMPLE MODEL:

Position	1	2	3	4	5	6	-	7	8	9	10	-	11	12	13
Model:	L	В	6	4	S	Α	-	٧	Т	С	2	-	Χ	Χ	Χ

For example the pump head (ITEM #1) for this pump would be: Part Number: L0200400-PVC



PART NUMBER	QTY	DIGIT IN POSITION NUMBER					
		FOUR OF THE MODEL NUMBER					
ITEM NO. 1: PUI	MP H	EAD (PVC)					
L0200900-PVC	1	2					
L0200300-PVC	1	3					
L0200400-PVC	1	4					
ITEM NO. 2: DIA	PHRA	MGM					
L0300900-THY	1	2					
L0301000-THY	1	3					
L0301100-THY	1	4					
ITEM NO. 3: DEI	FLEC	TION PLATE					
L2100200-FPP	1	2					
L2100300-FPP	1	3					
L2100400-FPP	1	4					
ITEM NO. 5: SHI	M (0-2	REQUIRED)					
L9901200-BRS	0-2	ANY DIGIT					
		P HEAD SCREWS AND WASHERS					
•		S AND WASHERS)					
L3900200-000	1	2, 3 OR 4					
ITEM NO. 9: SU	1						
L3101TC2-PVC	1	ANY DIGIT					
ITEM NO. 10: DI	SCHA						
L3201TC2-PVC	1	ANY DIGIT					
ITEM NO. 11: BL	EED	VALVE					
NO BLEED VALVE							
ITEM NO. 12: FC	OT V	ALVE/STRAINER					
J60700	1	ANY DIGIT					
ITEM NO. 13: IN	JECT	ION VALVE					
J41908	1	ANY DIGIT					
REPLACEMENT	FUSE	S					
L9707300-000	1	E+ SERIES AND E SERIES PUMPS WITH FUSE HOLDER					
L9711200-000	1	A+, C, C+ AND E SERIES PUMPS WITH PC BOARD MOUNTED FUSE					
L9704700-000	1	SERIES E-DC PUMPS					
L9700700-250	1	SERIES MP PUMP-CIRCUIT					
available fauvavu		that includes items					

There is a KOPkit (rebuild kit) available for your pump that includes items 1, 2, 5, 7, 8, 9, 10 and a bleed valve o-ring

Model	L	В	6	4	S	Α	-	V	Т	С	2	-	Χ	Χ	Χ	
KOPkit Number				4				٧	Т	С	2					= K4VTC

VTC3 WET END PARTS

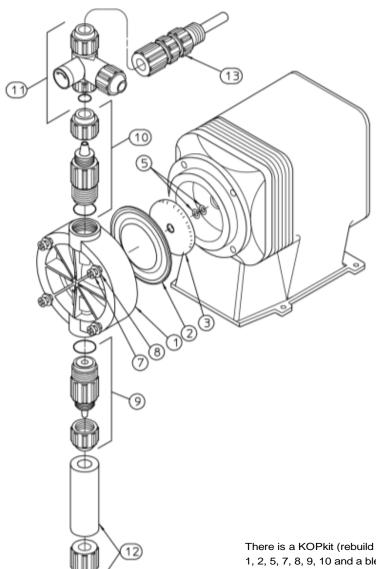
The following part numbers are the pump models with liquid end code VTC3 in the model EXAMPLE: LPH6SA-VTC3-XXX

Use the fourth digit in the model number from your pump to identify the part numbers below

EXAMPLE MODEL:

Position	1	2	3	4	5	6	-	7	8	9	10	-	11	12	13
Model:	L	Р	Н	6	S	Α	-	V	Т	С	3	-	Х	Χ	Х

For example the pump head (ITEM #1) for this pump would be: Part Number: L0200600-PVC



PART NUMBER	αтν	DIGIT IN POSITION NUMBER
		FOUR OF THE MODEL NUMBER
ITEM NO. 1: PUI	MP HI	EAD (PVC)
L0200400-PVC	1	4
L0200500-PVC	1	5
L0200600-PVC	1	6
ITEM NO. 2: DIA	PHRA	AGM
L0301100-THY	1	4
L0301200-THY	1	5
L0301300-THY	1	6
ITEM NO. 3: DEI	FLEC.	TION PLATE
L2100400-FPP	1	4
L2100500-FPP	1	5
L2100600-FPP	1	6
ITEM NO. 5: SHI	M (0-2	2 REQUIRED)
L9901200-BRS	0-2	ANY DIGIT
ITEM NO. 7 & 8:	PUM	P HEAD SCREWS AND WASHERS
KIT (CONTAINS	BOLT	S AND WASHERS)
L3900200-000	1	4
L3900300-000	1	5 OR 6
ITEM NO. 9: SU	OITS	N VALVE
L3101TC3-PVC	1	ANY DIGIT
ITEM NO. 10: DI	SCHA	RGE VALVE
L3201TC3-PVC	1	ANY DIGIT
ITEM NO. 11: BL	EED	VALVE
L3300T03-PVC	1	ANY DIGIT
ITEM NO. 12: FC	OT V	ALVE/STRAINER
J60728	1	ANY DIGIT
ITEM NO. 13: IN	JECT	ION VALVE
J41873	1	ANY DIGIT
REPLACEMENT	FUSE	S
L9707300-000	1	E+ SERIES AND E SERIES PUMPS WITH FUSE HOLDER
L9711200-000	1	A+, C, C+ AND E SERIES PUMPS WITH PC BOARD MOUNTED FUSE
L9704700-000	1	SERIES E-DC PUMPS

There is a KOPkit (rebuild kit) available for your pump that includes items 1, 2, 5, 7, 8, 9, 10 and a bleed valve o-ring $\frac{1}{2}$

The part number for the KOPkit can be found on your pump data label or you can determine the KOPkit part number from your pump model number by using the fourth, seventh, eigth, ninth and tenth positions for the model string **EXAMPLE:**

Model	L	Р	Н	6	S	Α	-	٧	Т	С	3	-	Χ	Χ	Χ
KOPkit Number				6				٧	Т	С	3				

= K6VTC3

VTC4 WET END PARTS

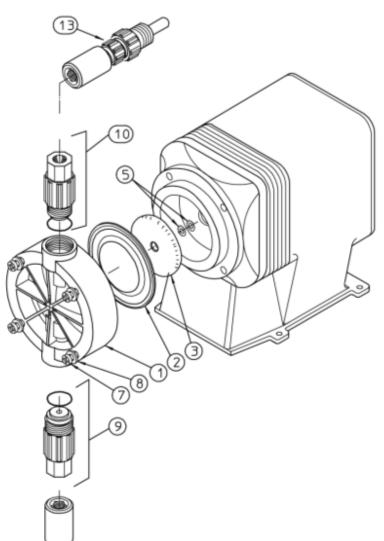
The following part numbers are the pump models with liquid end code VTC4 in the model EXAMPLE: LPH6SA-VTC4-XXX

Use the fourth digit in the model number from your pump to identify the part numbers below

EXAMPLE MODEL:

Position	1	2	3	4	5	6	-	7	8	9	10	-	11	12	13
Model:	L	Р	Н	6	S	Α	-	٧	Т	С	4	-	Х	Χ	Х

For example the pump head (ITEM #1) for this pump would be: Part Number: L0200600-FPP



PART NUMBER	QTY	DIGIT IN POSITION NUMBER FOUR OF THE MODEL NUMBER					
ITEM NO. 1: PU	MP HE	EAD (PVC)					
L0200400-PVC	1	4					
L0200500-PVC	1	5					
L0200600-PVC	1	6					
ITEM NO. 2: DIA	PHRA	GM					
L0301100-THY	1	4					
L0301200-THY	1	5					
L0301300-THY	1	6					
ITEM NO. 3: DE	FLEC	TION PLATE					
L2100400-FPP	1	4					
L2100500-FPP	1	5					
L2100600-FPP	1	6					
ITEM NO. 5: SH	IM (0-2	REQUIRED)					
L9901200-BRS	0-2	ANY DIGIT					
ITEM NO. 7 & 8: PUMP HEAD SCREWS AND WASHERS KIT (CONTAINS BOLTS AND WASHERS)							
KIT (CONTAINS	BOLT	S AND WASHERS)					
KIT (CONTAINS L3900200-000	BOLT 1	S AND WASHERS)					
KIT (CONTAINS L3900200-000 L3900300-000	BOLT 1	S AND WASHERS) 4 5 OR 6					
KIT (CONTAINS L3900200-000 L3900300-000 ITEM NO. 9: SU	BOLT 1 1 CTION	S AND WASHERS) 4 5 OR 6					
KIT (CONTAINS L3900200-000 L3900300-000 ITEM NO. 9: SU L3101TC4-PVC	1 1 CTION	5 OR 6 AVALVE ANY DIGIT					
KIT (CONTAINS L3900200-000 L3900300-000 ITEM NO. 9: SU L3101TC4-PVC ITEM NO. 10: DI	BOLT 1 1 CTION 1 SCHA	5 AND WASHERS) 4 5 OR 6 VALVE ANY DIGIT RGE VALVE					
KIT (CONTAINS L3900200-000 L3900300-000 ITEM NO. 9: SU L3101TC4-PVC ITEM NO. 10: DI L3201TC4-PVC	BOLT 1 1 CTION 1 SCHA	5 AND WASHERS) 4 5 OR 6 VALVE ANY DIGIT RGE VALVE ANY DIGIT					
KIT (CONTAINS L3900200-000 L3900300-000 ITEM NO. 9: SU L3101TC4-PVC ITEM NO. 10: DI L3201TC4-PVC ITEM NO. 11: BI	BOLT 1 1 CTION 1 SCHA	5 AND WASHERS) 4 5 OR 6 VALVE ANY DIGIT RGE VALVE ANY DIGIT					
KIT (CONTAINS L3900200-000 L3900300-000 ITEM NO. 9: SU L3101TC4-PVC ITEM NO. 10: DI L3201TC4-PVC ITEM NO. 11: BI NO BLEED VALVE	BOLT 1 1 CTION 1 SCHA	4 5 OR 6 N VALVE ANY DIGIT RGE VALVE ANY DIGIT VALVE					
KIT (CONTAINS L3900200-000 L3900300-000 ITEM NO. 9: SU L3101TC4-PVC ITEM NO. 10: DI L3201TC4-PVC ITEM NO. 11: BI NO BLEED VALVE ITEM NO. 12: FC	BOLT 1 1 CTION 1 SCHA 1 -EED	4 5 OR 6 N VALVE ANY DIGIT RGE VALVE ANY DIGIT VALVE ANY DIGIT VALVE					
KIT (CONTAINS L3900200-000 L3900300-000 ITEM NO. 9: SU L3101TC4-PVC ITEM NO. 10: DI L3201TC4-PVC ITEM NO. 11: BI NO BLEED VALVE ITEM NO. 12: FO J60700	BOLT 1 1 CTION 1 SCHA 1 -EED DOT V	4 5 OR 6 N VALVE ANY DIGIT RGE VALVE ANY DIGIT VALVE ANY DIGIT VALVE ALVE/STRAINER ANY DIGIT					
KIT (CONTAINS L3900200-000 L3900300-000 ITEM NO. 9: SU L3101TC4-PVC ITEM NO. 10: DI L3201TC4-PVC ITEM NO. 11: BI NO BLEED VALVE ITEM NO. 12: FC J60700 ITEM NO. 13: IN	BOLT 1 1 CTION 1 SCHA 1 -EED DOT V	S AND WASHERS) 4 5 OR 6 N VALVE ANY DIGIT RGE VALVE ANY DIGIT VALVE ANY DIGIT VALVE ANY DIGIT VALVE ANY DIGIT ON VALVE					
KIT (CONTAINS L3900200-000 L3900300-000 ITEM NO. 9: SU L3101TC4-PVC ITEM NO. 10: DI L3201TC4-PVC ITEM NO. 11: BI NO BLEED VALVE ITEM NO. 12: FC J60700 ITEM NO. 13: IN J41908	BOLT 1 1 CTION 1 SCHA 1 -EED OOT V 1 JECT	ALVE/STRAINER ANY DIGIT ALVE/STRAINER ANY DIGIT ALVE/STRAINER ANY DIGIT ALVE/STRAINER ANY DIGIT ANY DIGIT ANY DIGIT ANY DIGIT					
KIT (CONTAINS L3900200-000 L3900300-000 ITEM NO. 9: SU L3101TC4-PVC ITEM NO. 10: DI L3201TC4-PVC ITEM NO. 11: BI NO BLEED VALVE ITEM NO. 12: FC J60700 ITEM NO. 13: IN	BOLT 1 1 CTION 1 SCHA 1 -EED OOT V 1 JECT	AND WASHERS) 4 5 OR 6 N VALVE ANY DIGIT RGE VALVE ANY DIGIT VALVE ANY DIGIT VALVE ANY DIGIT ON VALVE ANY DIGIT ANY DIGIT ON VALVE ANY DIGIT S					
KIT (CONTAINS L3900200-000 L3900300-000 ITEM NO. 9: SU L3101TC4-PVC ITEM NO. 10: DI L3201TC4-PVC ITEM NO. 11: BI NO BLEED VALVE ITEM NO. 12: FC J60700 ITEM NO. 13: IN J41908	BOLT 1 1 CTION 1 SCHA 1 -EED OOT V 1 JECT	ALVE/STRAINER ANY DIGIT ALVE/STRAINER ANY DIGIT ALVE/STRAINER ANY DIGIT ALVE/STRAINER ANY DIGIT ANY DIGIT ANY DIGIT ANY DIGIT					
KIT (CONTAINS L3900200-000 L3900300-000 ITEM NO. 9: SU L3101TC4-PVC ITEM NO. 10: DI L3201TC4-PVC ITEM NO. 11: BI NO BLEED VALVE ITEM NO. 12: FO J60700 ITEM NO. 13: IN J41908 REPLACEMENT	BOLT 1 1 CTION 1 SCHA 1 -EED OOT V 1 JECT 1 FUSE	ANY DIGIT ALVE/STRAINER ANY DIGIT ALVE/STRAINER ANY DIGIT ANY DIGIT ALVE/STRAINER ANY DIGIT ANY DIGIT S E+ SERIES AND E SERIES PUMPS					
KIT (CONTAINS L3900200-000 L3900300-000 ITEM NO. 9: SU L3101TC4-PVC ITEM NO. 10: DI L3201TC4-PVC ITEM NO. 11: BI NO BLEED VALVE ITEM NO. 12: FO J60700 ITEM NO. 13: IN J41908 REPLACEMENT L9707300-000	BOLT 1 1 CTION 1 SCHA 1 -EED OOT V 1 JECT 1 FUSE	ALVE/STRAINER ANY DIGIT ALVE/STRAINER ANY DIGIT ALVE/STRAINER ANY DIGIT S E+ SERIES AND E SERIES PUMPS WITH FUSE HOLDER A+, C, C+ AND E SERIES PUMPS					

There is a KOPkit (rebuild kit) available for your pump that includes items 1, 2, 5, 7, 8, 9, 10 and a bleed valve o-ring

																_
Model	L	Р	Н	6	S	Α	-	٧	Т	С	4	-	Χ	Χ	Χ	
KOPkit Number				6				٧	Т	С	4					= K6VTC

VTC5 WET END PARTS

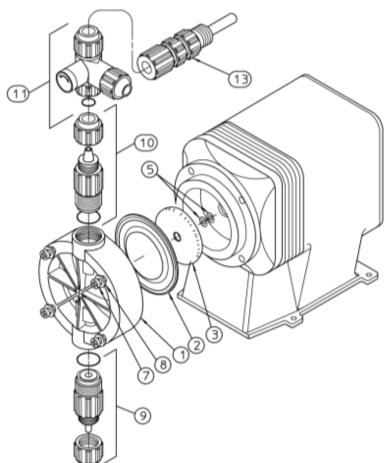
The following part numbers are the pump models with liquid end code VTC5 in the model EXAMPLE: LPH6MA-VTC5-XXX

Use the fourth digit in the model number from your pump to identify the part numbers below

EXAMPLE MODEL:

Position	1	2	3	4	5	6	-	7	8	9	10	-	11	12	13
Model:	L	Р	Н	6	М	Α	-	V	Т	С	5	-	Х	Х	Χ

For example the pump head (ITEM #1) for this pump would be: Part Number: L0200600-PVC



PART NUMBER	QTY	DIGIT IN POSITION NUMBER FOUR OF THE MODEL NUMBER
ITEM NO. 1: PU	MP H	EAD (PVC)
L0200900-PVC	1	2
L0200300-PVC	1	3
L0200400-PVC	1	4
L0200500-PVC	1	5
L0200600-PVC	1	6
ITEM NO. 2: DIA	PHRA	GM
L0300900-THY	1	2
L0301000-THY	1	3
L0301100-THY	1	4
L0301200-THY	1	5
L0301300-THY	1	6
ITEM NO. 3: DE	FLEC	TION PLATE
L2100200-FPP	1	2
L2100300-FPP	1	3
L2100400-FPP	1	4
L2100500-FPP	1	5
L2100600-FPP	1	6
ITEM NO. 5: SH	IM (0-2	REQUIRED)
L9901200-BRS	0-2	ANY DIGIT
		P HEAD SCREWS AND WASHERS 'S AND WASHERS)
L3900200-000	1	2, 3 OR 4
L3900300-000	1	5 OR 6
ITEM NO. 9: SU	CTION	VALVE
L3101TC7-PVC	1	ANY DIGIT
ITEM NO. 10: D	ISCHA	RGE VALVE
L3201TC5-PVC	1	ANY DIGIT
ITEM NO. 11: B	LEED	VALVE
L3300T03-PVC	1	ANY DIGIT
ITEM NO. 12: F	V TOC	ALVE/STRAINER
NO FOOT VALVE/S	STRAIN	ER
ITEM NO. 13: IN	JECT	ION VALVE
J41873	1	ANY DIGIT
REPLACEMENT	FUSE	S
L9707300-000	1	E+ SERIES AND E SERIES PUMPS WITH FUSE HOLDER
L9711200-000	1	A+, C, C+ AND E SERIES PUMPS WITH PC BOARD MOUNTED FUSE
L9704700-000	1	SERIES E-DC PUMPS
L9704700-000		

There is a KOPkit (rebuild kit) available for your pump that includes items 1, 2, 5, 7, 8, 9, 10 and a bleed valve o-ring

The part number for the KOPkit can be found on your pump data label or you can determine the KOPkit part number from your pump model number by using the fourth, seventh, eigth, ninth and tenth positions for the model string

Model	L	Р	Н	6	М	Α	-	٧	Т	С	5	-	Х	Χ	Х
KOPkit Number				6				٧	Т	С	5				

VTC6 WET END PARTS

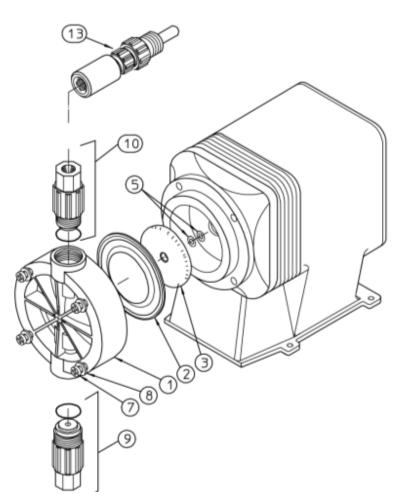
The following part numbers are the pump models with liquid end code VTC6 in the model EXAMPLE: LPH6SA-VTC6-XXX

Use the fourth digit in the model number from your pump to identify the part numbers below

EXAMPLE MODEL:

Position	1	2	3	4	5	6	-	7	8	9	10	-	11	12	13
Model:	L	Р	Н	6	S	Α	-	٧	Т	С	6	-	Х	Х	Х

For example the pump head (ITEM #1) for this pump would be: Part Number: L0200600-PVC



		T
PART NUMBER	QTY	DIGIT IN POSITION NUMBER
ITEM NO 4. DI	IMD LI	FOUR OF THE MODEL NUMBER
ITEM NO. 1: PU		
L0200300-PVC	1	3
L0200400-PVC	1	4
L0200500-PVC	1	5
L0200600-PVC	1	6
ITEM NO. 2: DI		
L0301000-THY	1	3
L0301100-THY	1	4
L0301200-THY	1	5
L0301300-THY	1	6
ITEM NO. 3: DE		
L2100300-FPP	1	3
L2100400-FPP	1	4
L2100500-FPP	1	5
L2100600-FPP	1	6
ITEM NO. 5: SH	IIM (0-2	2 REQUIRED)
L9901200-BRS	0-2	ANY DIGIT
ITEM NO 7 9 9	. DIIM	P HEAD SCREWS AND WASHERS
KIT (CONTAINS	BOLT	S AND WASHERS)
KIT (CONTAINS L3900200-000	BOLT 1	S AND WASHERS) 3 OR 4
KIT (CONTAINS L3900200-000 L3900300-000	1 1	3 OR 4 5 OR 6
KIT (CONTAINS L3900200-000	1 1	3 OR 4 5 OR 6
KIT (CONTAINS L3900200-000 L3900300-000 ITEM NO. 9: SU L3101TC6-PVC	1 1 1 JCTION	3 OR 4 5 OR 6 VALVE ANY DIGIT
KIT (CONTAINS L3900200-000 L3900300-000 ITEM NO. 9: SU L3101TC6-PVC ITEM NO. 10: D	1 1 JCTION	3 OR 4 5 OR 6 VALVE ANY DIGIT
KIT (CONTAINS L3900200-000 L3900300-000 ITEM NO. 9: SL L3101TC6-PVC ITEM NO. 10: D L3201TC6-PVC	BOLT 1 1 JCTION 1 DISCHA	3 OR 4 5 OR 6 VALVE ANY DIGIT ANY DIGIT
KIT (CONTAINS L3900200-000 L3900300-000 ITEM NO. 9: SU L3101TC6-PVC ITEM NO. 10: D	BOLT 1 1 JCTION 1 DISCHA	3 OR 4 5 OR 6 VALVE ANY DIGIT ANY DIGIT
KIT (CONTAINS L3900200-000 L3900300-000 ITEM NO. 9: SL L3101TC6-PVC ITEM NO. 10: D L3201TC6-PVC	BOLT 1 1 JOINT A BELLEED	3 OR 4 5 OR 6 VALVE ANY DIGIT ANY DIGIT
KIT (CONTAINS L3900200-000 L3900300-000 ITEM NO. 9: SU L3101TC6-PVC ITEM NO. 10: D L3201TC6-PVC ITEM NO. 11: B NO BLEED VALVE	BOLT 1 1 JCTION 1 ISCHA LEED	3 OR 4 5 OR 6 VALVE ANY DIGIT ANY DIGIT
KIT (CONTAINS L3900200-000 L3900300-000 ITEM NO. 9: SU L3101TC6-PVC ITEM NO. 10: D L3201TC6-PVC ITEM NO. 11: B NO BLEED VALVE	BOLT 1 1 OISCHA BLEED OOT V	3 OR 4 5 OR 6 VALVE ANY DIGIT RGE VALVE ANY DIGIT VALVE ANY DIGIT VALVE
KIT (CONTAINS L3900200-000 L3900300-000 ITEM NO. 9: SL L3101TC6-PVC ITEM NO. 10: D L3201TC6-PVC ITEM NO. 11: B NO BLEED VALVE ITEM NO. 12: F	B BOLT 1 1 1 SISCHA 1 SLEED STRAIN	3 OR 4 5 OR 6 VALVE ANY DIGIT RGE VALVE ANY DIGIT VALVE ANY DIGIT VALVE ANY DIGIT VALVE
KIT (CONTAINS L3900200-000 L3900300-000 ITEM NO. 9: SL L3101TC6-PVC ITEM NO. 10: D L3201TC6-PVC ITEM NO. 11: B NO BLEED VALVE ITEM NO. 12: F NO FOOT VALVE/	B BOLT 1 1 1 SISCHA 1 SLEED STRAIN	3 OR 4 5 OR 6 VALVE ANY DIGIT RGE VALVE ANY DIGIT VALVE ANY DIGIT VALVE ANY DIGIT VALVE
KIT (CONTAINS L3900200-000 L3900300-000 ITEM NO. 9: SL L3101TC6-PVC ITEM NO. 10: D L3201TC6-PVC ITEM NO. 11: B NO BLEED VALVE ITEM NO. 12: F NO FOOT VALVE/ ITEM NO. 13: IN	BOLT 1 1 STEED STRAIN 1 1 STRAIN	3 OR 4 5 OR 6 VALVE ANY DIGIT RGE VALVE ANY DIGIT VALVE ANY DIGIT VALVE VALVE/STRAINER ER ION VALVE ANY DIGIT
KIT (CONTAINS L3900200-000 L3900300-000 ITEM NO. 9: SL L3101TC6-PVC ITEM NO. 10: D L3201TC6-PVC ITEM NO. 11: B NO BLEED VALVE ITEM NO. 12: F NO FOOT VALVE/ ITEM NO. 13: IN J41908	BOLT 1 1 STEED STRAIN 1 1 STRAIN	3 OR 4 5 OR 6 VALVE ANY DIGIT RGE VALVE ANY DIGIT VALVE ANY DIGIT VALVE VALVE/STRAINER ER ION VALVE ANY DIGIT
KIT (CONTAINS L3900200-000 L3900300-000 ITEM NO. 9: SU L3101TC6-PVC ITEM NO. 10: D L3201TC6-PVC ITEM NO. 11: B NO BLEED VALVE ITEM NO. 12: F NO FOOT VALVE/ ITEM NO. 13: IN J41908 REPLACEMENT	BOLT 1 1 JCTION 1 SISCHA 1 LEED STRAIN NJECT 1 FUSE	3 OR 4 5 OR 6 VALVE ANY DIGIT RGE VALVE ANY DIGIT VALVE ANY DIGIT VALVE ANY DIGIT VALVE ANY DIGIT FOR THE PROPERTY OF THE
KIT (CONTAINS L3900200-000 L3900300-000 ITEM NO. 9: SU L3101TC6-PVC ITEM NO. 10: D L3201TC6-PVC ITEM NO. 11: B NO BLEED VALVE ITEM NO. 12: F NO FOOT VALVE/ ITEM NO. 13: IN J41908 REPLACEMENT	BOLT 1 1 STRAIN STRAIN 1 FUSE 1	3 OR 4 5 OR 6 VALVE ANY DIGIT RGE VALVE ANY DIGIT VALVE ANY DIGIT VALVE ANY DIGIT VALVE ER ON VALVE ANY DIGIT ES E+ SERIES AND E SERIES PUMPS WITH FUSE HOLDER A+, C, C+ AND E SERIES PUMPS

There is a KOPkit (rebuild kit) available for your pump that includes items 1, 2, 5, 7, 8, 9, 10 and a bleed valve o-ring

The part number for the KOPkit can be found on your pump data label or you can determine the KOPkit part number from your pump model number by using the fourth, seventh, eigth, ninth and tenth positions for the model string **EXAMPLE**:

XAMPLE:									
ndel	l i	ΡН	6	S	Δ	_	\/	т	

 Model
 L P H 6 S A - V T C 6 - X X X

 KOPkit Number
 6 V T C 6
 = K

= K6VTC6

VTC8 WET END PARTS

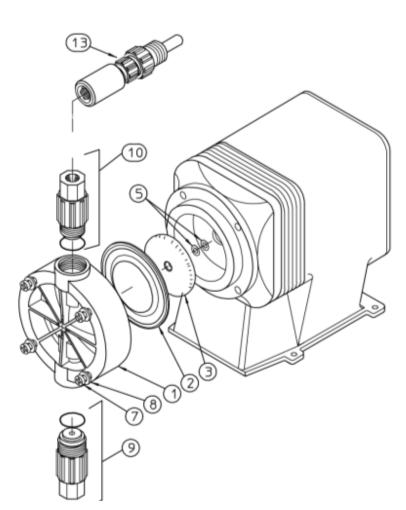
The following part numbers are the pump models with liquid end code VTC8 in the model EXAMPLE: LPH5SA-VTC8-XXX

Use the fourth digit in the model number from your pump to identify the part numbers below

EXAMPLE MODEL:

Position	1	2	3	4	5	6	-	7	8	9	10	-	11	12	13
Model:	L	Р	Н	6	S	Α	-	V	Т	S	8	-	Χ	Χ	Χ

For example the pump head (ITEM #1) for this pump would be: Part Number: L0200900-PVC



	1	
PART NUMBER	QTY	DIGIT IN POSITION NUMBER
		FOUR OF THE MODEL NUMBER
ITEM NO. 1: PUN		
L0200400-PVC	1	4
L0200500-PVC	1	5
L0200600-PVC	1	6
ITEM NO. 2: DIA		
L0301100-THY	1	4
L0301200-THY	1	5
L0301300-THY	1	6
ITEM NO. 3: DEF	LECT	ION PLATE
L2100400-FPP	1	4
L2100500-FPP	1	5
L2100600-FPP	1	6
ITEM NO. 5: SHII	M (0-2	REQUIRED)
L9901200-BRS	0-2	ANY DIGIT
ITEM NO. 7 & 8:	PUMI	P HEAD SCREWS AND
WASHERS KIT (CONT	AINS BOLTS AND WASHERS)
L3900200-000	1	4
L3900300-000	1	5 OR 6
ITEM NO. 9: SUC	TION	VALVE
L3101TS8-PVC	1	ANY DIGIT
ITEM NO. 10: DIS	SCHA	RGE VALVE
L3201TS8-PVC	1	ANY DIGIT
ITEM NO. 11: BL	EED \	/ALVE
NONE		
ITEM NO. 12: FO	OT V	ALVE/STRAINER
NONE		
ITEM NO. 13: IN.	JECTI	ON VALVE
J41892	1	ANY DIGIT
REPLACEMENT	FUSES	8
	I	E+ SERIES AND E SERIES PUMPS
L9707300-000	1	WITH FUSE HOLDER
	_	A+, C, C+ AND E SERIES PUMPS
L9711200-000	1	WITH PC BOARD MOUNTED FUSE
L9704700-000	1	SERIES E-DC PUMPS
L9700700-250	1	SERIES MP PUMP-CIRCUIT BREAKER

There is a KOPkit (rebuild kit) available for your pump that includes items 1, 2, 5, 7, 8, 9, 10 and a bleed valve o-ring

Model	L	Р	Н	6	S	Α	-	V	Т	S	8	-	Χ	Χ	Χ	
KOPkit Number				6				٧	Т	S	8					= K6VT

VTCA WET END PARTS

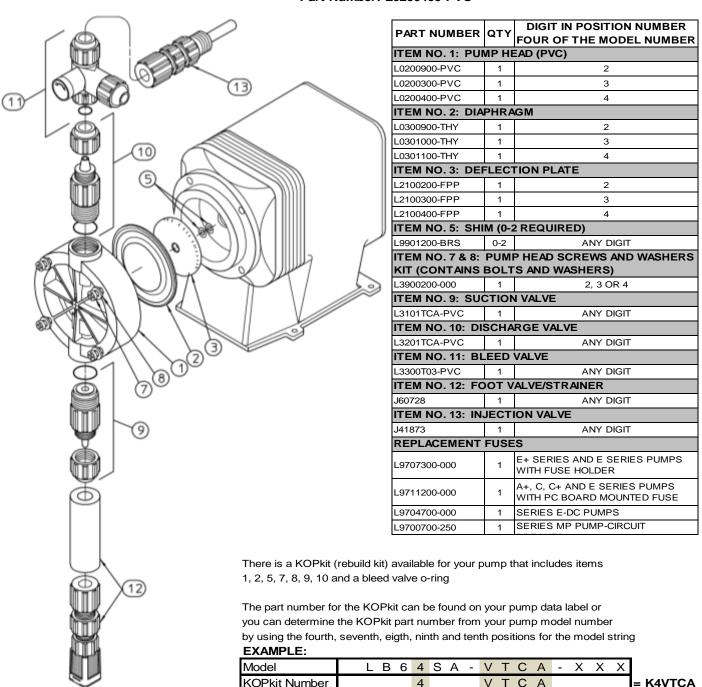
The following part numbers are the pump models with liquid end code VTCA in the model EXAMPLE: LB64SA-VTCA-XXX

Use the fourth digit in the model number from your pump to identify the part numbers below

EXAMPLE MODEL:

Position	1	2	3	4	5	6	-	7	8	9	10	-	11	12	13
Model:	L	В	6	4	S	Α	-	٧	Т	С	Α	-	Χ	Χ	Χ

For example the pump head (ITEM #1) for this pump would be: Part Number: L0200400-PVC



VTCF WET END PARTS

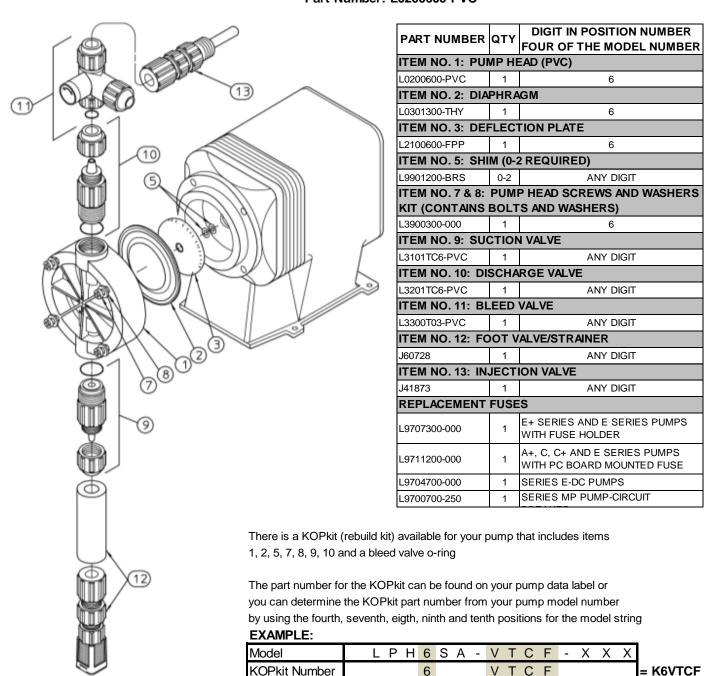
The following part numbers are the pump models with liquid end code VTCF in the model EXAMPLE: LPH6SA-VTCF-XXX

Use the fourth digit in the model number from your pump to identify the part numbers below

EXAMPLE MODEL:

Position	1	2	3	4	5	6	-	7	8	9	10	-	11	12	13
Model:	L	Р	Н	6	S	Α	-	٧	Т	С	F	-	Χ	Χ	Χ

For example the pump head (ITEM #1) for this pump would be: Part Number: L0200600-PVC



VTCH WET END PARTS

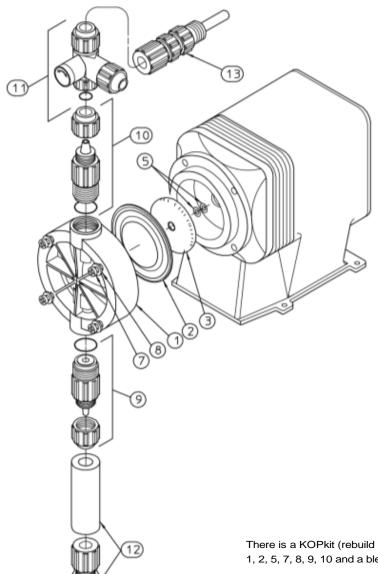
The following part numbers are the pump models with liquid end code VTCH in the model EXAMPLE: LPH6SA-VTCH-XXX

Use the fourth digit in the model number from your pump to identify the part numbers below

EXAMPLE MODEL:

Position	1 2 3	4	5 6	-	7	8	9	10	-	11	12	13
Model:	LPH	6	S A	-	V	Т	С	Н	-	Χ	Х	Х

For example the pump head (ITEM #1) for this pump would be: Part Number: L0200600-PVC



PART NUMBER	OTY	DIGIT IN POSITION NUMBER
		FOUR OF THE MODEL NUMBER
ITEM NO. 1: PUI	MP HI	EAD (PVC)
L0200400-PVC	1	4
L0200500-PVC	1	5
L0200600-PVC	1	6
ITEM NO. 2: DIA	PHRA	AGM
L0301100-THY	1	4
L0301200-THY	1	5
L0301300-THY	1	6
ITEM NO. 3: DEI	FLEC	TION PLATE
L2100400-FPP	1	4
L2100500-FPP	1	5
L2100600-FPP	1	6
ITEM NO. 5: SHI	M (0-2	2 REQUIRED)
L9901200-BRS	0-2	ANY DIGIT
ITEM NO. 7 & 8:	PUM	P HEAD SCREWS AND WASHERS
KIT (CONTAINS	BOLT	S AND WASHERS)
L3900200-000	1	4
L3900300-000	1	5 OR 6
ITEM NO. 9: SU	CTION	N VALVE
L3101TCH-PVC	1	ANY DIGIT
ITEM NO. 10: DI	SCHA	RGE VALVE
L3201TCH-PVC	1	ANY DIGIT
ITEM NO. 11: BL	EED	VALVE
L3300T01-PVC	1	ANY DIGIT
ITEM NO. 12: FO	OT V	ALVE/STRAINER
J60716	1	ANY DIGIT
ITEM NO. 13: IN	JECT	ION VALVE
J41996	1	ANY DIGIT
REPLACEMENT	FUSE	ES .
L9707300-000	1	E+ SERIES AND E SERIES PUMPS WITH FUSE HOLDER
L9711200-000	1	A+, C, C+ AND E SERIES PUMPS WITH PC BOARD MOUNTED FUSE
L9704700-000	1	SERIES E-DC PUMPS
	1	SERIES MP PUMP-CIRCUIT

There is a KOPkit (rebuild kit) available for your pump that includes items 1, 2, 5, 7, 8, 9, 10 and a bleed valve o-ring $\frac{1}{2}$

The part number for the KOPkit can be found on your pump data label or you can determine the KOPkit part number from your pump model number by using the fourth, seventh, eigth, ninth and tenth positions for the model string **EXAMPLE:**

Model	L	Р	Н	6	S	Α	-	٧	Т	С	Н	-	Χ	Χ	Χ
KOPkit Number				6				٧	Т	С	Н				

= K6VTCH

VTCJ WET END PARTS

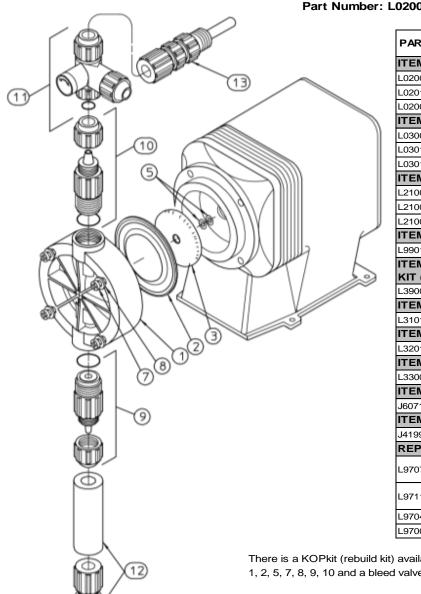
The following part numbers are the pump models with liquid end code VTCJ in the model EXAMPLE: LPK3SA-VTCJ-XXX

Use the fourth digit in the model number from your pump to identify the part numbers below

EXAMPLE MODEL:

Position	1 2 3	4	5	6	-	7	8	9	10	-	11	12	13
Model:	LPK	3	S	Α	-	٧	Т	С	J	-	Х	Х	Х

For example the pump head (ITEM #1) for this pump would be: Part Number: L0200900-PVC



PART NUMBER	QTY	DIGIT IN POSITION NUMBER FOUR OF THE MODEL NUMBER
ITEM NO. 1: PUI	MP H	EAD (PVD)
L0200900-PVC	1	2
L0201000-PVC	1	3
L0200400-PVC	1	4
ITEM NO. 2: DIA	PHRA	AGM
L0300900-THY	1	2
L0301000-THY	1	3
L0301100-THY	1	4
ITEM NO. 3: DEI	FLEC	TION PLATE
L2100200-FPP	1	2
L2100300-FPP	1	3
L2100400-FPP	1	4
ITEM NO. 5: SHI	M (0-2	2 REQUIRED)
L9901200-BRS	0-2	ANY DIGIT
L3900200-000 ITEM NO. 9: SU	1	2, 3 OR 4 VALVE
L3900200-000	1	2, 3 OR 4
L3900200-000 ITEM NO. 9: SU	1 CTION 1	2, 3 OR 4 VALVE ANY DIGIT
L3900200-000 ITEM NO. 9: SU(L3101TCJ-PVC	1 CTION 1	2, 3 OR 4 VALVE ANY DIGIT
L3900200-000 ITEM NO. 9: SUC L3101TCJ-PVC ITEM NO. 10: DI:	1 CTION 1 SCHA	2, 3 OR 4 N VALVE ANY DIGIT RGE VALVE ANY DIGIT
L3900200-000 ITEM NO. 9: SU(L3101TCJ-PVC ITEM NO. 10: DI L3201TCJ-PVC	1 CTION 1 SCHA	2, 3 OR 4 N VALVE ANY DIGIT RGE VALVE ANY DIGIT
L3900200-000 ITEM NO. 9: SU(L3101TCJ-PVC ITEM NO. 10: DI L3201TCJ-PVC ITEM NO. 11: BL L3300T0J-PVC	1 CTION 1 SCHA 1 EED	2, 3 OR 4 N VALVE ANY DIGIT RGE VALVE ANY DIGIT VALVE
L3900200-000 ITEM NO. 9: SU(L3101TCJ-PVC ITEM NO. 10: DI L3201TCJ-PVC ITEM NO. 11: BL L3300T0J-PVC	1 CTION 1 SCHA 1 EED	2, 3 OR 4 N VALVE ANY DIGIT RGE VALVE ANY DIGIT VALVE ANY DIGIT
L3900200-000 ITEM NO. 9: SU(L3101TCJ-PVC ITEM NO. 10: DI L3201TCJ-PVC ITEM NO. 11: BL L3300T0J-PVC ITEM NO. 12: FC	1 SCHA 1 -EED 1 OOT V	2, 3 OR 4 N VALVE ANY DIGIT RGE VALVE ANY DIGIT VALVE ANY DIGIT ALVE/STRAINER ANY DIGIT
L3900200-000 ITEM NO. 9: SU(L3101TCJ-PVC ITEM NO. 10: DI L3201TCJ-PVC ITEM NO. 11: BL L3300T0J-PVC ITEM NO. 12: FC J60716	1 SCHA 1 -EED 1 OOT V	2, 3 OR 4 N VALVE ANY DIGIT RGE VALVE ANY DIGIT VALVE ANY DIGIT ALVE/STRAINER ANY DIGIT
L3900200-000 ITEM NO. 9: SU(L3101TCJ-PVC ITEM NO. 10: DI: L3201TCJ-PVC ITEM NO. 11: BL L3300T0J-PVC ITEM NO. 12: FC J60716 ITEM NO. 13: IN.	1 SCHA 1 EED 1 OOT V 1 JECT	2, 3 OR 4 N VALVE ANY DIGIT RGE VALVE ANY DIGIT VALVE ANY DIGIT ALVE/STRAINER ANY DIGIT ION VALVE ANY DIGIT
L3900200-000 ITEM NO. 9: SU(L3101TCJ-PVC ITEM NO. 10: DI: L3201TCJ-PVC ITEM NO. 11: BL L3300T0J-PVC ITEM NO. 12: FC J60716 ITEM NO. 13: IN. J41996	1 SCHA 1 EED 1 OOT V 1 JECT	2, 3 OR 4 N VALVE ANY DIGIT RGE VALVE ANY DIGIT VALVE ANY DIGIT ALVE/STRAINER ANY DIGIT ION VALVE ANY DIGIT
L3900200-000 ITEM NO. 9: SU(L3101TCJ-PVC ITEM NO. 10: DI L3201TCJ-PVC ITEM NO. 11: BL L3300T0J-PVC ITEM NO. 12: FC J60716 ITEM NO. 13: IN J41996 REPLACEMENT	1 SCHA 1 EED 1 DOT V 1 JECT 1 FUSE	2, 3 OR 4 N VALVE ANY DIGIT RGE VALVE ANY DIGIT VALVE ANY DIGIT ALVE/STRAINER ANY DIGIT ION VALVE ANY DIGIT ES E+ SERIES AND E SERIES PUMPS
L3900200-000 ITEM NO. 9: SU(L3101TCJ-PVC ITEM NO. 10: DI L3201TCJ-PVC ITEM NO. 11: BL L3300T0J-PVC ITEM NO. 12: FC J60716 ITEM NO. 13: IN J41996 REPLACEMENT L9707300-000	1 SCHA 1 EED 1 DOT V 1 JECT 1 FUSE	2, 3 OR 4 N VALVE ANY DIGIT RGE VALVE ANY DIGIT VALVE ANY DIGIT ALVE/STRAINER ANY DIGIT ION VALVE ANY DIGIT ES E+ SERIES AND E SERIES PUMPS WITH FUSE HOLDER A+, C, C+ AND E SERIES PUMPS

There is a KOPkit (rebuild kit) available for your pump that includes items 1, 2, 5, 7, 8, 9, 10 and a bleed valve o-ring

The part number for the KOPkit can be found on your pump data label or you can determine the KOPkit part number from your pump model number by using the fourth, seventh, eigth, ninth and tenth positions for the model string **EXAMPLE:**

Model	L	Р	K 3	S	Α	-	٧	Т	С	J	-	Χ	Χ	Χ
KOPkit Number			3				٧	Т	С	J				

= K3VTCJ

VTS3 WET END PARTS

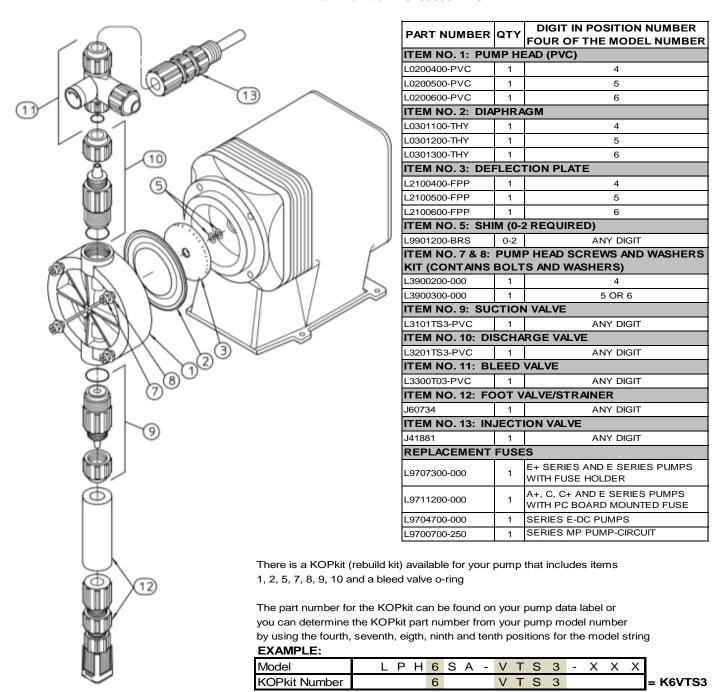
The following part numbers are the pump models with liquid end code VTS3 in the model EXAMPLE: LPH6SA-VTS3-XXX

Use the fourth digit in the model number from your pump to identify the part numbers below

EXAMPLE MODEL:

Position	1	2	3	4	5	6	-	7	8	9	10	-	11	12	13
Model:	L	Р	Н	6	S	Α	-	٧	Т	S	3	-	Х	Х	Х

For example the pump head (ITEM #1) for this pump would be: Part Number: L0200600-PVC



VTS5 WET END PARTS

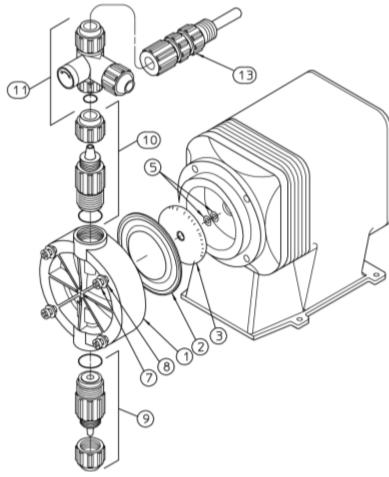
The following part numbers are the pump models with liquid end code VTS5 in the model EXAMPLE: LPA3SA-VTS5-XXX

Use the fourth digit in the model number from your pump to identify the part numbers below

EXAMPLE MODEL:

Position	1	2	3	4	5	6	-	7	8	9	10	-	11	12	13
Model:	L	Р	Α	3	S	Α	-	٧	Т	S	5	-	Χ	Χ	Χ

For example the pump head (ITEM #1) for this pump would be: Part Number: L0200300-PVC



PART NUMBER	QTY	DIGIT IN POSITION NUMBER FOUR OF THE MODEL NUMBER
ITEM NO. 1: PUI	MP HE	EAD (FPP)
L0200900-PVC	1	2
L0200300-PVC	1	3
L0200400-PVC	1	4
L0200500-PVC	1	5
L0200600-PVC	1	6
ITEM NO. 2: DIA	PHRA	GM
L0300900-THY	1	2
L0301000-THY	1	3
L0301100-THY	1	4
L0301200-THY	1	5
L0301300-THY	1	6
ITEM NO. 3: DEI	FLEC	TION PLATE
L2100200-FPP	1	2
L2100300-FPP	1	3
L2100400-FPP	1	4
L2100500-FPP	1	5
L2100600-FPP	1	6
ITEM NO. 5: SHI	M (0-2	REQUIRED)
L9901200-BRS	0-2	ANY DIGIT
		P HEAD SCREWS AND WASHERS S AND WASHERS)
L3900200-000	1	2, 3 OR 4
L3900300-000	1	5 OR 6
ITEM NO. 9: SU	CTION	VALVE
L3101TS7-PVC	1	ANY DIGIT
ITEM NO. 10: DI	SCHA	RGE VALVE
L3201TS5-PVC	1	ANY DIGIT
ITEM NO. 11: BL	EED	VALVE
L3300T03-PVC	1	ANY DIGIT
ITEM NO. 12: FC	OT V	ALVE/STRAINER
NO FOOT VALVE		
ITEM NO. 13: IN	JECT	ION VALVE
J41881	1	ANY DIGIT
REPLACEMENT	FUSE	S
L9707300-000	1	E+ SERIES AND E SERIES PUMPS WITH FUSE HOLDER
L9711200-000	1	A+, C, C+ AND E SERIES PUMPS WITH PC BOARD MOUNTED FUSE
L9704700-000	1	SERIES E-DC PUMPS
L9700700-250	1	SERIES MP PUMP-CIRCUIT

There is a KOPkit (rebuild kit) available for your pump that includes items 1, 2, 5, 7, 8, 9, 10 and a bleed valve o-ring

The part number for the KOPkit can be found on your pump data label or you can determine the KOPkit part number from your pump model

number by using the fourth, seventh, eigth, ninth and tenth positions for the model string

Model	L	Р	Α	3	S	Α	-	٧	Т	S	5	-	Χ	Χ	Χ
KOPkit Number				3				٧	Т	S	5				

VTS8 WET END PARTS

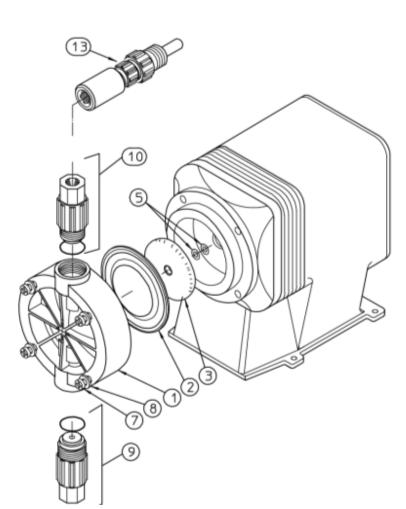
The following part numbers are the pump models with liquid end code VTC8 in the model EXAMPLE: LPH6SA-VTS8-XXX

Use the fourth digit in the model number from your pump to identify the part numbers below

EXAMPLE MODEL:

Position	1	2	3	4	5	6	-	7	8	9	10	-	11	12	13
Model:	L	Р	Н	6	S	Α	-	٧	Т	S	8	-	Х	Χ	Х

For example the pump head (ITEM #1) for this pump would be: Part Number: L0200400-PVC



		DIGIT IN POSITION NUMBER
PART NUMBER	QTY	DIGIT IN POSITION NUMBER FOUR OF THE MODEL NUMBER
ITEM NO. 1: PUN	/IP HE	AD (PVC)
L0200400-PVC	1	4
L0200500-PVC	1	5
L0200600-PVC	1	6
ITEM NO. 2: DIA	PHRA	GM
L0301100-THY	1	4
L0301200-THY	1	5
L0301300-THY	1	6
ITEM NO. 3: DEF	LECT	ION PLATE
L2100400-FPP	1	4
L2100500-FPP	1	5
L2100600-FPP	1	6
ITEM NO. 5: SHI	M (0-2	REQUIRED)
L9901200-BRS	0-2	ANY DIGIT
ITEM NO. 7 & 8:	PUMI	P HEAD SCREWS AND
WASHERS KIT (CONT	AINS BOLTS AND WASHERS)
L3900200-000	1	4
L3900300-000	1	5 OR 6
ITEM NO. 9: SUC	CTION	VALVE
L3101TS8-PVC	1	ANY DIGIT
ITEM NO. 10: DIS	SCHA	RGE VALVE
L3201TS8-PVC	1	ANY DIGIT
ITEM NO. 11: BL	EED \	/ALVE
NONE		
ITEM NO. 12: FO	OT V	ALVE/STRAINER
NONE		
ITEM NO. 13: IN.	JECTI	ON VALVE
J41892	1	ANY DIGIT
REPLACEMENT	FUSE:	S
L9707300-000	1	E+ SERIES AND E SERIES PUMPS WITH FUSE HOLDER
L9711200-000	1	A+, C, C+ AND E SERIES PUMPS WITH PC BOARD MOUNTED FUSE
L9704700-000	1	SERIES E-DC PUMPS
L9700700-250	1	SERIES MP PUMP-CIRCUIT BREAKER
		!

There is a KOPkit (rebuild kit) available for your pump that includes items 1, 2, 5, 7, 8, 9, 10 and a bleed valve o-ring

Model	L	Р	Н	6	S	Α	-	V	Т	S	8	-	Χ	Χ	Χ	
KOPkit Number				6				٧	Т	S	8					= K6VT

VTSK WET END PARTS

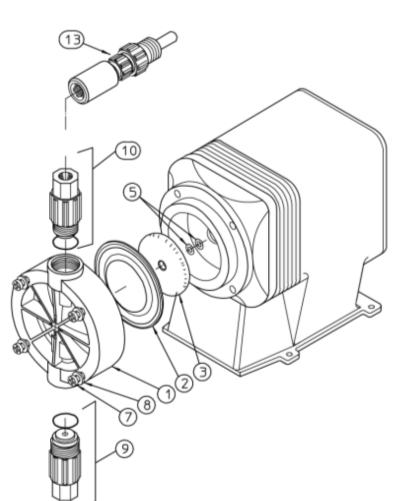
The following part numbers are the pump models with liquid end code VTSK in the model EXAMPLE: LVG4MA-VTSK-XXX

> Use the fourth digit in the model number from your pump to identify the part numbers below

EXAMPLE MODEL:

Position	1	2	3	4	5	6	-	7	8	9	10	-	11	12	13
Model:	L	٧	G	4	М	Α	-	٧	Т	S	K	-	Χ	Χ	Χ

For example the pump head (ITEM #1) for this pump would be: Part Number: L0200400-PVC



PART NUMBER	QTY	DIGIT IN POSITION NUMBER FOUR OF THE MODEL NUMBER
ITEM NO. 1: PUI	MP H	EAD (PVC)
L0200400-PVC	1	4
L0200500-PVC	1	5
ITEM NO. 2: DIA	PHRA	AGM
L0301100-THY	1	4
L0301200-THY	1	5
ITEM NO. 3: DEF	-LEC	TION PLATE
L2100400-FPP	1	4
L2100500-FPP	1	5
ITEM NO. 5: SHI	M (0-2	2 REQUIRED)
L9901200-BRS	0-2	ANY DIGIT
		P HEAD SCREWS AND WASHERS
•	BOLT	S AND WASHERS)
L3900200-000	1	4
L3900300-000	1	5
ITEM NO. 9: SU	CTION	N VALVE
L3101TS7-PVC	1	ANY DIGIT
ITEM NO. 10: DI	SCHA	RGE VALVE
L3201TSK-PVC	1	ANY DIGIT
ITEM NO. 11: BL	EED	VALVE
NO BLEED VALVE		
ITEM NO. 12: FC	OT V	ALVE/STRAINER
NO FOOT VALVE /	STRAI	NER
ITEM NO. 13: IN	JECT	ION VALVE
J61485	1	ANY DIGIT
REPLACEMENT	FUSE	S
L9707300-000	1	E+ SERIES AND E SERIES PUMPS WITH FUSE HOLDER
L9711200-000	1	A+, C, C+ AND E SERIES PUMPS WITH PC BOARD MOUNTED FUSE
L9704700-000	1	SERIES E-DC PUMPS
L9700700-250	1	SERIES MP PUMP-CIRCUIT

There is a KOPkit (rebuild kit) available for your pump that includes items 1, 2, 5, 7, 8, 9, 10 and a bleed valve o-ring

The part number for the KOPkit can be found on your pump data label or you can determine the KOPkit part number from your pump model number by using the fourth, seventh, eigth, ninth and tenth positions for the model string

Model	L١	√ G	4	МА	-	V	Т	S	K	-	Χ	Χ	Χ	
KOPkit Number			4			٧	Τ	S	K					= K4VTSK

VTT1 WET END PARTS

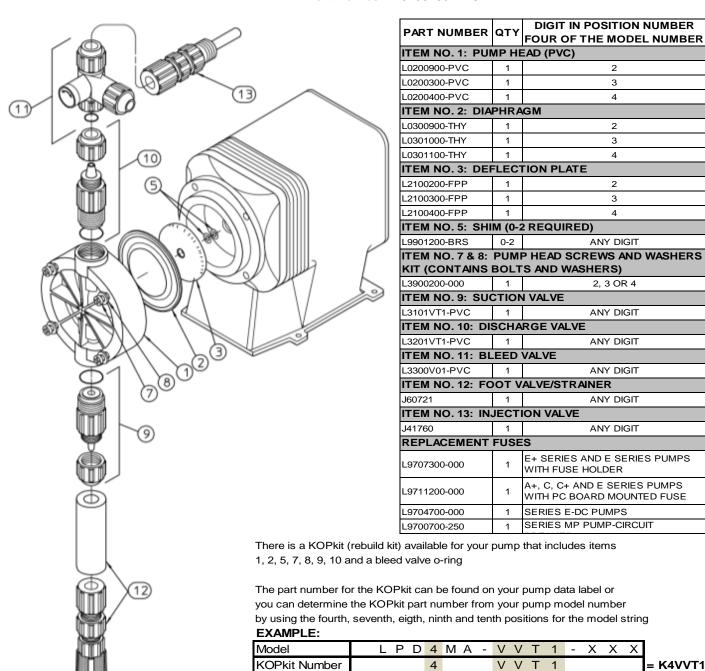
The following part numbers are the pump models with liquid end code VTT1 in the model EXAMPLE: LD54SA-VTT1-XXX

Use the fourth digit in the model number from your pump to identify the part numbers below

EXAMPLE MODEL:

Position	1	2	3	4	5	6	-	7	8	9	10	-	11	12	13
Model:	L	Р	D	4	М	Α	-	V	V	Т	1	-	Χ	Χ	Χ

For example the pump head (ITEM #1) for this pump would be: Part Number: L0200400-PVC



VTT3 WET END PARTS

The following part numbers are the pump models with liquid end code VTT3 in the model EXAMPLE: LMG5TA-VTT3-XXX

Use the fourth digit in the model number from your pump to identify the part numbers below

EXAMPLE MODEL:

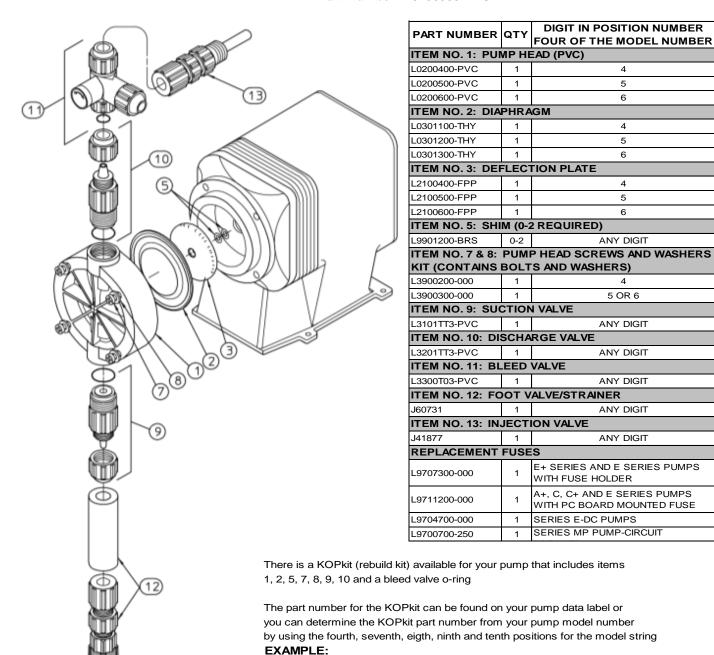
Position	1	2	3	4	5	6	-	7	8	9	10	-	11	12	13
Model:	L	М	G	5	Т	Α	-	٧	Т	Т	3	-	Х	Х	Х

For example the pump head (ITEM #1) for this pump would be: Part Number: L0200500-PVC

MG5TA-VTT

= K5VTT3

5



Model

KOPkit Number

VTT4 WET END PARTS

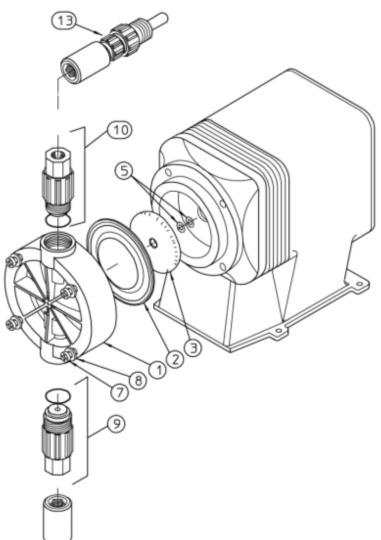
The following part numbers are the pump models with liquid end code VTT4 in the model EXAMPLE: LPH6MA-VTT4-XXX

Use the fourth digit in the model number from your pump to identify the part numbers below $% \left(1\right) =\left(1\right) \left(1$

EXAMPLE MODEL:

Position	1	2	3	4	5	6	-	7	8	9	10	-	11	12	13
Model:	L	Р	Н	6	М	Α	-	٧	Т	Т	4	-	Х	Х	Χ

For example the pump head (ITEM #1) for this pump would be: Part Number: L0200600-FPP



		T
PART NUMBER	QTY	DIGIT IN POSITION NUMBER FOUR OF THE MODEL NUMBER
ITEM NO. 1: PU	MP HE	EAD (PVC)
L0200400-PVC	1	4
L0200500-PVC	1	5
L0200600-PVC	1	6
ITEM NO. 2: DIA	PHRA	AGM
L0301100-THY	1	4
L0301200-THY	1	5
L0301300-THY	1	6
ITEM NO. 3: DE	FLEC	TION PLATE
L2100400-FPP	1	4
L2100500-FPP	1	5
L2100600-FPP	1	6
ITEM NO. 5: SH	M (0-2	REQUIRED)
L9901200-BRS	0-2	ANY DIGIT
ITEM NO. 7 & 8:	PUM	P HEAD SCREWS AND WASHERS
KIT (CONTAINS	BOLT	S AND WASHERS)
L3900200-000	1	4
L3900300-000	1	5 OR 6
ITEM NO. 9: SU	CTION	N VALVE
L3101TT4-PVC	1	ANY DIGIT
ITEM NO. 10: DI	COLLA	
	SCHA	RGE VALVE
L3201TT4-PVC	1 1	ANY DIGIT
L3201TT4-PVC ITEM NO. 11: BI	1	ANY DIGIT
	1	ANY DIGIT
ITEM NO. 11: BI	1 EED	ANY DIGIT
ITEM NO. 11: BI	1 EED	ANY DIGIT VALVE
ITEM NO. 11: BI NO BLEED VALVE ITEM NO. 12: FO	1 EED OOT V	ANY DIGIT VALVE VALVE/STRAINER ANY DIGIT
ITEM NO. 11: BI NO BLEED VALVE ITEM NO. 12: FO J60703	1 EED OOT V	ANY DIGIT VALVE VALVE/STRAINER ANY DIGIT
ITEM NO. 11: BI NO BLEED VALVE ITEM NO. 12: FO J60703 ITEM NO. 13: IN	1 DOT V 1 JECT	ANY DIGIT VALVE VALVE/STRAINER ANY DIGIT ION VALVE ANY DIGIT
ITEM NO. 11: BI NO BLEED VALVE ITEM NO. 12: FO J60703 ITEM NO. 13: IN J41948	1 DOT V 1 JECT	ANY DIGIT VALVE VALVE/STRAINER ANY DIGIT ION VALVE ANY DIGIT
ITEM NO. 11: BI NO BLEED VALVE ITEM NO. 12: FC J60703 ITEM NO. 13: IN J41948 REPLACEMENT	DOT W	ANY DIGIT VALVE VALVE/STRAINER ANY DIGIT ION VALVE ANY DIGIT ES E+ SERIES AND E SERIES PUMPS
ITEM NO. 11: BI NO BLEED VALVE ITEM NO. 12: FC J60703 ITEM NO. 13: IN J41948 REPLACEMENT L9707300-000	DOT W 1 JECT 1 FUSE	ANY DIGIT VALVE ALVE/STRAINER ANY DIGIT ION VALVE ANY DIGIT ES E+ SERIES AND E SERIES PUMPS WITH FUSE HOLDER A+, C, C+ AND E SERIES PUMPS

There is a KOPkit (rebuild kit) available for your pump that includes items 1, 2, 5, 7, 8, 9, 10 and a bleed valve o-ring

The part number for the KOPkit can be found on your pump data label or you can determine the KOPkit part number from your pump model number by using the fourth, seventh, eigth, ninth and tenth positions for the model string

Model	LPH	6	МА-	V	Т	Т	4	-	Χ	Χ	Χ	
KOPkit Number		6		٧	Т	Т	4					= K6VTT4

VTT5 WET END PARTS

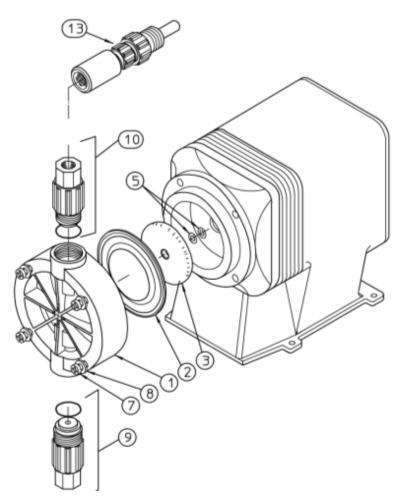
The following part numbers are the pump models with liquid end code VTT5 in the model EXAMPLE: LVB3MA-VTT5-XXX

Use the fourth digit in the model number from your pump to identify the part numbers below

EXAMPLE MODEL:

Position	1	2	3	4	5	6	-	7	8	9	10	-	11	12	13
Model:	L	٧	В	3	М	Α	-	٧	Т	Т	5	-	Х	Χ	Χ

For example the pump head (ITEM #1) for this pump would be: Part Number: L0200300-PVC



	1	
PART NUMBER	QTY	DIGIT IN POSITION NUMBER FOUR OF THE MODEL NUMBER
ITEM NO. 1: PU	MP H	EAD (PVC)
L0200300-PVC	1	3
L0200400-PVC	1	4
L0200500-PVC	1	5
ITEM NO. 2: DIA	PHRA	AGM
L0301000-THY	1	3
L0301100-THY	1	4
L0301200-THY	1	5
ITEM NO. 3: DE	FLEC	TION PLATE
L2100300-FPP	1	3
L2100400-FPP	1	4
L2100500-FPP	1	5
ITEM NO. 5: SH	IM (0-2	2 REQUIRED)
L9901200-BRS	0-2	ANY DIGIT
ITEM NO. 7 & 8:	PUM	P HEAD SCREWS AND WASHERS
KIT (CONTAINS	BOLT	S AND WASHERS)
L3900200-000	1	3 OR 4
L3900300-000	1	5
	1	5
L3900300-000	1	5
L3900300-000 ITEM NO. 9: SU	1 CTION	5 VALVE ANY DIGIT
L3900300-000 ITEM NO. 9: SU L3101TT7-PVC	1 CTION	5 VALVE ANY DIGIT
L3900300-000 ITEM NO. 9: SU L3101TT7-PVC ITEM NO. 10: DI	1 CTION 1 SCHA	5 N VALVE ANY DIGIT RGE VALVE ANY DIGIT
L3900300-000 ITEM NO. 9: SU L3101TT7-PVC ITEM NO. 10: DI L3201TT5-PVC	1 CTION 1 SCHA	5 N VALVE ANY DIGIT RGE VALVE ANY DIGIT
L3900300-000 ITEM NO. 9: SU L3101TT7-PVC ITEM NO. 10: DI L3201TT5-PVC ITEM NO. 11: BI NO BLEED VALVE	1 CTION 1 SCHA	5 N VALVE ANY DIGIT RGE VALVE ANY DIGIT
L3900300-000 ITEM NO. 9: SU L3101TT7-PVC ITEM NO. 10: DI L3201TT5-PVC ITEM NO. 11: BI NO BLEED VALVE	1 CTION 1 SCHA 1 LEED	5 N VALVE ANY DIGIT ARGE VALVE ANY DIGIT VALVE
L3900300-000 ITEM NO. 9: SU L3101TT7-PVC ITEM NO. 10: DI L3201TT5-PVC ITEM NO. 11: BI NO BLEED VALVE ITEM NO. 12: F(1 CTION 1 SCHA	5 N VALVE ANY DIGIT RGE VALVE ANY DIGIT VALVE VALVE VALVE/STRAINER NER
L3900300-000 ITEM NO. 9: SU L3101TT7-PVC ITEM NO. 10: DI L3201TT5-PVC ITEM NO. 11: BI NO BLEED VALVE ITEM NO. 12: FC NO FOOT VALVE /	1 CTION 1 SCHA	5 N VALVE ANY DIGIT RGE VALVE ANY DIGIT VALVE VALVE VALVE/STRAINER NER
L3900300-000 ITEM NO. 9: SU L3101TT7-PVC ITEM NO. 10: DI L3201TT5-PVC ITEM NO. 11: BI NO BLEED VALVE ITEM NO. 12: FC NO FOOT VALVE / ITEM NO. 13: IN	1 SCHA 1 LEED OOT V STRAI	ANY DIGIT ANY DIGIT ANY DIGIT ANY DIGIT VALVE ANY DIGIT VALVE/STRAINER NER ION VALVE ANY DIGIT
L3900300-000 ITEM NO. 9: SU L3101TT7-PVC ITEM NO. 10: DI L3201TT5-PVC ITEM NO. 11: BI NO BLEED VALVE ITEM NO. 12: FC NO FOOT VALVE / ITEM NO. 13: IN J41877	1 SCHA 1 LEED OOT V STRAI	ANY DIGIT ANY DIGIT ANY DIGIT ANY DIGIT VALVE ANY DIGIT VALVE/STRAINER NER ION VALVE ANY DIGIT
L3900300-000 ITEM NO. 9: SU L3101TT7-PVC ITEM NO. 10: DI L3201TT5-PVC ITEM NO. 11: BI NO BLEED VALVE ITEM NO. 12: FC NO FOOT VALVE / ITEM NO. 13: IN J41877 REPLACEMENT	1 SCHA 1 LEED OOT V STRAI JECT 1 FUSE	ANY DIGIT ANY DIGIT ANY DIGIT ANY DIGIT VALVE ANY DIGIT VALVE/STRAINER NER ION VALVE ANY DIGIT ES E+ SERIES AND E SERIES PUMPS
L3900300-000 ITEM NO. 9: SU L3101TT7-PVC ITEM NO. 10: DI L3201TT5-PVC ITEM NO. 11: BI NO BLEED VALVE ITEM NO. 12: FC NO FOOT VALVE / ITEM NO. 13: IN J41877 REPLACEMENT L9707300-000	1 CTION 1 SCHA 1 LEED OOT V STRAI JECT 1 FUSE	ANY DIGIT ANY DIGIT ANY DIGIT ANY DIGIT VALVE ANY DIGIT VALVE ANY DIGIT ANY DIGIT ES E+ SERIES AND E SERIES PUMPS WITH FUSE HOLDER A+, C, C+ AND E SERIES PUMPS

There is a KOPkit (rebuild kit) available for your pump that includes items $1,\,2,\,5,\,7,\,8,\,9,\,10$ and a bleed valve o-ring

Model	LVB	3	МА-	V	Т	Т	5	-	Χ	Χ	Χ	
KOPkit Number		3		٧	Т	Т	5					= K3VTT5

VTTA WET END PARTS

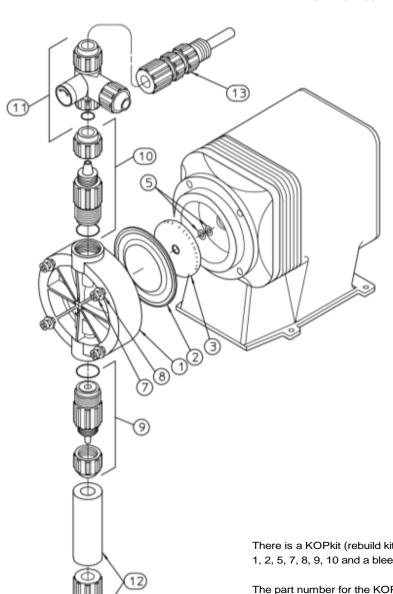
The following part numbers are the pump models with liquid end code VTTA in the model EXAMPLE: LPA3SA-VTTA-XXX

Use the fourth digit in the model number from your pump to identify the part numbers below

EXAMPLE MODEL:

Position	1	2	3	4	5	6	-	7	8	9	10	-	11	12	13
Model:	L	Р	Α	3	S	Α	-	V	Т	Т	Α	-	Χ	Χ	Χ

For example the pump head (ITEM #1) for this pump would be: Part Number: L0200300-PVC



PART NUMBER	QTY	DIGIT IN POSITION NUMBER
ITEM NO. 1: PU	IMP HE	FOUR OF THE MODEL NUMBER
L0200900-PVC	1	2
L0200300-PVC	1	3
L0200400-PVC	1	4
ITEM NO. 2: DI		·
L0300900-THY	1	2
L0301000-THY	1	3
L0301100-THY	1	4
ITEM NO. 3: DE	FLEC	TION PLATE
L2100200-FPP	1	2
L2100300-FPP	1	3
L2100400-FPP	1	4
ITEM NO. 5: SH	IIM (0-2	REQUIRED)
L9901200-BRS	0-2	ANY DIGIT
	DUM	P HEAD SCREWS AND WASHERS
ITEM NO. 7 & 8	: PUIVII	P READ SCREWS AND WASHERS
		S AND WASHERS)
KIT (CONTAINS	BOLT 1	2, 3 OR 4
KIT (CONTAINS L3900200-000	BOLT 1	2, 3 OR 4
KIT (CONTAINS L3900200-000 ITEM NO. 9: SU	BOLT 1 ICTION 1	2, 3 OR 4 VALVE ANY DIGIT
KIT (CONTAINS L3900200-000 ITEM NO. 9: SU L3101TTA-PVC	BOLT 1 ICTION 1	2, 3 OR 4 VALVE ANY DIGIT
KIT (CONTAINS L3900200-000 ITEM NO. 9: SU L3101TTA-PVC ITEM NO. 10: D	BOLT 1 ICTION 1 ISCHA	2, 3 OR 4 VALVE ANY DIGIT RGE VALVE ANY DIGIT
KIT (CONTAINS L3900200-000 ITEM NO. 9: SU L3101TTA-PVC ITEM NO. 10: D L3201TTA-PVC	BOLT 1 ICTION 1 ISCHA	2, 3 OR 4 VALVE ANY DIGIT RGE VALVE ANY DIGIT
KIT (CONTAINS L3900200-000 ITEM NO. 9: SU L3101TTA-PVC ITEM NO. 10: D L3201TTA-PVC ITEM NO. 11: E L3300T03-PVC	BOLT 1 JCTION 1 SISCHA 1 SLEED 1	2, 3 OR 4 VALVE ANY DIGIT RGE VALVE ANY DIGIT VALVE
KIT (CONTAINS L3900200-000 ITEM NO. 9: SU L3101TTA-PVC ITEM NO. 10: D L3201TTA-PVC ITEM NO. 11: E L3300T03-PVC	BOLT 1 JCTION 1 SISCHA 1 SLEED 1	2, 3 OR 4 VALVE ANY DIGIT RGE VALVE ANY DIGIT VALVE ANY DIGIT VALVE ANY DIGIT
KIT (CONTAINS L3900200-000 ITEM NO. 9: SU L3101TTA-PVC ITEM NO. 10: D L3201TTA-PVC ITEM NO. 11: B L3300T03-PVC ITEM NO. 12: F	BOLT 1 JCTION 1 SISCHA 1 SIEED 1 OOT V	2, 3 OR 4 VALVE ANY DIGIT RGE VALVE ANY DIGIT VALVE ANY DIGIT ALVE/STRAINER ANY DIGIT
KIT (CONTAINS L3900200-000 ITEM NO. 9: SU L3101TTA-PVC ITEM NO. 10: D L3201TTA-PVC ITEM NO. 11: B L3300T03-PVC ITEM NO. 12: F J60731 ITEM NO. 13: IN J41877	BOLT SECHAL SISCHA SIEED 1 OOT V 1 NJECTI	2, 3 OR 4 VALVE ANY DIGIT RGE VALVE ANY DIGIT VALVE ANY DIGIT ALVE/STRAINER ANY DIGIT
KIT (CONTAINS L3900200-000 ITEM NO. 9: SU L3101TTA-PVC ITEM NO. 10: D L3201TTA-PVC ITEM NO. 11: E L3300T03-PVC ITEM NO. 12: F J60731 ITEM NO. 13: II	BOLT SECHAL SISCHA SIEED 1 OOT V 1 NJECTI	2, 3 OR 4 VALVE ANY DIGIT RGE VALVE ANY DIGIT VALVE ANY DIGIT ALVE/STRAINER ANY DIGIT
KIT (CONTAINS L3900200-000 ITEM NO. 9: SU L3101TTA-PVC ITEM NO. 10: D L3201TTA-PVC ITEM NO. 11: B L3300T03-PVC ITEM NO. 12: F J60731 ITEM NO. 13: IN J41877	BOLT SECHAL SISCHA SIEED 1 OOT V 1 NJECTI	2, 3 OR 4 I VALVE ANY DIGIT RGE VALVE ANY DIGIT VALVE ANY DIGIT ALVE/STRAINER ANY DIGIT
KIT (CONTAINS L3900200-000 ITEM NO. 9: SU L3101TTA-PVC ITEM NO. 10: D L3201TTA-PVC ITEM NO. 11: B L3300T03-PVC ITEM NO. 12: F J60731 ITEM NO. 13: IN J41877 REPLACEMENT	BOLT JUSTION 1 DISCHA 1 SLEED 1 OOT V 1 NJECT	2, 3 OR 4 I VALVE ANY DIGIT RGE VALVE ANY DIGIT VALVE ANY DIGIT ALVE/STRAINER ANY DIGIT ON VALVE ANY DIGIT S E+ SERIES AND E SERIES PUMPS
KIT (CONTAINS L3900200-000 ITEM NO. 9: SU L3101TTA-PVC ITEM NO. 10: D L3201TTA-PVC ITEM NO. 11: B L3300T03-PVC ITEM NO. 12: F J60731 ITEM NO. 13: II J41877 REPLACEMENT	BOLT SECTION 1 SICTION 1 SICTION 1 SICTION 1 SICTION 1 TOTAL	2, 3 OR 4 I VALVE ANY DIGIT RGE VALVE ANY DIGIT VALVE ANY DIGIT ALVE/STRAINER ANY DIGIT ON VALVE ANY DIGIT S E+ SERIES AND E SERIES PUMPS WITH FUSE HOLDER A+, C, C+ AND E SERIES PUMPS

There is a KOPkit (rebuild kit) available for your pump that includes items 1, 2, 5, 7, 8, 9, 10 and a bleed valve o-ring

The part number for the KOPkit can be found on your pump data label or you can determine the KOPkit part number from your pump model number by using the fourth, seventh, eigth, ninth and tenth positions for the model string **EXAMPLE**:

Model	L	Р	Α	3	S	Α	-	٧	Т	Т	Α	-	Χ	Χ	Χ
KOPkit Number				3				V	Т	Т	Α				

= K3VTTA

VVC1 WET END PARTS

The following part numbers are the pump models with liquid end code VVC1 in the model EXAMPLE: LB64SA-VVC1-XXX

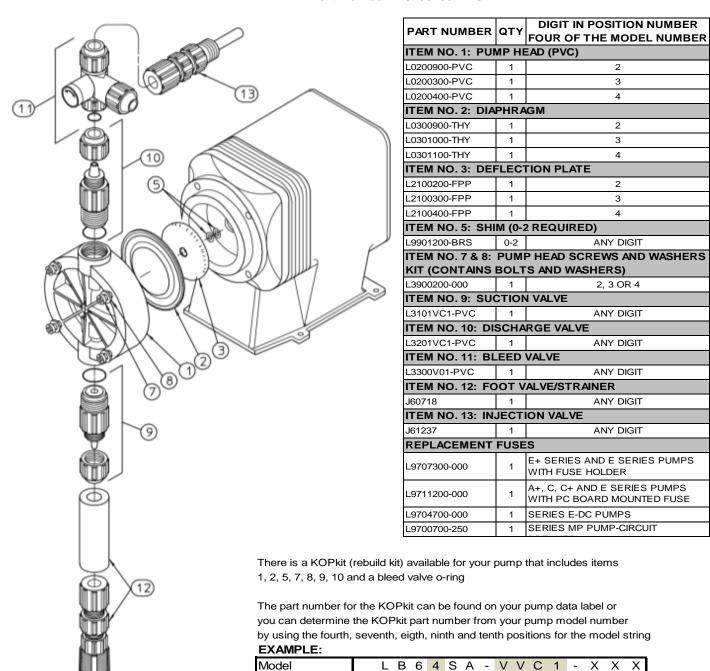
Use the fourth digit in the model number from your pump to identify the part numbers below

EXAMPLE MODEL:

Position	1	2	3	4	5	6	-	7	8	9	10	-	11	12	13
Model:	L	В	6	4	S	Α	-	٧	V	С	1	-	Х	Χ	Χ

For example the pump head (ITEM #1) for this pump would be: Part Number: L0200400-PVC

= K4VVC1



KOPkit Number

4

V

VVC2 WET END PARTS

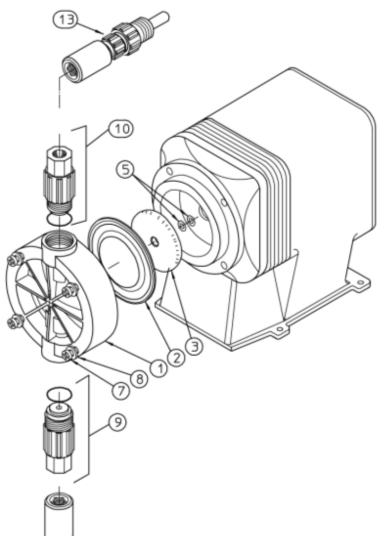
The following part numbers are the pump models with liquid end code VVC2 in the model EXAMPLE: LB64SA-VVC2-XXX

Use the fourth digit in the model number from your pump to identify the part numbers below

EXAMPLE MODEL:

Position	1	2	3	4	5	6	-	7	8	9	10	-	11	12	13
Model:	L	В	6	4	S	Α	-	٧	V	С	2	-	Х	Χ	Х

For example the pump head (ITEM #1) for this pump would be: Part Number: L0200400-PVC



PART NUMBER	QTY	DIGIT IN POSITION NUMBER FOUR OF THE MODEL NUMBER
ITEM NO. 1: PU	MP H	EAD (PVC)
L0200900-PVC	1	2
L0200300-PVC	1	3
L0200400-PVC	1	4
ITEM NO. 2: DIA	PHRA	AGM
L0300900-THY	1	2
L0301000-THY	1	3
L0301100-THY	1	4
ITEM NO. 3: DE	FLEC	TION PLATE
L2100200-FPP	1	2
L2100300-FPP	1	3
L2100400-FPP	1	4
ITEM NO. 5: SH	IM (0-2	REQUIRED)
L9901200-BRS	0-2	ANY DIGIT
		P HEAD SCREWS AND WASHERS S AND WASHERS) 2, 3 OR 4
ITEM NO. 9: SU	CTION	N VALVE
L3101VC2-PVC		
	1	ANY DIGIT
ITEM NO. 10: D		
ITEM NO. 10: D	ISCHA	RGE VALVE ANY DIGIT
ITEM NO. 10: D L3201VC2-PVC	ISCHA	RGE VALVE ANY DIGIT
ITEM NO. 10: D L3201VC2-PVC ITEM NO. 11: B NO BLEED VALVE	1 LEED	RGE VALVE ANY DIGIT
ITEM NO. 10: D L3201VC2-PVC ITEM NO. 11: B NO BLEED VALVE	1 LEED	RGE VALVE ANY DIGIT VALVE
ITEM NO. 10: D L3201VC2-PVC ITEM NO. 11: B NO BLEED VALVE ITEM NO. 12: FG	1 LEED OOT V	ALVE/STRAINER ANY DIGIT ALVE/STRAINER ANY DIGIT
ITEM NO. 10: D L3201VC2-PVC ITEM NO. 11: B NO BLEED VALVE ITEM NO. 12: FO J60702	1 LEED OOT V	ALVE/STRAINER ANY DIGIT ALVE/STRAINER ANY DIGIT
ITEM NO. 10: D L3201VC2-PVC ITEM NO. 11: B NO BLEED VALVE ITEM NO. 12: FO J60702 ITEM NO. 13: IN	1 LEED OOT V 1 IJECT	RGE VALVE ANY DIGIT VALVE VALVE/STRAINER ANY DIGIT ION VALVE ANY DIGIT
ITEM NO. 10: D L3201VC2-PVC ITEM NO. 11: B NO BLEED VALVE ITEM NO. 12: FO J60702 ITEM NO. 13: IN J41858	1 LEED OOT V 1 IJECT	RGE VALVE ANY DIGIT VALVE VALVE/STRAINER ANY DIGIT ION VALVE ANY DIGIT
ITEM NO. 10: D L3201VC2-PVC ITEM NO. 11: B NO BLEED VALVE ITEM NO. 12: FO J60702 ITEM NO. 13: IN J41858 REPLACEMENT	DOT V 1 JECT 1 FUSE	ANY DIGIT VALVE ANY DIGIT VALVE/STRAINER ANY DIGIT ION VALVE ANY DIGIT ES E+ SERIES AND E SERIES PUMPS
ITEM NO. 10: D L3201VC2-PVC ITEM NO. 11: B NO BLEED VALVE ITEM NO. 12: FO J60702 ITEM NO. 13: IN J41858 REPLACEMENT L9707300-000	SCHA 1 LEED DOT V 1 JECT 1 FUSE	ANY DIGIT VALVE ANY DIGIT VALVE/STRAINER ANY DIGIT ION VALVE ANY DIGIT ES E+ SERIES AND E SERIES PUMPS WITH FUSE HOLDER A+, C, C+ AND E SERIES PUMPS

There is a KOPkit (rebuild kit) available for your pump that includes items $1,\,2,\,5,\,7,\,8,\,9,\,10$ and a bleed valve o-ring

LAAMI LL.																_
Model	L	В	6	4	S	Α	-	V	V	С	2	-	Χ	Χ	Χ	
KOPkit Number				4				٧	V	С	2					= K4VVC

VVC3 WET END PARTS

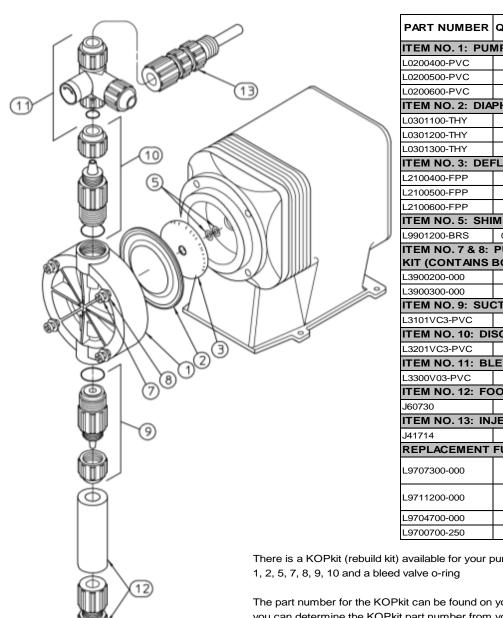
The following part numbers are the pump models with liquid end code VVC3 in the model EXAMPLE: LPH6SA-VVC3-XXX

> Use the fourth digit in the model number from your pump to identify the part numbers below

EXAMPLE MODEL:

Position	1	2	3	4	5	6	-	7	8	9	10	-	11	12	13
Model:	L	Р	Н	6	S	Α	-	V	V	С	3	-	Χ	Χ	Χ

For example the pump head (ITEM #1) for this pump would be: Part Number: L0200600-PVC



PART NUMBER	QTY	DIGIT IN POSITION NUMBER FOUR OF THE MODEL NUMBER
ITEM NO. 1: PU	MP H	EAD (PVC)
L0200400-PVC	1	4
L0200500-PVC	1	5
L0200600-PVC	1	6
ITEM NO. 2: DI	APHRA	AGM
L0301100-THY	1	4
L0301200-THY	1	5
L0301300-THY	1	6
ITEM NO. 3: DE	FLEC	TION PLATE
L2100400-FPP	1	4
L2100500-FPP	1	5
L2100600-FPP	1	6
ITEM NO. 5: SH	IIM (0-2	2 REQUIRED)
L9901200-BRS	0-2	ANY DIGIT
		P HEAD SCREWS AND WASHERS 'S AND WASHERS)
L3900200-000	1	4
L3900300-000	1	5 OR 6
ITEM NO. 9: SU	ICTION	N VALVE
L3101VC3-PVC	1	ANY DIGIT
ITEM NO. 10: D	ISCHA	RGE VALVE
L3201VC3-PVC	1	ANY DIGIT
ITEM NO. 11: B	LEED	VALVE
L3300V03-PVC	1	ANY DIGIT
ITEM NO. 12: F	OOT V	ALVE/STRAINER
J60730	1	ANY DIGIT
ITEM NO. 13: IN	JECT	ION VALVE
J41714	1	ANY DIGIT
REPLACEMENT	FUSE	ES .
L9707300-000	1	E+ SERIES AND E SERIES PUMPS WITH FUSE HOLDER
L9711200-000	1	A+, C, C+ AND E SERIES PUMPS WITH PC BOARD MOUNTED FUSE
L9704700-000	1	SERIES E-DC PUMPS
L9700700-250	1	SERIES MP PUMP-CIRCUIT

There is a KOPkit (rebuild kit) available for your pump that includes items

The part number for the KOPkit can be found on your pump data label or you can determine the KOPkit part number from your pump model number by using the fourth, seventh, eigth, ninth and tenth positions for the model string **EXAMPLE:**

Model	LPH	6	S	Α	-	V	٧	С	3	-	Χ	Χ	Χ
KOPkit Number		6				V	V	С	3				

= K6VVC3

VVC4 WET END PARTS

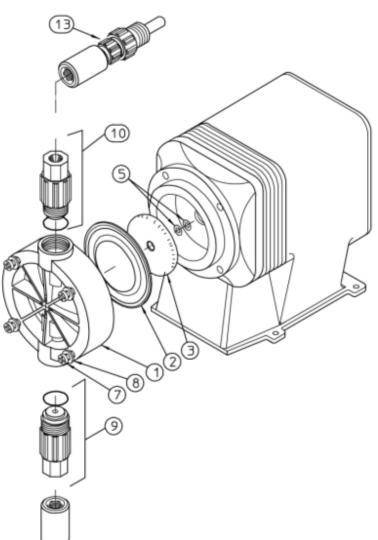
The following part numbers are the pump models with liquid end code VVC4 in the model EXAMPLE: LPH6SA-VVC4-XXX

Use the fourth digit in the model number from your pump to identify the part numbers below

EXAMPLE MODEL:

Position	1	2	3	4	5	6	-	7	8	9	10	-	11	12	13
Model:	L	Р	Н	6	S	Α	-	٧	٧	С	4	-	Х	Χ	Χ

For example the pump head (ITEM #1) for this pump would be: Part Number: L0200600-FPP



PART NUMBER	QTY	DIGIT IN POSITION NUMBER FOUR OF THE MODEL NUMBER
ITEM NO. 1: PUI	ИР НЕ	
L0200400-PVC	1	4
L0200500-PVC	1	5
L0200600-PVC	1	6
ITEM NO. 2: DIA	PHR/	AGM
L0301100-THY	1	4
L0301200-THY	1	5
L0301300-THY	1	6
ITEM NO. 3: DEI	FLEC	TION PLATE
L2100400-FPP	1	4
L2100500-FPP	1	5
L2100600-FPP	1	6
ITEM NO. 5: SHI	M (0-2	REQUIRED)
L9901200-BRS	0-2	ANY DIGIT
ITEM NO. 7 & 8:	PUM	P HEAD SCREWS AND WASHERS
KIT (CONTAINS	BOLT	S AND WASHERS)
L3900200-000	1	4
L3900300-000	1	5 OR 6
ITEM NO. 9: SU	OITS	N VALVE
L3101VC4-PVC	1	ANY DIGIT
ITEM NO. 10: DI	SCHA	RGE VALVE
L3201VC4-PVC	1	ANY DIGIT
ITEM NO. 11: BL	EED	VALVE
NO BLEED VALVE		
ITEM NO. 12: FC	OT V	ALVE/STRAINER
J60702	1	ANY DIGIT
ITEM NO. 13: IN	JECT	ION VALVE
J41858	1	ANY DIGIT
REPLACEMENT	FUSE	S
L9707300-000	1	E+ SERIES AND E SERIES PUMPS WITH FUSE HOLDER
L9711200-000	1	A+, C, C+ AND E SERIES PUMPS WITH PC BOARD MOUNTED FUSE
L9704700-000	1	SERIES E-DC PUMPS

There is a KOPkit (rebuild kit) available for your pump that includes items $1,\,2,\,5,\,7,\,8,\,9,\,10$ and a bleed valve o-ring

The part number for the KOPkit can be found on your pump data label or you can determine the KOPkit part number from your pump model number by using the fourth, seventh, eigth, ninth and tenth positions for the model string

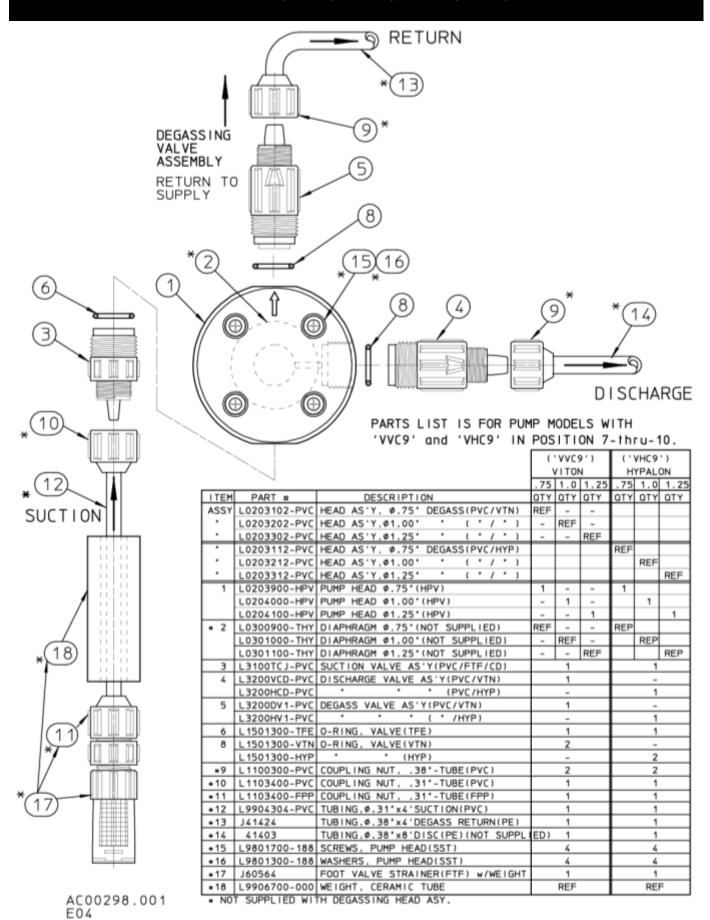
EXAMPLE:

Model	L	Р	Н	6	S	Α	-	V	٧	С	4	-	Χ	Χ	Χ	
KOPkit Number				6				V	V	С	4					= K6

= K6VVC4

VVC9 & VHC9 WET END PARTS

The following part numbers are the pump models with liquid end code VVC9 & VHC9 in the model EXAMPLE: LPH7SA-VVC9-XXX OR LPH7SA-VHC9-XXX



VVCA WET END PARTS

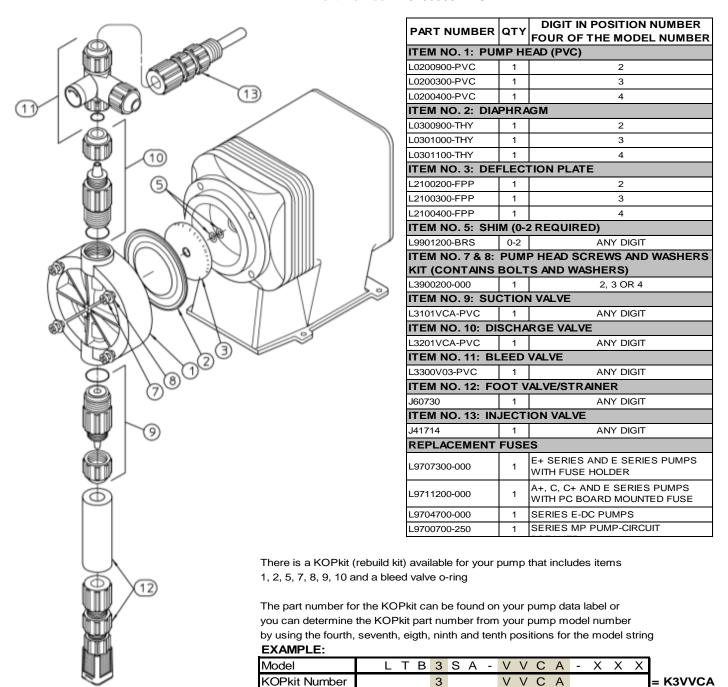
The following part numbers are the pump models with liquid end code VVCA in the model EXAMPLE: LTB3SA-VVCA-XXX

Use the fourth digit in the model number from your pump to identify the part numbers below

EXAMPLE MODEL:

Position	1	2	3	4	5	6	-	7	8	9	10	-	11	12	13
Model:	L	Т	В	3	ഗ	Α	-	٧	٧	С	Α	-	Х	Х	Χ

For example the pump head (ITEM #1) for this pump would be: Part Number: L0200300-PVC



VVS4 WET END PARTS

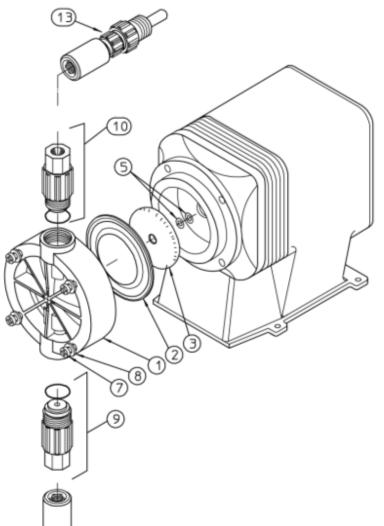
The following part numbers are the pump models with liquid end code VVS4 in the model EXAMPLE: LPH6SA-VVS4-XXX

Use the fourth digit in the model number from your pump to identify the part numbers below

EXAMPLE MODEL:

Position	1	2	3	4	5	6	-	7	8	9	10	-	11	12	13
Model:	L	Р	Н	6	S	Α	-	٧	V	S	4	-	Χ	Χ	Х

For example the pump head (ITEM #1) for this pump would be: Part Number: L0200600-FPP



PART NUMBER	QTY	DIGIT IN POSITION NUMBER FOUR OF THE MODEL NUMBER
ITEM NO. 1: PU	MP H	
L0200500-PVC	1	5
L0200600-PVC	1	6
ITEM NO. 2: DIA	PHRA	AGM
L0301200-THY	1	5
L0301300-THY	1	6
ITEM NO. 3: DE	FLEC	TION PLATE
L2100500-FPP	1	5
L2100600-FPP	1	6
ITEM NO. 5: SH	IM (0-2	2 REQUIRED)
L9901200-BRS	0-2	ANY DIGIT
		P HEAD SCREWS AND WASHERS 'S AND WASHERS)
L3900300-000	1	5 OR 6
ITEM NO. 9: SU	CTION	VALVE
L3101VS4-PVC	1	ANY DIGIT
ITEM NO. 10: D	ISCHA	RGE VALVE
L3201VS4-PVC	1	ANY DIGIT
ITEM NO. 11: B	LEED	VALVE
NO BLEED VALVE		
ITEM NO. 12: F	OT V	ALVEIOTO AINIED
	30 i v	ALVE/STRAINER
J60708	1	ALVE/STRAINER ANY DIGIT
J60708 ITEM NO. 13: IN	1	ANY DIGIT
	1	ANY DIGIT
ITEM NO. 13: IN	1 IJECT	ANY DIGIT ION VALVE ANY DIGIT
ITEM NO. 13: IN J61014	1 IJECT	ANY DIGIT ION VALVE ANY DIGIT
J61014 REPLACEMENT	1 IJECT 1 FUSE	ANY DIGIT ION VALVE ANY DIGIT S E+ SERIES AND E SERIES PUMPS
ITEM NO. 13: IN J61014 REPLACEMENT L9707300-000	1 1 FUSE	ANY DIGIT ION VALVE ANY DIGIT S E+ SERIES AND E SERIES PUMPS WITH FUSE HOLDER A+, C, C+ AND E SERIES PUMPS

There is a KOPkit (rebuild kit) available for your pump that includes items 1, 2, 5, 7, 8, 9, 10 and a bleed valve o-ring

The part number for the KOPkit can be found on your pump data label or you can determine the KOPkit part number from your pump model number by using the fourth, seventh, eigth, ninth and tenth positions for the model string **EXAMPLE:**

Model	LPH	6	S	Α	-	٧	٧	S	4	-	Χ	Χ	Χ
KOPkit Number		6				٧	٧	S	4				

= K6VVS4

VVT1 WET END PARTS

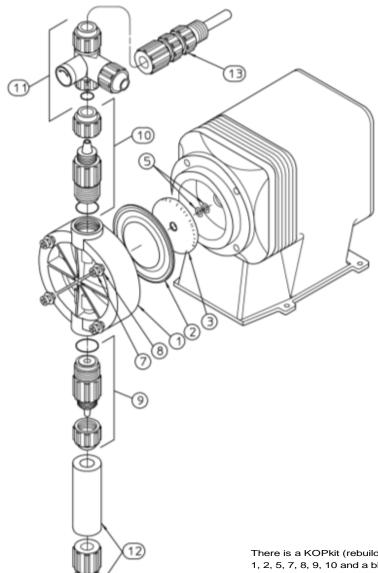
The following part numbers are the pump models with liquid end code VVT1 in the model EXAMPLE: LPD4MA-VVT1-XXX

Use the fourth digit in the model number from your pump to identify the part numbers below

EXAMPLE MODEL:

Position	1	2	3	4	5	6	-	7	8	9	10	-	11	12	13
Model:	L	Р	D	4	М	Α	-	V	V	Т	1	-	Χ	Χ	Χ

For example the pump head (ITEM #1) for this pump would be: Part Number: L0200400-PVC



PART NUMBER	QTY	DIGIT IN POSITION NUMBER
ITEM NO 4 BUI		FOUR OF THE MODEL NUMBER
ITEM NO. 1: PU	_	
L0200900-PVC	1	2
L0200300-PVC	1	3
L0200400-PVC	1	4
ITEM NO. 2: DIA	PHRA	MGM
L0300900-THY	1	2
L0301000-THY	1	3
L0301100-THY	1	4
ITEM NO. 3: DE	FLEC	TION PLATE
L2100200-FPP	1	2
L2100300-FPP	1	3
L2100400-FPP	1	4
ITEM NO. 5: SH	M (0-2	REQUIRED)
L9901200-BRS	0-2	ANY DIGIT
ITEM NO. 7 & 8:	PUMI	P HEAD SCREWS AND WASHERS
KIT (CONTAINS	BOLT	S AND WASHERS)
L3900200-000	1	2. 3 OR 4
		,
ITEM NO. 9: SU		,
ITEM NO. 9: SU		,
	CTION	ANY DIGIT
L3101VT1-PVC	CTION	ANY DIGIT
L3101VT1-PVC ITEM NO. 10: DI	1 SCHA	ANY DIGIT RGE VALVE ANY DIGIT
L3101VT1-PVC ITEM NO. 10: DI L3201VT1-PVC	1 SCHA	ANY DIGIT RGE VALVE ANY DIGIT
L3101VT1-PVC ITEM NO. 10: DI L3201VT1-PVC ITEM NO. 11: BI L3300V01-PVC	1 SCHA 1 EED	ANY DIGIT RGE VALVE ANY DIGIT VALVE
L3101VT1-PVC ITEM NO. 10: DI L3201VT1-PVC ITEM NO. 11: BI L3300V01-PVC	1 SCHA 1 EED	ANY DIGIT RGE VALVE ANY DIGIT VALVE ANY DIGIT
L3101VT1-PVC ITEM NO. 10: DI L3201VT1-PVC ITEM NO. 11: BL L3300V01-PVC ITEM NO. 12: FC	SCHA 1 EED 1 OOT V	ANY DIGIT RGE VALVE ANY DIGIT VALVE ANY DIGIT ALVE/STRAINER ANY DIGIT
L3101VT1-PVC ITEM NO. 10: DI L3201VT1-PVC ITEM NO. 11: BL L3300V01-PVC ITEM NO. 12: FC J60721	SCHA 1 EED 1 OOT V	ANY DIGIT RGE VALVE ANY DIGIT VALVE ANY DIGIT ALVE/STRAINER ANY DIGIT
L3101VT1-PVC ITEM NO. 10: DI L3201VT1-PVC ITEM NO. 11: BL L3300V01-PVC ITEM NO. 12: FC J60721 ITEM NO. 13: IN 41760	SCHA 1 SCHA 1 -EED 1 DOT V 1 JECT	ANY DIGIT RGE VALVE ANY DIGIT VALVE ANY DIGIT ALVE/STRAINER ANY DIGIT ION VALVE ANY DIGIT
L3101VT1-PVC ITEM NO. 10: DI L3201VT1-PVC ITEM NO. 11: BI L3300V01-PVC ITEM NO. 12: FC J60721 ITEM NO. 13: IN	SCHA 1 SCHA 1 -EED 1 DOT V 1 JECT	ANY DIGIT RGE VALVE ANY DIGIT VALVE ANY DIGIT ALVE/STRAINER ANY DIGIT ION VALVE ANY DIGIT
L3101VT1-PVC ITEM NO. 10: DI L3201VT1-PVC ITEM NO. 11: BL L3300V01-PVC ITEM NO. 12: FC J60721 ITEM NO. 13: IN 41760 REPLACEMENT	SCHA 1 SCHA 1 LEED 1 DOT V 1 JECT	ANY DIGIT RGE VALVE ANY DIGIT VALVE ANY DIGIT ALVE/STRAINER ANY DIGIT ION VALVE ANY DIGIT S E+ SERIES AND E SERIES PUMPS
L3101VT1-PVC ITEM NO. 10: DI L3201VT1-PVC ITEM NO. 11: BI L3300V01-PVC ITEM NO. 12: FC J60721 ITEM NO. 13: IN 41760 REPLACEMENT L9707300-000	TION 1 SCHA 1 EED 1 DOT V 1 JECT 1 FUSE	ANY DIGIT RGE VALVE ANY DIGIT VALVE ANY DIGIT ALVE/STRAINER ANY DIGIT ION VALVE ANY DIGIT S E+ SERIES AND E SERIES PUMPS WITH FUSE HOLDER A+, C, C+ AND E SERIES PUMPS

There is a KOPkit (rebuild kit) available for your pump that includes items 1, 2, 5, 7, 8, 9, 10 and a bleed valve o-ring

Model	LPD	4	МА-	\vee \vee \top	1	-	Х	Х	Х	
KOPkit Number		4		\vee \vee \top	1					= K4VVT1

VVT2 WET END PARTS

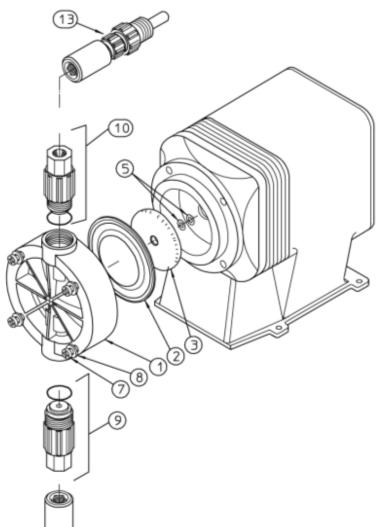
The following part numbers are the pump models with liquid end code VVT2 in the model EXAMPLE: LPB3EA-VVT2-XXX

Use the fourth digit in the model number from your pump to identify the part numbers below

EXAMPLE MODEL:

Position	1	2	3	4	5	6	-	7	8	9	10	-	11	12	13
Model:	L	Р	В	3	Е	Α	-	٧	V	Т	2	-	Х	Χ	Χ

For example the pump head (ITEM #1) for this pump would be: Part Number: L0200300-PVC



PART NUMBER	QTY	DIGIT IN POSITION NUMBER
		FOUR OF THE MODEL NUMBER
ITEM NO. 1: PUI	MP HE	EAD (PVC)
L0200300-PVC	1	3
L0200400-PVC	1	4
ITEM NO. 2: DIA	PHRA	GM
L0301000-THY	1	3
L0301100-THY	1	4
ITEM NO. 3: DEI	FLECT	TION PLATE
L2100300-FPP	1	3
L2100400-FPP	1	4
ITEM NO. 5: SHI	M (0-2	2 REQUIRED)
L9901200-BRS	0-2	ANY DIGIT
ITEM NO. 7 & 8:	PUMI	P HEAD SCREWS AND WASHERS
KIT (CONTAINS	BOLT	S AND WASHERS)
L3900200-000	1	3 OR 4
ITEM NO. 9: SU	CTION	VALVE
L3101VT2-PVC	1	ANY DIGIT
ITEM NO. 10: DI	SCHA	RGE VALVE
L3201VT2-PVC	1	ANY DIGIT
ITEM NO. 11: BL	EED	VALVE
NO BLEED VALVE		
NO BLEED VALVE		
	от у	ALVE/STRAINER
	OOT V	ALVE/STRAINER ANY DIGIT
ITEM NO. 12: FC J60705	1	ANY DIGIT
ITEM NO. 12: FO	1	ANY DIGIT
ITEM NO. 12: FC J60705 ITEM NO. 13: IN	1 JECT 1	ANY DIGIT ON VALVE ANY DIGIT
ITEM NO. 12: FC J60705 ITEM NO. 13: IN J41915 REPLACEMENT	1 JECT 1 FUSE	ANY DIGIT ON VALVE ANY DIGIT
ITEM NO. 12: FC J60705 ITEM NO. 13: IN J41915 REPLACEMENT	1 JECT 1	ANY DIGIT ION VALVE ANY DIGIT S
ITEM NO. 12: FC J60705 ITEM NO. 13: IN J41915 REPLACEMENT L9707300-000	1 JECT	ANY DIGIT ION VALVE ANY DIGIT S E+ SERIES AND E SERIES PUMPS
ITEM NO. 12: FC J60705 ITEM NO. 13: IN J41915 REPLACEMENT L9707300-000	1 JECT 1 FUSE	ANY DIGIT ION VALVE ANY DIGIT S E+ SERIES AND E SERIES PUMPS WITH FUSE HOLDER
ITEM NO. 12: FC J60705 ITEM NO. 13: IN J41915	1 JECT	ANY DIGIT ION VALVE ANY DIGIT S E+ SERIES AND E SERIES PUMPS WITH FUSE HOLDER A+, C, C+ AND E SERIES PUMPS

There is a KOPkit (rebuild kit) available for your pump that includes items 1, 2, 5, 7, 8, 9, 10 and a bleed valve o-ring

Model	L	Р	В	3	Е	Α	-	V	V	Т	2	-	Χ	Χ	Χ	1
KOPkit Number				3				V	V	Т	2					= K

WHC3 WET END PARTS

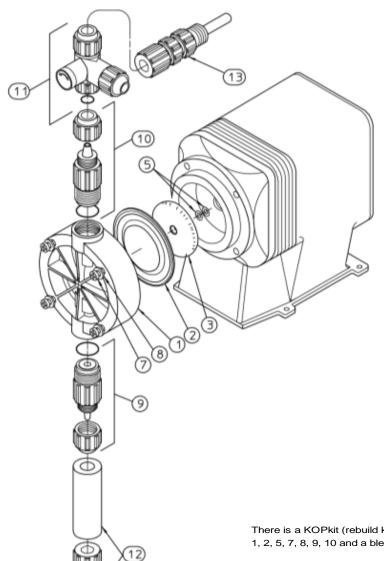
The following part numbers are the pump models with liquid end code WHC3 in the model EXAMPLE: LMH7TA-WHC3-XXX

Use the fourth digit in the model number from your pump to identify the part numbers below

EXAMPLE MODEL:

Position	1	2	3	4	5	6	-	7	8	9	10	-	11	12	13
Model:	L	М	Н	7	Т	Α	-	W	Н	С	3	-	Χ	Χ	Χ

For example the pump head (ITEM #1) for this pump would be: Part Number: L0200700-HPV



PART NUMBER	QTY	DIGIT IN POSITION NUMBER FOUR OF THE MODEL NUMBER
ITEM NO. 1: PUI	MP H	AD (PVC)
L0200400-HPV	1	4
L0200700-HPV	1	7
ITEM NO. 2: DIA	PHRA	GM
L0301100-THY	1	4
L0301400-THY	1	7
ITEM NO. 3: DEF	LEC.	TION PLATE
L2100400-FPP	1	4
L2100700-FPP	1	7
ITEM NO. 5: SHI	M (0-2	REQUIRED)
L9901200-BRS	0-2	ANY DIGIT
		P HEAD SCREWS AND WASHERS 'S AND WASHERS)
L3900200-000	1	4
L3900300-000	1	7
ITEM NO. 9: SU	OTION	VALVE
L3101HC3-PVC	1	ANY DIGIT
ITEM NO. 10: DI	SCHA	RGE VALVE
L3201HC3-PVC	1	ANY DIGIT
ITEM NO. 11: BL	EED	VALVE
L3300H03-PVC	1	ANY DIGIT
ITEM NO. 12: FC	от и	ALVE/STRAINER
J60729	1	ANY DIGIT
ITEM NO. 13: IN	JECT	ON VALVE
J41694	1	ANY DIGIT
REPLACEMENT	FUSE	S
L9707300-000	1	E+ SERIES AND E SERIES PUMPS WITH FUSE HOLDER
L9711200-000	1	A+, C, C+ AND E SERIES PUMPS WITH PC BOARD MOUNTED FUSE
L9704700-000	1	SERIES E-DC PUMPS
L9700700-250	1	SERIES MP PUMP-CIRCUIT BREAKER

There is a KOPkit (rebuild kit) available for your pump that includes items 1, 2, 5, 7, 8, 9, 10 and a bleed valve o-ring

The part number for the KOPkit can be found on your pump data label or you can determine the KOPkit part number from your pump model number by using the fourth, seventh, eigth, ninth and tenth positions for the model string **EXAMPLE:**

 Model
 L M H 7 T A - W H C 3 - X X X

 KOPkit Number
 7 W H C 3

K7WHC3

WHCC WET END PARTS

The following part numbers are the pump models with liquid end code WHCC in the model EXAMPLE: LPH8SA-WHCC-XXX

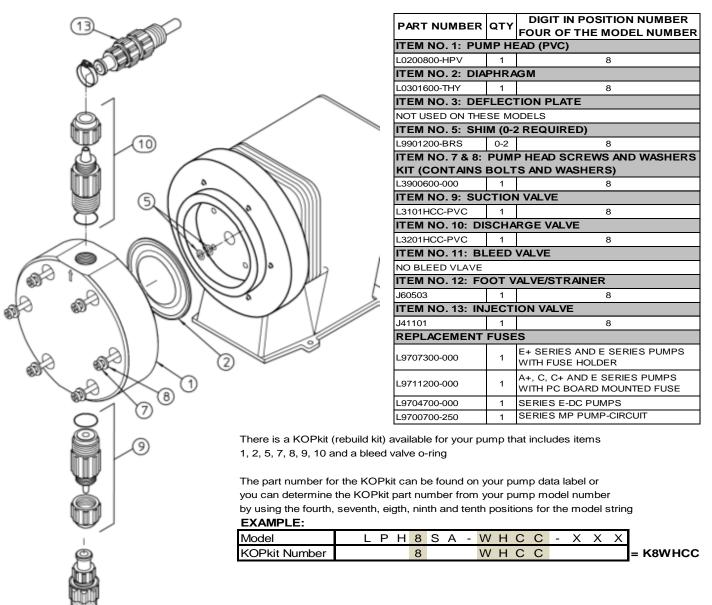
Use the fourth digit in the model number from your pump to identify the part numbers below

EXAMPLE MODEL:

Position	1	2	3	4	5	6	-	7	8	9	10	-	11	12	13
Model:	L	Р	Н	8	S	Α	-	W	Н	С	С	-	Χ	Χ	Χ

For example the pump head (ITEM #1) for this pump would be:

Part Number: L0200800-HPV



WTC1 WET END PARTS

The following part numbers are the pump models with liquid end code WTC1 in the model EXAMPLE: LPK2SA-WTC1-XXX

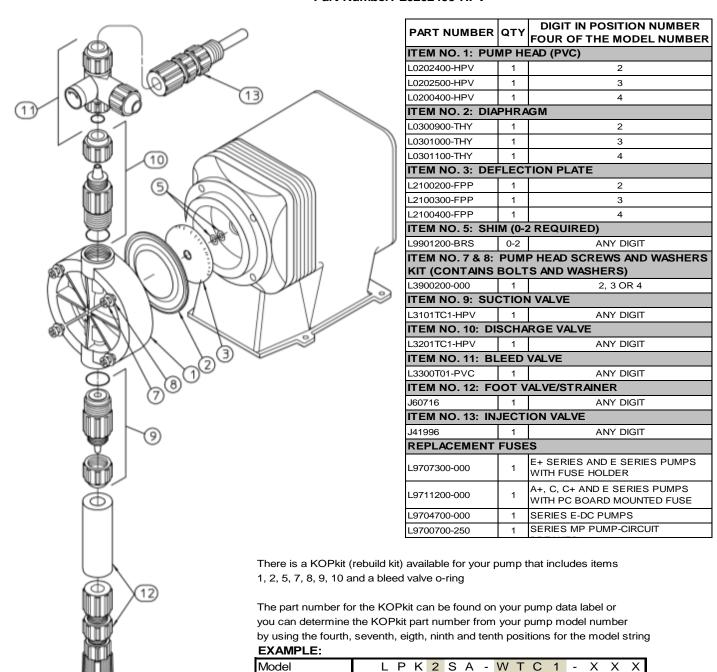
Use the fourth digit in the model number from your pump to identify the part numbers below

EXAMPLE MODEL:

Position	1	2	3	4	5	6	-	7	8	9	10	-	11	12	13
Model:	L	Р	Κ	2	S	Α	-	W	Т	С	1	-	Χ	Χ	Χ

For example the pump head (ITEM #1) for this pump would be: Part Number: L0202400-HPV

= K2WTC1



KOPkit Number

2

WTC2 WET END PARTS

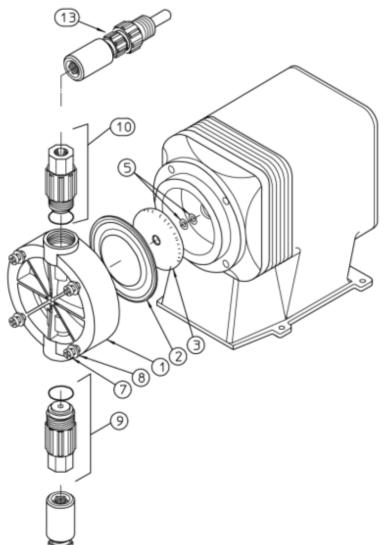
The following part numbers are the pump models with liquid end code WTC2 in the model EXAMPLE: LPH4SA-WTC2-XXX

Use the fourth digit in the model number from your pump to identify the part numbers below

EXAMPLE MODEL:

Position	1	2	3	4	5	6	-	7	8	9	10	-	11	12	13
Model:	L	Р	Н	4	S	Α	-	W	Т	С	2	-	Χ	Χ	Χ

For example the pump head (ITEM #1) for this pump would be: Part Number: L0200400-HPV



PART NUMBER	QTY	DIGIT IN POSITION NUMBER FOUR OF THE MODEL NUMBER
ITEM NO. 1: PUI	MP HE	EAD (PVC)
L0202400-HPV	1	2
L0202500-HPV	1	3
L0200400-HPV	1	4
ITEM NO. 2: DIA	PHRA	GM
L0300900-THY	1	2
L0301000-THY	1	3
L0301100-THY	1	4
ITEM NO. 3: DEI	FLEC	TION PLATE
L2100200-FPP	1	2
L2100300-FPP	1	3
L2100400-FPP	1	4
ITEM NO. 5: SHI	M (0-2	REQUIRED)
L9901200-BRS	0-2	ANY DIGIT
KIT (CONTAINS	BOLT	P HEAD SCREWS AND WASHERS S AND WASHERS)
L3900200-000	1	2, 3 OR 4
ITEM NO. 9: SU	CTION	VALVE
L3101TC2-HPV	1	ANY DIGIT
ITEM NO. 10: DI	SCHA	-
L3201TC2-HPV	1	ANY DIGIT
ITEM NO. 11: BL	.EED	VALVE
NO BLEED VALVE		
ITEM NO 12: FO		
11 EM 140. 12. 1 C	OT V	ALVE/STRAINER
J60700	1	ANY DIGIT
J60700	1	ANY DIGIT
J60700 ITEM NO. 13: IN J41908	1 JECT 1	ANY DIGIT ON VALVE ANY DIGIT
J60700 ITEM NO. 13: IN	1 JECT 1	ANY DIGIT ON VALVE ANY DIGIT
J60700 ITEM NO. 13: IN J41908	1 JECT 1	ANY DIGIT ON VALVE ANY DIGIT
J60700 ITEM NO. 13: IN. J41908 REPLACEMENT	1 JECT 1 FUSE	ANY DIGIT ION VALVE ANY DIGIT S E+ SERIES AND E SERIES PUMPS
J60700 ITEM NO. 13: IN. J41908 REPLACEMENT L9707300-000	1 JECT	ANY DIGIT ION VALVE ANY DIGIT S E+ SERIES AND E SERIES PUMPS WITH FUSE HOLDER A+, C, C+ AND E SERIES PUMPS

There is a KOPkit (rebuild kit) available for your pump that includes items 1, 2, 5, 7, 8, 9, 10 and a bleed valve o-ring

Model	L	Р	Н	4	S	Α	-	W	Т	С	2	-	Χ	Χ	Χ	
KOPkit Number				4				W	Т	С	2					= K4WTC2

WTC3 WET END PARTS

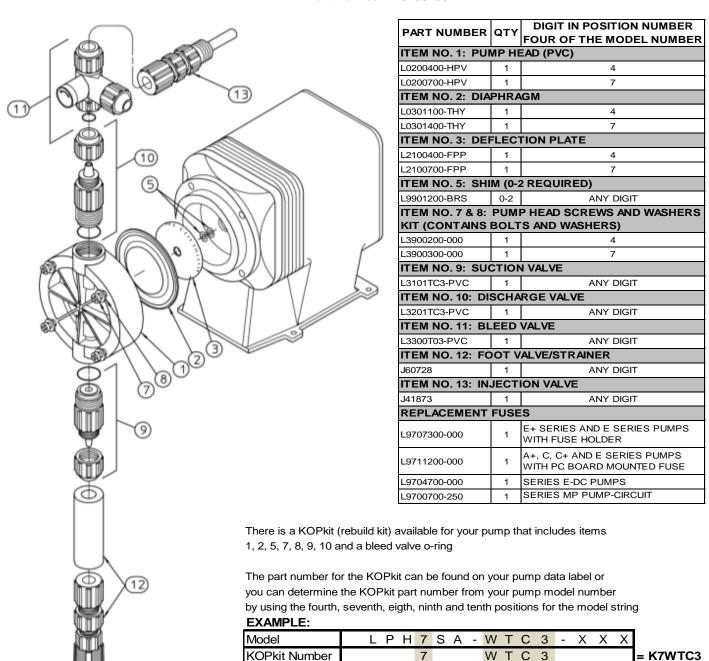
The following part numbers are the pump models with liquid end code WTC3 in the model EXAMPLE: LPH7SA-WTC3-XXX

Use the fourth digit in the model number from your pump to identify the part numbers below

EXAMPLE MODEL:

Position	1	2	3	4	5	6	-	7	8	9	10	-	11	12	13
Model:	L	Р	Н	7	S	Α	-	W	Т	С	3	-	Χ	Χ	Χ

For example the pump head (ITEM #1) for this pump would be: Part Number: L0200700-HPV



WTC4 WET END PARTS

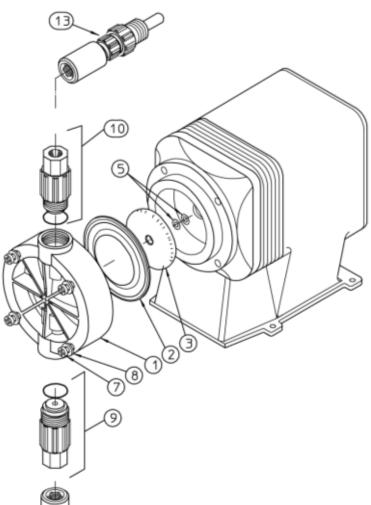
The following part numbers are the pump models with liquid end code WTC4 in the model EXAMPLE: LPH7SA-WTC4-XXX

Use the fourth digit in the model number from your pump to identify the part numbers below

EXAMPLE MODEL:

Position	1	2	3	4	5	6	-	7	8	9	10	-	11	12	13
Model:	L	Р	I	7	ഗ	Α	-	W	Т	С	4	-	Χ	Χ	Χ

For example the pump head (ITEM #1) for this pump would be: Part Number: L0200700-HPV



PART NUMBER	QTY	DIGIT IN POSITION NUMBER FOUR OF THE MODEL NUMBER
ITEM NO. 1: PUI	MP H	
L0200400-HPV	1	4
L0200700-HPV	1	7
ITEM NO. 2: DIA	PHRA	AGM
L0301100-THY	1	4
L0301400-THY	1	7
ITEM NO. 3: DEF	LEC	TION PLATE
L2100400-FPP	1	4
L2100700-FPP	1	7
ITEM NO. 5: SHI	M (0-2	REQUIRED)
L9901200-BRS	0-2	ANY DIGIT
ITEM NO. 7 & 8:	PUM	P HEAD SCREWS AND WASHERS
KIT (CONTAINS	BOLT	S AND WASHERS)
L3900200-000	1	4
L3900300-000	1	7
ITEM NO. 9: SU	CTION	N VALVE
L3101TC4-PVC	1	ANY DIGIT
ITEM NO. 10: DI	SCHA	RGE VALVE
L3201TC4-PVC	1	ANY DIGIT
ITEM NO. 11: BL	EED	VALVE
NO BLEED VALVE		
ITEM NO. 12: FC	OT V	ALVE/STRAINER
J60700	1	ANY DIGIT
ITEM NO. 13: IN	JECT	ION VALVE
J41908	1	ANY DIGIT
REPLACEMENT	FUSE	S
L9707300-000	1	E+ SERIES AND E SERIES PUMPS WITH FUSE HOLDER
L9711200-000	1	A+, C, C+ AND E SERIES PUMPS WITH PC BOARD MOUNTED FUSE
L9704700-000	1	SERIES E-DC PUMPS
L9700700-250	1	SERIES MP PUMP-CIRCUIT

There is a KOPkit (rebuild kit) available for your pump that includes items 1, 2, 5, 7, 8, 9, 10 and a bleed valve o-ring

Model	L	Р	Н	7	S	Α	-	W	Т	С	4	-	Χ	Χ	Χ	
KOPkit Number				7				W	Т	С	4					= K7WTC

WTC8 WET END PARTS

The following part numbers are the pump models with liquid end code WTC8 in the model EXAMPLE: LPH7SA-WTC8-XXX

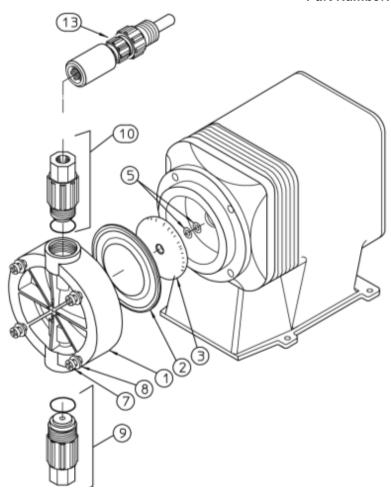
Use the fourth digit in the model number from your pump to identify the part numbers below

EXAMPLE MODEL:

Position	1	2	3	4	5	6	-	7	8	9	10	-	11	12	13
Model:	L	Р	Н	7	S	Α	-	W	Т	S	8	-	Χ	Χ	Χ

For example the pump head (ITEM #1) for this pump would be: Part Number: L0200700-HPV

DIGIT IN POSITION NUMBER



PART NUMBER	QTY	FOUR OF THE MODEL NUMBER
ITEM NO. 1: PUN	/IP HE	AD (FPP)
L0200700-HPV	1	7
L0200800-HPV	1	8
ITEM NO. 2: DIA	PHRA	GM
L0301400-THY	1	7
L0301600-THY	1	8
ITEM NO. 3: DEF	LECT	ION PLATE
L2100700-FPP	1	7
NOT USED		8
ITEM NO. 5: SHII	M (0-2	2 REQUIRED)
L9901200-BRS	0-2	ANY DIGIT
ITEM NO. 7 & 8:	PUMI	P HEAD SCREWS AND
WASHERS KIT (CONT	AINS BOLTS AND WASHERS)
L3900300-000	1	7
L3900600-000	1	8
ITEM NO. 9: SUC	CTION	VALVE
L3101TS8-PVC	1	ANY DIGIT
ITEM NO. 10: DIS	SCHA	RGE VALVE
L3201TS8-PVC	1	ANY DIGIT
ITEM NO. 11: BL	EED \	/ALVE
NO BLEED VALVE		
ITEM NO. 12: FO	OT V	ALVE/STRAINER
NO FOOT VALVE		
ITEM NO. 13: IN.	JECTI	ON VALVE
J41892	1	ANY DIGIT
REPLACEMENT	FUSE:	8
L9707300-000	1	E+ SERIES AND E SERIES PUMPS
L9707300-000	'	WITH FUSE HOLDER
L9711200-000	1	A+, C, C+ AND E SERIES PUMPS
L37 11200-000	<u>'</u>	WITH PC BOARD MOUNTED FUSE
L9704700-000	1	SERIES E-DC PUMPS
L9700700-250	1	SERIES MP PUMP-CIRCUIT BREAKER

There is a KOPkit (rebuild kit) available for your pump that includes items 1, 2, 5, 7, 8, 9, 10 and a bleed valve o-ring

The part number for the KOPkit can be found on your pump data label or you can determine the KOPkit part number from your pump model number by using the fourth, seventh, eigth, ninth and tenth positions for the model string

Model	L	Р	Н	7	S	Α	-	W	Τ	S	8	-	Χ	Χ	Χ
KOPkit Number				7				W	Τ	S	8				

WTCA WET END PARTS

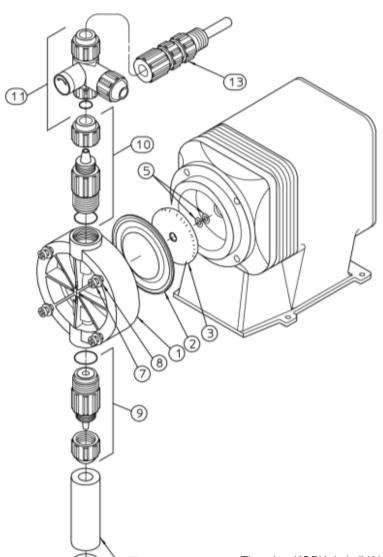
The following part numbers are the pump models with liquid end code WTCA in the model EXAMPLE: LPB2SA-WTCA-XXX

Use the fourth digit in the model number from your pump to identify the part numbers below

EXAMPLE MODEL:

Position	1	2	3	4	5	6	-	7	8	9	10	-	11	12	13
Model:	L	Р	В	2	S	Α	-	W	Т	С	Α	-	Х	Χ	Χ

For example the pump head (ITEM #1) for this pump would be: Part Number: L0202400-HPV



PART NUMBER	QTY	DIGIT IN POSITION NUMBER FOUR OF THE MODEL NUMBER
ITEM NO. 1: PUI	MP HE	
L0202400-HPV	1	2
L0202500-HPV	1	3
L0200400-HPV	1	4
ITEM NO. 2: DIA	PHRA	GM
L0300900-THY	1	2
L0301000-THY	1	3
L0301100-THY	1	4
ITEM NO. 3: DEI	FLECT	TION PLATE
L2100200-FPP	1	2
L2100300-FPP	1	3
L2100400-FPP	1	4
ITEM NO. 5: SHI	M (0-2	REQUIRED)
L9901200-BRS	0-2	ANY DIGIT
ITEM NO. 7 & 8:	PUMI	P HEAD SCREWS AND WASHERS
KIT (CONTAINS	BOLT	S AND WASHERS)
L3900200-000	1	2, 3 OR 4
ITEM NO. 9: SU		,
		,
ITEM NO. 9: SU	CTION	N VALVE ANY DIGIT
ITEM NO. 9: SUC L3101TCA-HPV	CTION	N VALVE ANY DIGIT
ITEM NO. 9: SUC L3101TCA-HPV ITEM NO. 10: DI	1 SCHA	ANY DIGIT ANY DIGIT ANY DIGIT
ITEM NO. 9: SUC L3101TCA-HPV ITEM NO. 10: DI L3201TCA-HPV	1 SCHA	ANY DIGIT ANY DIGIT ANY DIGIT
ITEM NO. 9: SU(L3101TCA-HPV ITEM NO. 10: DI L3201TCA-HPV ITEM NO. 11: BL L3300T03-PVC	1 SCHA 1 EED	ANY DIGIT RGE VALVE ANY DIGIT ANY DIGIT VALVE
ITEM NO. 9: SU(L3101TCA-HPV ITEM NO. 10: DI L3201TCA-HPV ITEM NO. 11: BL L3300T03-PVC	1 SCHA 1 EED	ANY DIGIT RGE VALVE ANY DIGIT ANY DIGIT VALVE ANY DIGIT
ITEM NO. 9: SU(L3101TCA-HPV ITEM NO. 10: DI L3201TCA-HPV ITEM NO. 11: BL L3300T03-PVC ITEM NO. 12: FC	1 SCHA 1 EED 1 OOT W	ANY DIGIT RGE VALVE ANY DIGIT VALVE ANY DIGIT ALVE/STRAINER ANY DIGIT
ITEM NO. 9: SUC L3101TCA-HPV ITEM NO. 10: DI L3201TCA-HPV ITEM NO. 11: BL L3300T03-PVC ITEM NO. 12: FO J60728	1 SCHA 1 EED 1 OOT W	ANY DIGIT RGE VALVE ANY DIGIT VALVE ANY DIGIT ALVE/STRAINER ANY DIGIT
ITEM NO. 9: SUC L3101TCA-HPV ITEM NO. 10: DI L3201TCA-HPV ITEM NO. 11: BL L3300T03-PVC ITEM NO. 12: FC J60728 ITEM NO. 13: IN	1 SCHA 1 -EED 1 DOT V 1 JECT	ANY DIGIT RGE VALVE ANY DIGIT VALVE ANY DIGIT ALVE/STRAINER ANY DIGIT ON VALVE ANY DIGIT
ITEM NO. 9: SU(L3101TCA-HPV ITEM NO. 10: DI L3201TCA-HPV ITEM NO. 11: BL L3300T03-PVC ITEM NO. 12: FC J60728 ITEM NO. 13: IN J41873	1 SCHA 1 -EED 1 DOT V 1 JECT	ANY DIGIT RGE VALVE ANY DIGIT VALVE ANY DIGIT ALVE/STRAINER ANY DIGIT ON VALVE ANY DIGIT
ITEM NO. 9: SU(L3101TCA-HPV ITEM NO. 10: DI L3201TCA-HPV ITEM NO. 11: BL L3300T03-PVC ITEM NO. 12: FC J60728 ITEM NO. 13: IN J41873 REPLACEMENT	SCHA 1 SCHA 1 LEED 1 DOT W 1 JECT	ANY DIGIT RGE VALVE ANY DIGIT VALVE ANY DIGIT ALVE/STRAINER ANY DIGIT ON VALVE ANY DIGIT S E+ SERIES AND E SERIES PUMPS
ITEM NO. 9: SU(L3101TCA-HPV ITEM NO. 10: DI L3201TCA-HPV ITEM NO. 11: BL L3300T03-PVC ITEM NO. 12: FO J60728 ITEM NO. 13: IN J41873 REPLACEMENT L9707300-000	1 SCHA 1 EED 1 OOT V 1 JECT	ANY DIGIT RGE VALVE ANY DIGIT VALVE ANY DIGIT ALVE/STRAINER ANY DIGIT ON VALVE ANY DIGIT S E+ SERIES AND E SERIES PUMPS WITH FUSE HOLDER A+, C, C+ AND E SERIES PUMPS

There is a KOPkit (rebuild kit) available for your pump that includes items 1, 2, 5, 7, 8, 9, 10 and a bleed valve o-ring

Model	L	Р	В	2	S	Α	-	W	Т	С	Α	-	Χ	Χ	Χ	
KOPkit Number				2				W	Т	С	Α					= K2WTCA

WTCB WET END PARTS

The following part numbers are the pump models with liquid end code WTCB in the model EXAMPLE: LPH8SA-WTCB-XXX

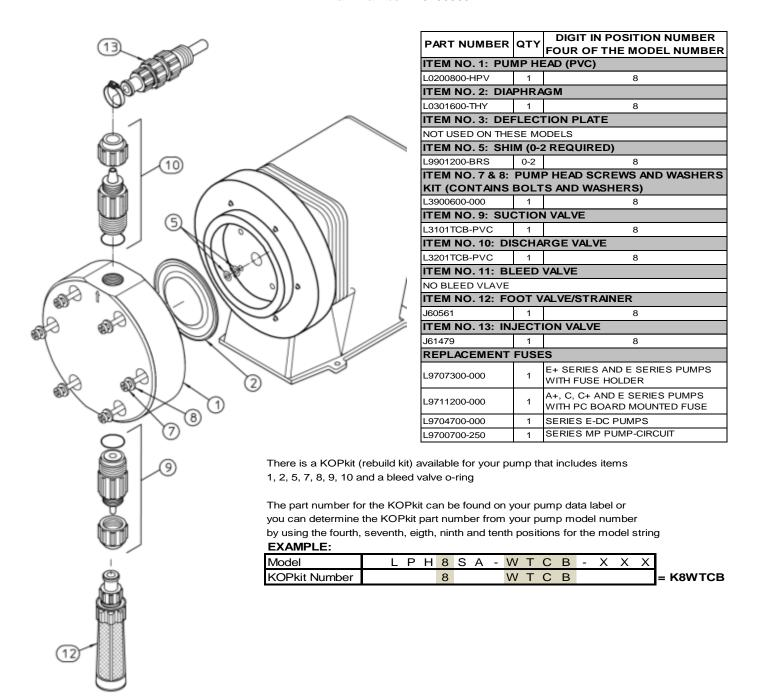
Use the fourth digit in the model number from your pump to identify the part numbers below

EXAMPLE MODEL:

Position	1	2	3	4	5	6	-	7	8	9	10	-	11	12	13
Model:	L	Р	Н	8	S	Α	-	W	Т	С	В	-	Χ	Χ	Χ

For example the pump head (ITEM #1) for this pump would be:

Part Number: L0200800-HPV



WTCC WET END PARTS

The following part numbers are the pump models with liquid end code WTCC in the model EXAMPLE: LPH8MA-WTCC-XXX

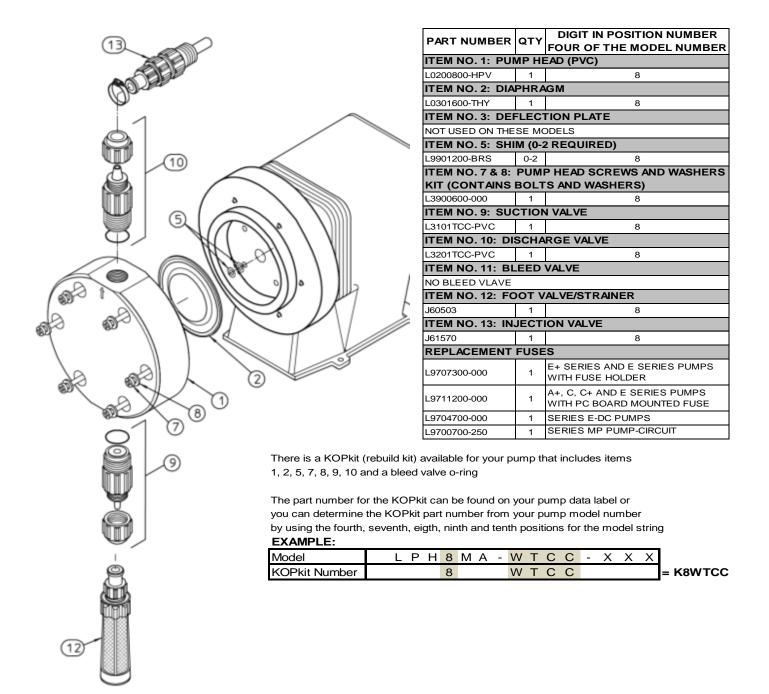
Use the fourth digit in the model number from your pump to identify the part numbers below

EXAMPLE MODEL:

Position	1	2	3	4	5	6	-	7	8	9	10	-	11	12	13
Model:	L	Р	Н	8	М	Α	-	W	Т	С	С	-	Χ	Χ	Χ

For example the pump head (ITEM #1) for this pump would be:

Part Number: L0200800-HPV



WTCH WET END PARTS

The following part numbers are the pump models with liquid end code WTCH in the model EXAMPLE: LMH7TA-WTCH-XXX

Use the fourth digit in the model number from your pump to identify the part numbers below

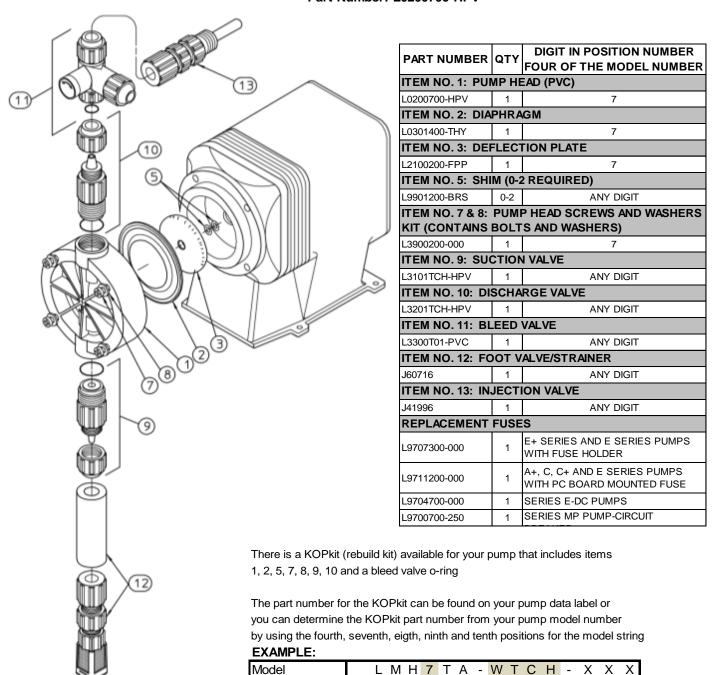
EXAMPLE MODEL:

Position	1	2	3	4	5	6	-	7	8	9	10	-	11	12	13
Model:	L	М	Н	7	Т	Α	-	W	Τ	С	Н	-	Χ	Χ	Χ

For example the pump head (ITEM #1) for this pump would be: Part Number: L0200700-HPV

W T C

= K7WTCH



KOPkit Number

WTCJ WET END PARTS

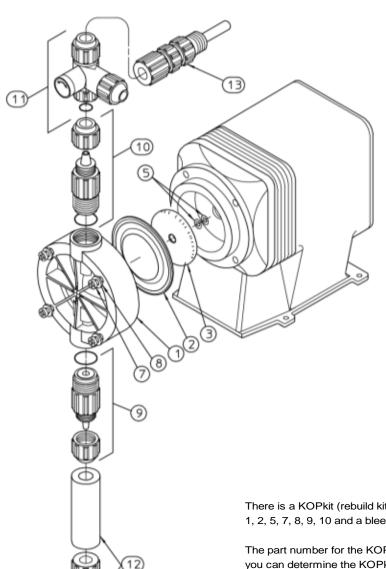
The following part numbers are the pump models with liquid end code WTCJ in the model EXAMPLE: LBC2SA-WTCJ-XXX

Use the fourth digit in the model number from your pump to identify the part numbers below

EXAMPLE MODEL:

Position	1	2	3	4	5	6	-	7	8	9	10	-	11	12	13
Model:	L	В	С	2	S	Α	-	W	Т	С	J	-	Х	Χ	Χ

For example the pump head (ITEM #1) for this pump would be: Part Number: L0202400-HPV



PART NUMBER	QTY	DIGIT IN POSITION NUMBER FOUR OF THE MODEL NUMBER
ITEM NO. 1: PU	мр н	EAD (PVD)
L0202400-HPV	1	2
L0202500-HPV	1	3
ITEM NO. 2: DIA	PHRA	AGM
L0300900-THY	1	2
L0301000-THY	1	3
ITEM NO. 3: DE	FLEC	TION PLATE
L2100200-FPP	1	2
L2100300-FPP	1	3
ITEM NO. 5: SH	M (0-2	2 REQUIRED)
L9901200-BRS	0-2	ANY DIGIT
ITEM NO. 7 & 8:	PUM	P HEAD SCREWS AND WASHERS
KIT (CONTAINS	BOLT	S AND WASHERS)
L3900200-000	1	2 OR 3
ITEM NO. 9: SU	CTION	N VALVE
L3101TCJ-HPV	1	ANY DIGIT
ITEM NO. 10: DI	SCHA	RGE VALVE
L3201TCJ-HPV	1	ANY DIGIT
ITEM NO. 11: BI	EED	VALVE
L3300T01-PVC	1	ANY DIGIT
ITEM NO. 12: FO	OT V	ALVE/STRAINER
J60716	1	ANY DIGIT
ITEM NO. 13: IN	JECT	ION VALVE
J41996	1	ANY DIGIT
REPLACEMENT	FUSE	S
L9707300-000	1	E+ SERIES AND E SERIES PUMPS WITH FUSE HOLDER
L9711200-000	1	A+, C, C+ AND E SERIES PUMPS WITH PC BOARD MOUNTED FUSE
L9704700-000	1	SERIES E-DC PUMPS
L9700700-250	1	SERIES MP PUMP-CIRCUIT

There is a KOPkit (rebuild kit) available for your pump that includes items 1, 2, 5, 7, 8, 9, 10 and a bleed valve o-ring $\,$

Model	L	В	С	2	S	Α	-	W	Т	С	J	-	Χ	Χ	Χ	
KOPkit Number				2				W	Т	С	J					= K2WTCJ

WTH1 WET END PARTS

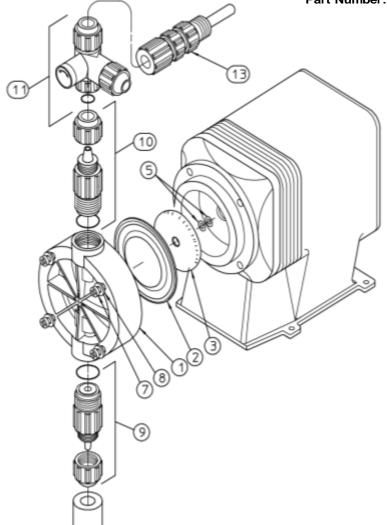
The following part numbers are the pump models with liquid end code WTH1 in the model EXAMPLE: LPB2MA-WTH1-XXX

Use the fourth digit in the model number from your pump to identify the part numbers below

EXAMPLE MODEL:

Position	1	2	3	4	5	6	-	7	8	9	10	-	11	12	13
Model:	L	Р	В	2	М	Α	-	W	Т	Н	1	-	Χ	Χ	Χ

For example the pump head (ITEM #1) for this pump would be: Part Number: L0202400-HPV



PART NUMBER	QTY	DIGIT IN POSITION NUMBER FOUR OF THE MODEL NUMBER
ITEM NO. 1: PUI	MP HE	I.
L0202400-HPV	1	2
L0202500-HPV	1	3
L0200400-HPV	1	4
ITEM NO. 2: DIA	PHRA	GM
L0300900-THY	1	2
L0301000-THY	1	3
L0301100-THY	1	4
ITEM NO. 3: DEF	LEC	TION PLATE
L2100200-FPP	1	2
L2100300-FPP	1	3
L2100400-FPP	1	4
ITEM NO. 5: SHI	M (0-2	REQUIRED)
L9901200-BRS	0-2	ANY DIGIT
		P HEAD SCREWS AND WASHERS 'S AND WASHERS)
•		,
L3900200-000	1	2, 3 OR 4
L3900200-000 ITEM NO. 9: SU	1 CTION	2, 3 OR 4 I VALVE
L3900200-000 ITEM NO. 9: SUO L3101TH1-HPV	1 CTION 1	2, 3 OR 4 I VALVE ANY DIGIT
L3900200-000 ITEM NO. 9: SUO L3101TH1-HPV ITEM NO. 10: DI	1 CTION 1 SCHA	2, 3 OR 4 N VALVE ANY DIGIT RGE VALVE
L3900200-000 ITEM NO. 9: SU(L3101TH1-HPV ITEM NO. 10: DIS L3201TH1-HPV	1 1 SCHA	2, 3 OR 4 N VALVE ANY DIGIT RGE VALVE ANY DIGIT
L3900200-000 ITEM NO. 9: SU(L3101TH1-HPV ITEM NO. 10: DI L3201TH1-HPV ITEM NO. 11: BL	1 CTION 1 SCHA 1 LEED	2, 3 OR 4 N VALVE ANY DIGIT RGE VALVE ANY DIGIT VALVE
L3900200-000 ITEM NO. 9: SU(L3101TH1-HPV ITEM NO. 10: DI: L3201TH1-HPV ITEM NO. 11: BL L3300T01-PVC	1 1 SCHA 1 EED	2, 3 OR 4 N VALVE ANY DIGIT RGE VALVE ANY DIGIT VALVE ANY DIGIT
L3900200-000 ITEM NO. 9: SU(L3101TH1-HPV ITEM NO. 10: DI L3201TH1-HPV ITEM NO. 11: BL L3300T01-PVC ITEM NO. 12: FC	1 SCHA 1 EED 1	2, 3 OR 4 N VALVE ANY DIGIT RGE VALVE ANY DIGIT VALVE ANY DIGIT ALVE/STRAINER
L3900200-000 ITEM NO. 9: SU(L3101TH1-HPV ITEM NO. 10: DI L3201TH1-HPV ITEM NO. 11: BL L3300T01-PVC ITEM NO. 12: FC J60725	1 SCHA 1 EED 1 OOT V	2, 3 OR 4 N VALVE ANY DIGIT RGE VALVE ANY DIGIT VALVE ANY DIGIT ALVE/STRAINER ANY DIGIT
L3900200-000 ITEM NO. 9: SUC L3101TH1-HPV ITEM NO. 10: DIS L3201TH1-HPV ITEM NO. 11: BL L3300T01-PVC ITEM NO. 12: FC J60725 ITEM NO. 13: IN.	1 SCHA 1 EED 1 OOT V 1 JECT	2, 3 OR 4 N VALVE ANY DIGIT RGE VALVE ANY DIGIT VALVE ANY DIGIT ALVE/STRAINER ANY DIGIT ON VALVE
L3900200-000 ITEM NO. 9: SU(L3101TH1-HPV ITEM NO. 10: DIS L3201TH1-HPV ITEM NO. 11: BL L3300T01-PVC ITEM NO. 12: FC J60725 ITEM NO. 13: IN. J41900	1 SCHA 1 EED 1 DOT V 1 JECT	2, 3 OR 4 N VALVE ANY DIGIT RGE VALVE ANY DIGIT VALVE ANY DIGIT ALVE/STRAINER ANY DIGIT ON VALVE ANY DIGIT
L3900200-000 ITEM NO. 9: SUC L3101TH1-HPV ITEM NO. 10: DIS L3201TH1-HPV ITEM NO. 11: BL L3300T01-PVC ITEM NO. 12: FC J60725 ITEM NO. 13: IN.	1 SCHA 1 EED 1 DOT V 1 JECT	2, 3 OR 4 N VALVE ANY DIGIT RGE VALVE ANY DIGIT VALVE ANY DIGIT ALVE/STRAINER ANY DIGIT ON VALVE ANY DIGIT S
L3900200-000 ITEM NO. 9: SU(L3101TH1-HPV ITEM NO. 10: DIS L3201TH1-HPV ITEM NO. 11: BL L3300T01-PVC ITEM NO. 12: FC J60725 ITEM NO. 13: IN. J41900	1 SCHA 1 EED 1 DOT V 1 JECT	2, 3 OR 4 N VALVE ANY DIGIT RGE VALVE ANY DIGIT VALVE ANY DIGIT ALVE/STRAINER ANY DIGIT ON VALVE ANY DIGIT
L3900200-000 ITEM NO. 9: SU(L3101TH1-HPV ITEM NO. 10: DIS L3201TH1-HPV ITEM NO. 11: BL L3300T01-PVC ITEM NO. 12: FC J60725 ITEM NO. 13: IN J41900 REPLACEMENT	1 SCHA 1 EED 1 OOT V 1 FUSE	2, 3 OR 4 N VALVE ANY DIGIT RGE VALVE ANY DIGIT VALVE ANY DIGIT ALVE/STRAINER ANY DIGIT ION VALVE ANY DIGIT S E+ SERIES AND E SERIES PUMPS
L3900200-000 ITEM NO. 9: SU(L3101TH1-HPV ITEM NO. 10: DIS L3201TH1-HPV ITEM NO. 11: BL L3300T01-PVC ITEM NO. 12: FC J60725 ITEM NO. 13: IN. J41900 REPLACEMENT L9707300-000	1 SCHA 1 EED 1 OOT V 1 FUSE	2, 3 OR 4 N VALVE ANY DIGIT RGE VALVE ANY DIGIT VALVE ANY DIGIT ALVE/STRAINER ANY DIGIT ON VALVE ANY DIGIT S E+ SERIES AND E SERIES PUMPS WITH FUSE HOLDER A+, C, C+ AND E SERIES PUMPS

There is a KOPkit (rebuild kit) available for your pump that includes items 1, 2, 5, 7, 8, 9, 10 and a bleed valve o-ring

Model	LI	ΡВ	2	МА	-	W	Т	Н	1	-	Χ	Χ	Χ	
KOPkit Number			2			W	Т	Н	1					= K2WTH1

WTS7 WET END PARTS

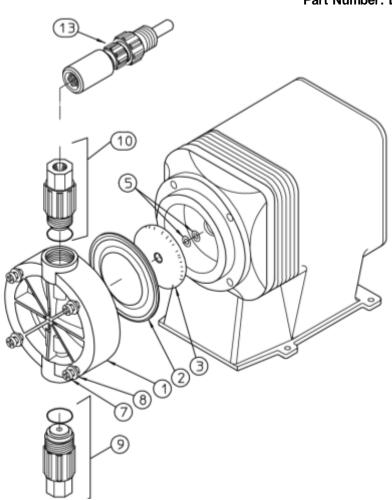
The following part numbers are the pump models with liquid end code WTS7 in the model EXAMPLE: LPH7SA-WTS7-XXX

Use the fourth digit in the model number from your pump to identify the part numbers below

EXAMPLE MODEL:

Position	1 2	3 4	5 6	- 7	8	9	10	-	11	12	13
Model:	LΡ	H 7	S A	- W	Т	S	7	-	Χ	Χ	Χ

For example the pump head (ITEM #1) for this pump would be: Part Number: L0200700-HPV



PART NUMBER	QTY	DIGIT IN POSITION NUMBER FOUR OF THE MODEL NUMBER							
ITEM NO. 1: PUI	MP H	EAD (FPP)							
L0200700-FPP	1	7							
L0200800-FPP	1	8							
ITEM NO. 2: DIA	PHRA	AGM							
L0301400-THY	1	7							
L0301600-THY	1	8							
ITEM NO. 3: DEI	FLEC	TION PLATE							
L2100700-FPP	1	7							
NOT USED		8							
ITEM NO. 5: SHI	M (0-2	REQUIRED)							
L9901200-BRS	0-2	ANY DIGIT							
ITEM NO. 7 & 8:	PUM	P HEAD SCREWS AND WASHERS							
KIT (CONTAINS	BOLT	S AND WASHERS)							
L3900300-000	1	7							
L3900600-000	1	8							
ITEM NO. 9: SU	CTION	N VALVE							
L3101TS7-FPP	1	ANY DIGIT							
ITEM NO. 10: DI	SCHA	RGE VALVE							
L3201TS8-FPP	1	ANY DIGIT							
ITEM NO. 11: BL	EED	VALVE							
NO BLEED VALVE									
ITEM NO. 12: FO	OT V	ALVE/STRAINER							
NO FOOT VALVE									
ITEM NO. 13: IN	JECT	ION VALVE							
J41920	1	ANY DIGIT							
REPLACEMENT	FUSE	S							
L9707300-000	1	E+ SERIES AND E SERIES PUMPS WITH FUSE HOLDER							
L9711200-000	1	A+, C, C+ AND E SERIES PUMPS WITH PC BOARD MOUNTED FUSE							
L9704700-000	1	SERIES E-DC PUMPS							
L9700700-250	1	SERIES MP PUMP-CIRCUIT							

There is a KOPkit (rebuild kit) available for your pump that includes items 1, 2, 5, 7, 8, 9, 10 and a bleed valve o-ring

The part number for the KOPkit can be found on your pump data label or you can determine the KOPkit part number from your pump model number by using the fourth, seventh, eigth, ninth and tenth positions for the model string

Model	L	Р	Н	7	S	Α	-	W	Т	S	7	-	Χ	Χ	Χ	
KOPkit Number				7				W	Т	S	7					= K7\

WTS8 WET END PARTS

The following part numbers are the pump models with liquid end code WTS8 in the model EXAMPLE: LPH7SA-WTS8-XXX

Use the fourth digit in the model number from your pump to identify the part numbers below

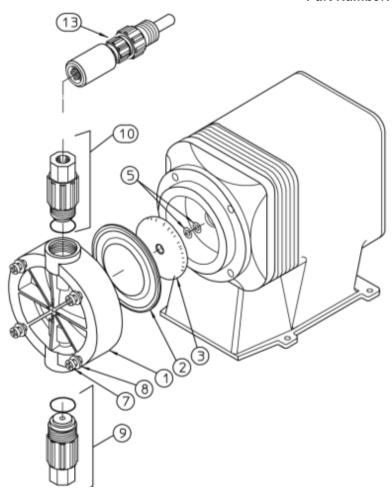
EXAMPLE MODEL:

Position	1	2	3	4	5	6	-	7	8	9	10	-	11	12	13
Model:	L	Р	Н	7	S	Α	-	W	Т	S	8	-	Χ	Χ	Χ

For example the pump head (ITEM #1) for this pump would be: Part Number: L0200700-HPV

PART NUMBER OTY

DIGIT IN POSITION NUMBER



PART NUMBER	QIY	FOUR OF THE MODEL NUMBER
ITEM NO. 1: PUN	/IP HE	AD (FPP)
L0200700-HPV	1	7
L0200800-HPV	1	8
ITEM NO. 2: DIA	PHRA	GM
L0301400-THY	1	7
L0301600-THY	1	8
ITEM NO. 3: DEF	LECT	ION PLATE
L2100700-FPP	1	7
NOT USED		8
ITEM NO. 5: SHII	M (0-2	2 REQUIRED)
L9901200-BRS	0-2	ANY DIGIT
ITEM NO. 7 & 8:	PUMI	P HEAD SCREWS AND
WASHERS KIT (CONT	AINS BOLTS AND WASHERS)
L3900300-000	1	7
L3900600-000	1	8
ITEM NO. 9: SUC	TION	VALVE
L3101TS8-PVC	1	ANY DIGIT
ITEM NO. 10: DIS	SCHA	RGE VALVE
L3201TS8-PVC	1	ANY DIGIT
ITEM NO. 11: BL	EED \	/ALVE
NO BLEED VALVE		
ITEM NO. 12: FO	OT V	ALVE/STRAINER
NO FOOT VALVE		
ITEM NO. 13: IN.	JECTI	ON VALVE
J41892	1	ANY DIGIT
REPLACEMENT	FUSE:	5
L9707300-000	1	E+ SERIES AND E SERIES PUMPS
L9707300-000		WITH FUSE HOLDER
L9711200-000	1	A+, C, C+ AND E SERIES PUMPS
L3/ 11200-000	_ '	WITH PC BOARD MOUNTED FUSE
L9704700-000	1	SERIES E-DC PUMPS
L9700700-250	1	SERIES MP PUMP-CIRCUIT BREAKER

There is a KOPkit (rebuild kit) available for your pump that includes items 1, 2, 5, 7, 8, 9, 10 and a bleed valve o-ring

The part number for the KOPkit can be found on your pump data label or you can determine the KOPkit part number from your pump model number by using the fourth, seventh, eigth, ninth and tenth positions for the model string

Model	L	Р	Н	7	S	Α	-	W	Τ	S	8	-	Χ	Χ	Χ
KOPkit Number				7				W	Τ	S	8				

WTSA WET END PARTS

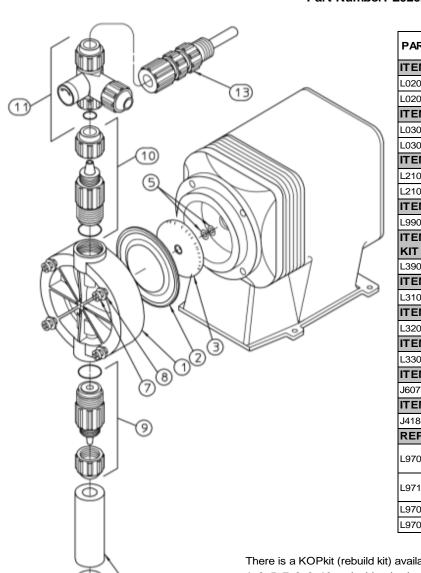
The following part numbers are the pump models with liquid end code WTSA in the model EXAMPLE: LE12SA-WTSA-XXX

Use the fourth digit in the model number from your pump to identify the part numbers below

EXAMPLE MODEL:

Position	1	2	3	4	5	6	-	7	8	9	10	-	11	12	13
Model:	L	Е	1	2	S	Α	-	W	Т	S	Α	-	Χ	Χ	Χ

For example the pump head (ITEM #1) for this pump would be: Part Number: L0202400-HPV



PART NUMBER	QTY	DIGIT IN POSITION NUMBER FOUR OF THE MODEL NUMBER
ITEM NO. 1: PUI	MP HE	EAD (PVC)
L0202400-HPV	1	2
L0200400-HPV	1	4
ITEM NO. 2: DIA	PHRA	GM
L0300900-THY	1	2
L0301100-THY	1	4
ITEM NO. 3: DEI	FLEC	TION PLATE
L2100200-FPP	1	2
L2100400-FPP	1	4
ITEM NO. 5: SHI	M (0-2	2 REQUIRED)
L9901200-BRS	0-2	ANY DIGIT
		P HEAD SCREWS AND WASHERS 'S AND WASHERS)
L3900200-000	1	2 OR 4
ITEM NO. 9: SU	CTION	N VALVE
L3101TSA-HPV	1	ANY DIGIT
ITEM NO. 10: DI	SCHA	RGE VALVE
L3201TSA-HPV	1	ANY DIGIT
ITEM NO. 11: BL	EED	VALVE
L3300T03-PVC	1	ANY DIGIT
ITEM NO. 12: FC	OT V	ALVE/STRAINER
J60734	1	ANY DIGIT
J60734 ITEM NO. 13: IN		= . =
		= . =
ITEM NO. 13: IN	JECT	ON VALVE ANY DIGIT
ITEM NO. 13: IN J41881	JECT	ON VALVE ANY DIGIT
J41881 REPLACEMENT	JECT 1 FUSE	ANY DIGIT S E+ SERIES AND E SERIES PUMPS
ITEM NO. 13: IN. J41881 REPLACEMENT L9707300-000	JECT	ANY DIGIT S E+ SERIES AND E SERIES PUMPS WITH FUSE HOLDER A+, C, C+ AND E SERIES PUMPS

There is a KOPkit (rebuild kit) available for your pump that includes items 1, 2, 5, 7, 8, 9, 10 and a bleed valve o-ring

The part number for the KOPkit can be found on your pump data label or you can determine the KOPkit part number from your pump model number by using the fourth, seventh, eigth, ninth and tenth positions for the model string

					_
Model	L E 1	2 S A -	W T S A	- X X X	
KOPkit Number		2	WTSA		= K2WTS

WTSB WET END PARTS

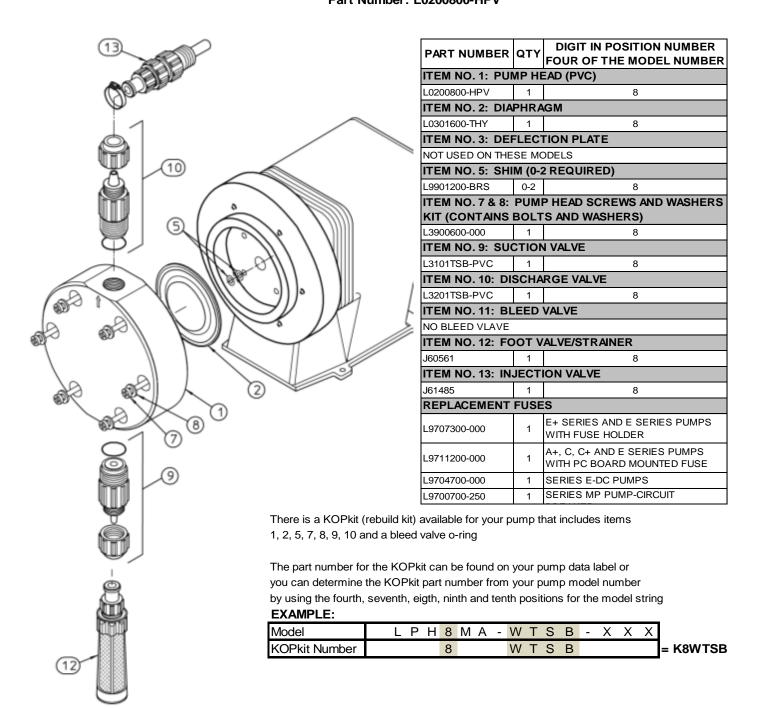
The following part numbers are the pump models with liquid end code WTSB in the model EXAMPLE: LPH8MA-WTSB-XXX

Use the fourth digit in the model number from your pump to identify the part numbers below

EXAMPLE MODEL:

Position	1	2	3	4	5	6	-	7	8	9	10	-	11	12	13
Model:	L	Р	Н	8	М	Α	-	W	Т	S	В	-	Χ	Χ	Χ

For example the pump head (ITEM #1) for this pump would be: Part Number: L0200800-HPV



WTSK WET END PARTS

The following part numbers are the pump models with liquid end code WTSK in the model EXAMPLE: LVH7SA-WTSK-XXX

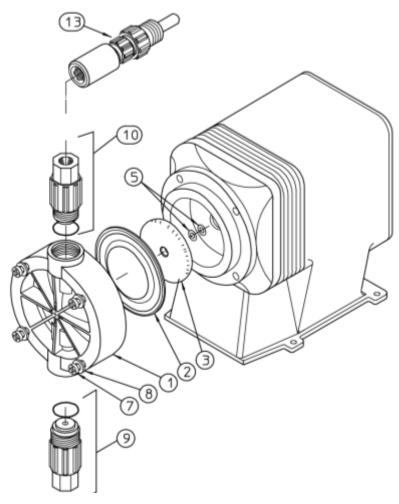
Use the fourth digit in the model number from your pump to identify the part numbers below

EXAMPLE MODEL:

Position	1 2 3	4	5 6	- 7	8	9	10	-	11	12	13
Model:	LVH	7	S A	- W	Τ	S	K	-	Χ	Χ	Χ

For example the pump head (ITEM #1) for this pump would be:

Part Number: L0200700-HPV



PART NUMBER	QTY	DIGIT IN POSITION NUMBER FOUR OF THE MODEL NUMBER
ITEM NO. 1: PUI	MP HE	EAD (FPP)
L0200700-FPP	1	7
L0200800-FPP	1	8
ITEM NO. 2: DIA	PHRA	GM
L0301400-THY	1	7
L0301600-THY	1	8
ITEM NO. 3: DEI	FLEC	TION PLATE
L2100700-FPP	1	7
NOT USED		8
ITEM NO. 5: SHI	M (0-2	REQUIRED)
L9901200-BRS	0-2	ANY DIGIT
	_	P HEAD SCREWS AND WASHERS 'S AND WASHERS)
L3900300-000	1	7
L3900600-000	1	8
ITEM NO. 9: SU	CTION	N VALVE
L3101TS7-FPP	1	ANY DIGIT
ITEM NO. 10: DI	SCHA	RGE VALVE
L3201TSK-FPP	1	ANY DIGIT
ITEM NO. 11: BL	EED	VALVE
NO BLEED VALVE		
ITEM NO. 12: FC	OT V	ALVE/STRAINER
NO FOOT VALVE		
ITEM NO. 13: IN	JECT	ION VALVE
J61485	1	ANY DIGIT
REPLACEMENT	FUSE	S
L9707300-000	1	E+ SERIES AND E SERIES PUMPS WITH FUSE HOLDER
L9711200-000	1	A+, C, C+ AND E SERIES PUMPS WITH PC BOARD MOUNTED FUSE
L9704700-000	1	SERIES E-DC PUMPS
L9700700-250	1	SERIES MP PUMP-CIRCUIT

There is a KOPkit (rebuild kit) available for your pump that includes items 1, 2, 5, 7, 8, 9, 10 and a bleed valve o-ring

The part number for the KOPkit can be found on your pump data label or you can determine the KOPkit part number from your pump model number by using the fourth, seventh, eigth, ninth and tenth positions for the model string

EXAMPLE:

Model	L	٧	Н	7	S	Α	-	W	Т	S	K	-	Χ	Χ	Χ	
KOPkit Number				7				W	Т	S	K					= K

K7WTSK

WTT3 WET END PARTS

The following part numbers are the pump models with liquid end code WTT3 in the model EXAMPLE: LPH7SA-WTT3-XXX

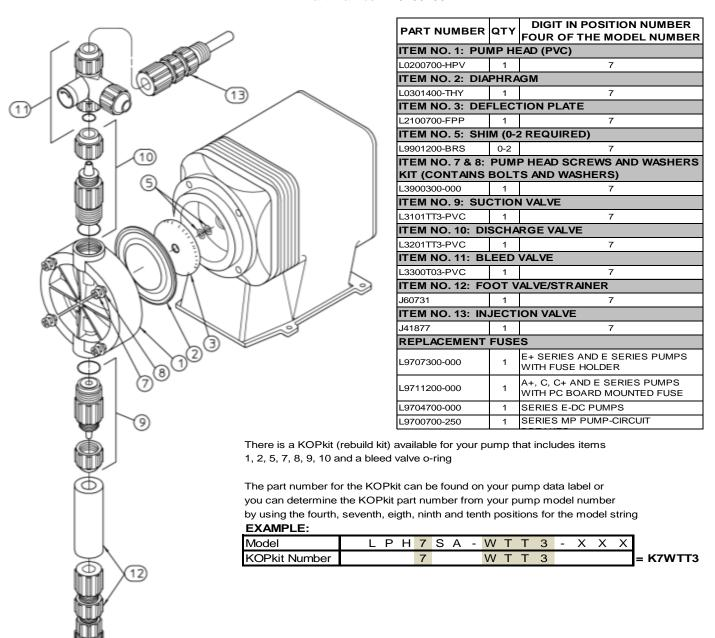
> Use the fourth digit in the model number from your pump to identify the part numbers below

EXAMPLE MODEL:

Position	1	2	3	4	5	6	-	7	8	9	10	-	11	12	13
Model:	L	Р	Н	7	ഗ	Α	-	W	Т	Т	3	-	Х	Х	Х

For example the pump head (ITEM #1) for this pump would be:

Part Number: L0200700-HPV



WTTB WET END PARTS

The following part numbers are the pump models with liquid end code WTTB in the model EXAMPLE: LMH8TA-WTTB-XXX

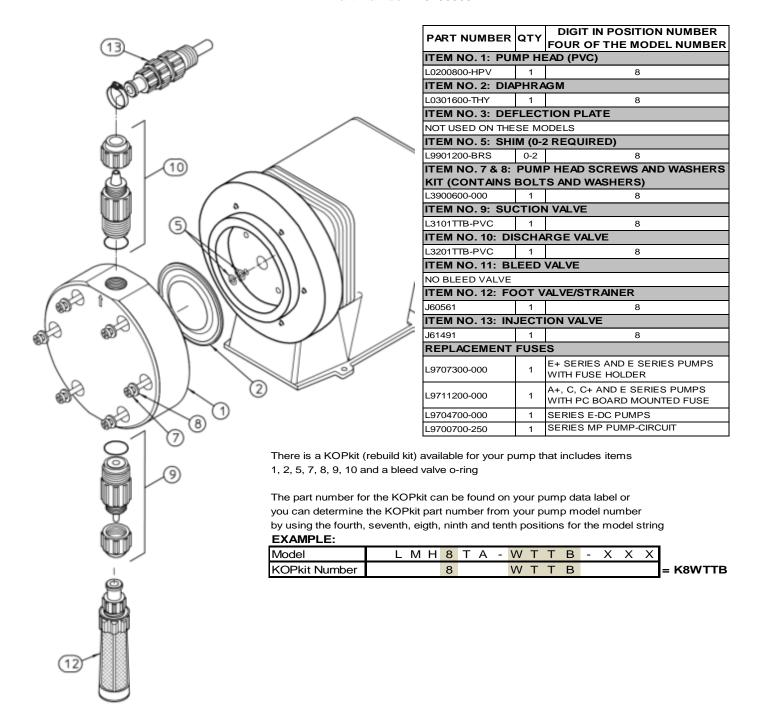
Use the fourth digit in the model number from your pump to identify the part numbers below

EXAMPLE MODEL:

Position	1	2	3	4	5	6	-	7	8	9	10	-	11	12	13
Model:	L	М	Н	8	Т	Α	-	W	Т	Т	В	-	Х	Х	Х

For example the pump head (ITEM #1) for this pump would be:

Part Number: L0200800-HPV

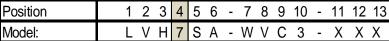


WVC3 WET END PARTS

The following part numbers are the pump models with liquid end code WVC3 in the model EXAMPLE: LPH7SA-WVC3-XXX

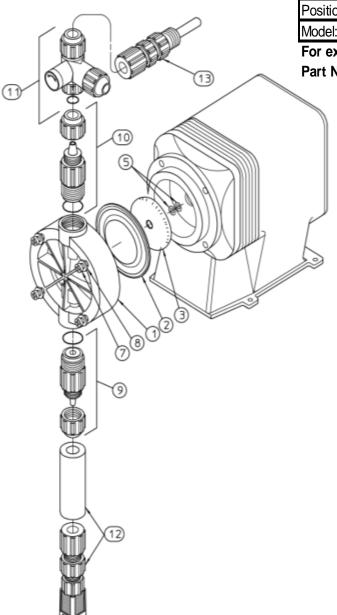
Use the fourth digit in the model number from your pump to identify the part numbers below

EXAMPLE MODEL:



For example the pump head (ITEM #1) for this pump would be: Part Number: L0200700-HPV

DIGIT IN POSITION NUMBER



There is a KOPkit (rebuild kit) available for your pump that includes
items 1, 2, 5, 7, 8, 9, 10 and a bleed valve o-ring

The part number for the KOPkit can be found on your pump data label or you can determine the KOPkit part number from your pump model number by using the fourth, seventh, eigth, ninth and tenth positions for the model string

Model	LPH7	SA-	WVC	3	- X	ХХ	
KOPkit Number	7		WVC	3			= K7WVC3

PART NUMBER	QTY	FOUR OF THE MODEL NUMBER						
ITEM NO. 1: PU	MP H							
L0200700-HPV	1	7						
ITEM NO. 2: DIAPHRAGM								
L0301400-THY	1	7						
ITEM NO. 3: DE	FLEC	TION PLATE						
L2100700-FPP	1	7						
ITEM NO. 5: SH	M (0-2	REQUIRED)						
L9901200-BRS	0-2	ANY DIGIT						
ITEM NO. 7 & 8:	PUM	P HEAD SCREWS AND WASHERS						
KIT (CONTAINS	BOLT	S AND WASHERS)						
L3900300-000	1	7						
ITEM NO. 9: SU	CTION	VALVE						
L3101VC3-PVC	1	ANY DIGIT						
ITEM NO. 10: DI	SCHA	RGE VALVE						
L3201VC3-PVC	1	ANY DIGIT						
ITEM NO. 11: BI	EED	VALVE						
L3201V03-PVC	1	ANY DIGIT						
ITEM NO. 12: FO	OT V	ALVE/STRAINER						
J60730	1	7						
ITEM NO. 13: IN	JECT	ON VALVE						
J41714	1	7						
REPLACEMENT	FUSE	S						
L9707300-000	1	E+ SERIES AND E SERIES PUMPS WITH FUSE HOLDER						
L9711200-000	1	A+, C, C+ AND E SERIES PUMPS WITH PC BOARD MOUNTED FUSE						
L9704700-000	1	SERIES E-DC PUMPS						
L9700700-250	1	SERIES MP PUMP-CIRCUIT						

